

CONDENSED MATTER PHYSICS

Giant oscillatory Gilbert damping in superconductor/ferromagnet/superconductor junctions

Yunyan Yao^{1,2†}, Ranran Cai^{1,2†}, Tao Yu³, Yang Ma^{1,2}, Wenyu Xing^{1,2}, Yuan Ji^{1,2}, Xin-Cheng Xie^{1,2,4,5}, See-Hun Yang^{6*}, Wei Han^{1,2*}

Interfaces between materials with differently ordered phases present unique opportunities for exotic physical properties, especially the interplay between ferromagnetism and superconductivity in the ferromagnet/superconductor heterostructures. The investigation of zero- and π -junctions has been of particular interest for both fundamental physical science and emerging technologies. Here, we report the experimental observation of giant oscillatory Gilbert damping in the superconducting niobium/nickel-iron/niobium junctions with respect to the nickel-iron thickness. This observation suggests an unconventional spin pumping and relaxation via zero-energy Andreev bound states that exist not only in the niobium/nickel-iron/niobium π -junctions but also in the niobium/nickel-iron/niobium zero-junctions. Our findings could be important for further exploring the exotic physical properties of ferromagnet/superconductor heterostructures and potential applications of ferromagnet π -junctions in quantum computing, such as half-quantum flux qubits.

INTRODUCTION

The interplay between ferromagnetism and superconductivity has induced many exotic and exciting physical properties in ferromagnet (FM)/superconductor (SC) heterostructures (1–3). Of particular interest is the unconventional π -phase ground-state SC/FM/SC junction that might be realized for certain FM thicknesses arising from the quantum intermixing of the wave functions between spin-singlet Cooper pairs in SC and spin-polarized electrons in FM (1, 3, 4). At the FM/SC interface, a Cooper pair moving into the FM will have a finite center-of-mass momentum, resulting in the oscillation of the real part of superconducting order parameter ($\text{Re}\{\Psi\}$) with respect to the FM thickness (Fig. 1A) (1, 5, 6). Depending on the FM thicknesses, the Cooper pair wave functions in the two SCs on either side of the FM can have a phase difference from zero or π , forming so-called zero-junctions with positive Josephson coupling (Fig. 1B) or π -junctions with the negative Josephson coupling (Fig. 1C). The FM π -junctions can be used for quantum computing applications (7, 8), as half-quantum flux qubits (9). Because of the scientific and technical importance, the research on the FM π -junctions has been active for the past two decades (6, 10–13). Previous experimental studies have demonstrated the switching between zero- and π -junctions in SC/FM/SC structures by varying the temperature and the FM thickness (11, 14–17). These reports mainly focus on the electrical properties of the FM zero- and π -junctions. Recently, dynamic spin injection into SCs has attracted considerable interest both the experimentally (18–21) and theoretically (22–26). However, the spin-dependent properties in FM zero- and π -junctions have not been explored yet. The investigation of the

spin-dependent properties requires the spin current probes, such as the dynamical spin pumping (27). Furthermore, for the application of the FM π -junctions in quantum computing technologies (9), the magnetization/spin dynamic properties are extremely important to be studied.

Here, we report the experimental observation of giant oscillatory Gilbert damping in the superconducting Nb/NiFe/Nb junctions with respect to the NiFe thickness, which can be qualitatively explained by the different spin pumping efficiency via the Andreev bound states (ABS) of Nb/NiFe/Nb zero- and π -junctions. Using a minimal model based on the ABS, we show that an unconventional spin pumping into the zero-energy ABS penetrated into SCs could occur only for the π -junctions, which can lead to the oscillatory Gilbert damping as a function of the NiFe thickness.

RESULTS

Figure 1 (D and E) shows the schematics of the spin pumping, magnetization dynamics, and enhanced Gilbert damping in the SC/FM/SC zero- and π -junctions. Spin pumping refers to the spin-polarized current injection to nonmagnetic materials from a FM with precessing magnetization around its ferromagnetic resonance (FMR) conditions (28, 29). In FM and its heterostructures, the Gilbert damping (α) characterizes the magnetization dynamics, as described by the Landau-Lifshitz-Gilbert formula with an additional Slonczewski-torque term (30–32)

$$\frac{d\mathbf{m}}{dt} = -\gamma\mathbf{m} \times \mathbf{H}_{\text{eff}} + \alpha\mathbf{m} \times \frac{d\mathbf{m}}{dt} + \frac{\gamma}{M_s V} \left(\frac{\hbar}{4\pi} g_{\text{eff}}^{\uparrow\downarrow} \mathbf{m} \times \frac{d\mathbf{m}}{dt} \right) \quad (1)$$

where $\mathbf{m} = \mathbf{M}/|\mathbf{M}|$ is the magnetization unit vector, γ is the gyromagnetic ratio, \mathbf{H}_{eff} is the total effective magnetic field, $M_s = |\mathbf{M}|$ is the saturation magnetization, and $g_{\text{eff}}^{\uparrow\downarrow}$ is the interface effective spin-mixing conductance. The pumped spin current from FM into SCs can be expressed by $\mathbf{J}_s = \frac{\hbar}{4\pi} g_{\text{eff}}^{\uparrow\downarrow} \mathbf{m} \times \frac{d\mathbf{m}}{dt}$ (29). The spin pumping into the SCs give rise to an enhanced Gilbert damping constant that is proportional to the spin pumping current ($\alpha_{\text{sp}} \sim \mathbf{J}_s$) (29). Figure 1E illustrates

¹International Center for Quantum Materials, School of Physics, Peking University, Beijing 100871, China. ²Collaborative Innovation Center of Quantum Matter, Beijing 100871, China. ³Max Planck Institute for the Structure and Dynamics of Matter, 22761 Hamburg, Germany. ⁴CAS Center for Excellence in Topological Quantum Computation, University of Chinese Academy of Sciences, Beijing 100190, China. ⁵Beijing Academy of Quantum Information Sciences, Beijing 100193, China. ⁶IBM Research–Almaden, San Jose CA 95120, USA.

*Corresponding author. Email: weihan@pku.edu.cn (W.H.); seeyang@us.ibm.com (S.-H.Y.)

†These authors contributed equally to the work.

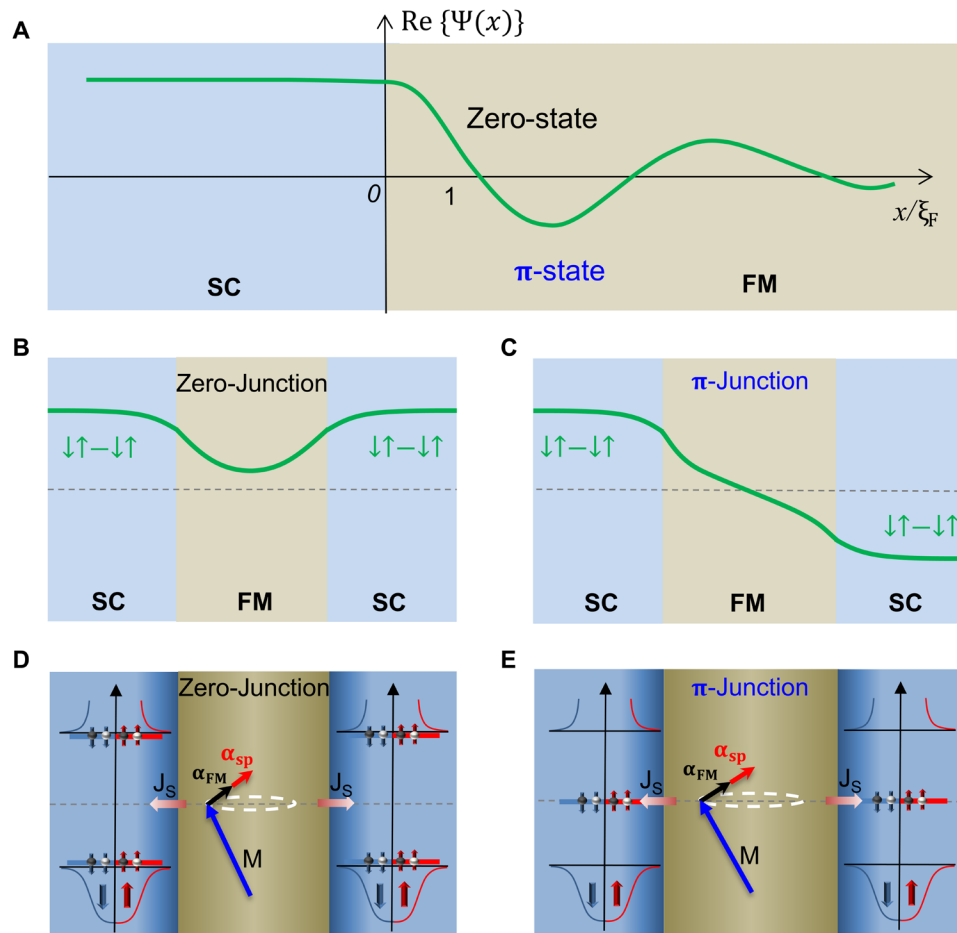


Fig. 1. Illustration of magnetization dynamics and spin pumping in the SC/FM/SC heterostructures. (A) Oscillatory real part of the superconducting order parameter ($\text{Re}\{\Psi\}$, green curve) penetrated into FM leads to the zero-state and π -state. (B) Symmetric order parameter in the zero-junctions. (C) Antisymmetric order parameter in the π -junctions. (D and E) Spin pumping via the ABS in SCs in the zero- and π -junctions. M and α_{FM} are the magnetization and Gilbert damping of the FM layer itself, and α_{sp} is the enhanced Gilbert damping, which arises from the spin dissipation in SC layers during the spin pumping process.

the pumped spin current mediated by the zero-energy ABS inside the superconducting gap in π -junctions, which will be discussed later in details. While for a zero-junction, the pumped spin current is mediated by the ABS near the superconducting gap (Fig. 1D). The ABS can be formed within the FM layer and then extended into the interface of SCs with the superconducting coherent length scale (33, 34).

The SC/FM/SC junctions consist of a NiFe ($\text{Ni}_{80}\text{Fe}_{20}$) layer (thickness, ~ 5 to 20 nm) sandwiched by two Nb layers (thickness, 100 nm) grown by magnetron sputtering (see Materials and Methods and fig. S1). To maximize the integrity of samples for a systematic study, we grow more than tens of samples in each run via rotation mask technique in a sputtering system, which is the same as in the previous study of the oscillatory exchange coupling in magnetic multilayer structures (35). The Gilbert damping and spin pumping are measured by the FMR technique (see Materials and Methods for details).

Above the T_C of Nb, spin pumping in the Nb/NiFe/Nb junctions leads to the spin accumulation in Nb near the interface, which can be described by the spin-dependent chemical potentials, as illustrated in Fig. 2A. The Gilbert damping of NiFe in the Nb/NiFe/Nb

junctions is determined from the microwave frequency-dependent FMR spectra (fig. S2). A typical FMR curve with the Lorentzian fitting is shown in Fig. 2B, from which the half linewidth (ΔH) can be obtained. The Gilbert damping can be extracted from the best linear-fitting curve of ΔH versus f (Fig. 2C). Figure 2D shows the NiFe thickness dependence of the Gilbert damping in the Nb/NiFe/Nb junctions measured at $T = 10, 15$, and 20 K, respectively. An oscillating feature of the Gilbert damping is observed as a function of d_{NiFe} in the region of $d_{\text{NiFe}} < \sim 15$ nm. This oscillating behavior can be attributed to the quantum-interference effect of angular momentum transfer between the local precessing magnetic moment and conduction electrons in thin NiFe that was theoretically predicted by Mills (36) but has not been experimentally reported yet. Above T_C , the continuous energy bands of Nb, similar to the normal metal in the Mills theory, overlap with both spin-up and spin-down bands of NiFe at the interface, thus allowing the conducting electrons in NiFe to flip between the spin-down and spin-up states. As illustrated in the inset of Fig. 2D, one spin-down electron scatters with the local magnetic moment and then flips to the spin-up polarization, giving rise to the angular momentum transfer between the spin-polarized electrons and the magnetic moment. Besides the

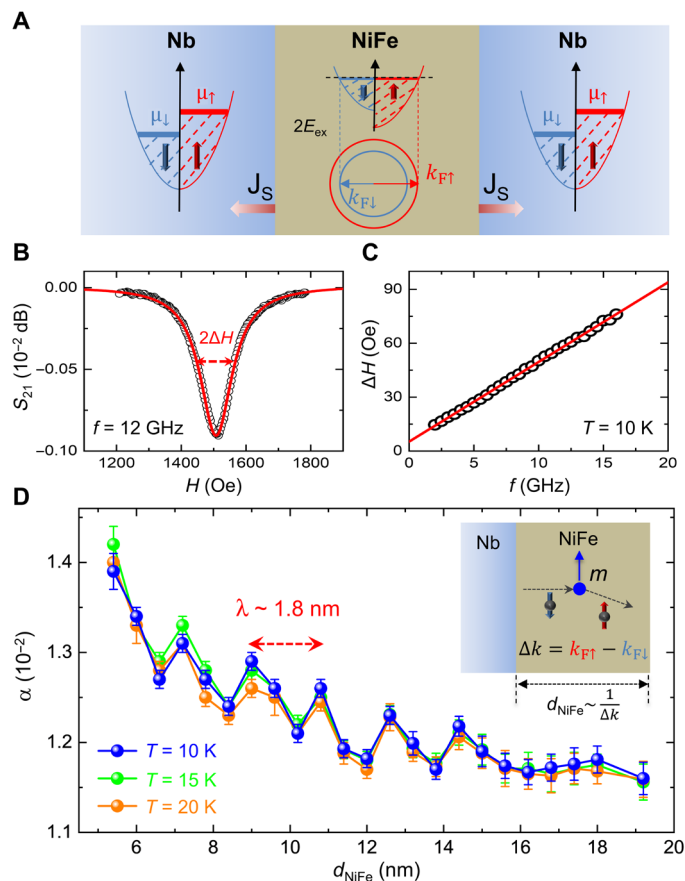


Fig. 2. Oscillatory Gilbert damping of the Nb/NiFe/Nb heterostructures above T_C . (A) Illustration of spin pumping into the normal states of Nb layers and the electronic band structure of NiFe with different spin-up and spin-down Fermi vectors ($k_{F\uparrow}$ and $k_{F\downarrow}$) due to the exchange splitting ($2E_{\text{ex}}$). The spin pumping gives rise to the spin accumulation in the Nb layers indicated by the spin-split chemical potential (μ_{\uparrow} and μ_{\downarrow}). (B) Typical FMR curve measured with $f = 12$ GHz (black circles) and the Lorentzian fitting curve (red line) measured on Nb/Py (12 nm)/Nb. ΔH is the half linewidth at the half maximum of FMR signal. (C) Determination of the Gilbert damping from ΔH versus f . The red line represents the best linear-fitting curve. (D) Oscillatory Gilbert damping as a function of NiFe thickness (d_{NiFe}) measured at $T = 10$, 15, and 20 K, respectively. The experimental oscillating period (λ) is marked by the red dashed arrow. Inset: Illustration of the quantum-interference effect of the angular momentum transfer between the local magnetic moment and the spin-polarized electrons. When the NiFe thickness decreases to scale of $\frac{1}{\Delta k}$, the quantum-interference effect starts to be important in the angular momentum transfer and spin pumping into the Nb layers.

change of angular momentum, the momentum of the electron also changes (Δk) due to different Fermi vectors for spin-up ($k_{F\uparrow}$) and spin-down ($k_{F\downarrow}$) electrons with exchange splitting (Fig. 2A). When the NiFe layer is thin enough to become comparable with $\frac{1}{\Delta k}$, quantum-interference effect of the spin-polarized electrons shows up, which gives rise to the oscillating spin-transfer torque to the NiFe. When the NiFe thickness is $2n\pi/[k_{F\uparrow} - k_{F\downarrow}]$ (n is an integer), the matching of the quantum levels between the spin-up and spin-down electrons in NiFe induces smaller Gilbert damping. On the other hand, when the NiFe thickness is $(2n + 1)\pi/[k_{F\uparrow} - k_{F\downarrow}]$, a larger Gilbert damping is induced. Consequently, the Gilbert damping in the Nb/NiFe/Nb

structures oscillates with a period of $2\pi/[k_{F\uparrow} - k_{F\downarrow}]$ (see section S1). Experimentally, an oscillating period (λ) of ~ 1.8 nm is identified (see the red dashed arrow in Fig. 2D). At $T = 50$ K, the oscillating feature disappears since the quantum-interference effect is smeared by thermal excitations (fig. S3).

Next, we investigate the spin pumping and spin transfer torque of the Nb/NiFe/Nb junctions in the superconducting states below T_C with a superconducting gap (Fig. 3A). T_C in the Nb/NiFe/Nb junctions is obtained from typical four-probe resistance measurement as a function of the temperature. A typical temperature-dependent resistance curve measured on the Nb/NiFe (12 nm)/Nb junction is shown in Fig. 3B, indicating the T_C of ~ 8.6 K. As d_{NiFe} changes, T_C of the Nb/NiFe/Nb junctions exhibits little variation between ~ 8.4 and ~ 8.9 K (fig. S4). Similar to the normal states of Nb, the Gilbert damping below T_C is also obtained from the best linear-fitting result of the half linewidth versus frequency (fig. S5). During the FMR measurement, T_C varies a little (< 1 K) (fig. S6). As the temperature decreases, α decreases abruptly from ~ 0.012 to ~ 0.0036 across T_C (fig. 3C), which indicates the decrease in spin current injected into Nb due to the formation of superconducting gap below T_C . This observation is consistent with previous reports on spin pumping into SCs where the spin current is mediated by Bogoliubov quasiparticles (18, 19, 37). As the temperature decreases far below T_C , the quasiparticle population markedly decreases, leading to reduced spin pumping and Gilbert damping.

The oscillating amplitude of the Gilbert damping of the Nb/NiFe/Nb junctions as a function of the NiFe thickness is markedly enhanced as the temperature decreases into the superconducting states of Nb (Fig. 3D). At $T = 4$ K, the oscillating magnitude of the Gilbert damping constant is ~ 0.005 for the first three oscillations, which is comparable to the background value of ~ 0.006 . The obtained Gilbert damping values are not affected by thermal cycles, and the large oscillating feature has been confirmed on a different set of samples. Such a giant oscillation of the Gilbert damping cannot be explained by spin pumping of Bogoliubov quasiparticle-mediated spin current in SCs. Since as the temperature decreases, the population of the Bogoliubov quasiparticles monotonically and rapidly decreases with an increase in the SC gap, which would lead to lower Gilbert damping and also smaller oscillation compared to the normal states. Note that the oscillating period of the Gilbert damping at $T = 4$ K is the same as that at $T = 10$ K that is supposed to be $2\pi/[k_{F\uparrow} - k_{F\downarrow}]$ due to the quantum interference effect. This oscillating period of $2\pi/[k_{F\uparrow} - k_{F\downarrow}]$ is the also same as that of the zero- and π -phase ground-state transitions in FM Josephson devices, which is equal to the coherence length in NiFe film of $2\pi/[k_{F\uparrow} - k_{F\downarrow}]$ in the ballistic regime (1, 11, 17), and $\sqrt{\hbar D_{\text{diff}}/E_{\text{ex}}}$ in the diffusive regime (D_{diff} is the diffusion coefficient, and E_{ex} is the exchange energy). The observed oscillating period of ~ 1.8 nm in our study is similar to the zero- π oscillating period measured in the NiFe Josephson junctions in the diffusive regime reported previously (11, 17).

The Gilbert damping difference ($\Delta\alpha$) between the zero- and π -junctions is extracted as a function of NiFe thickness, as shown in Fig. 4A. We assume the larger Gilbert damping for the π -junctions and smaller values for the zero-junctions, which will be discussed later in details. The thickness-dependent Gilbert damping of the zero- and π -junctions are expected to both behave as $\alpha \sim 1/d_{\text{NiFe}}$ (29). Hence, we can treat them separately, as illustrated by the guide lines in the inset of Fig. 4A, and $\Delta\alpha$ is obtained by subtracting the fitted $1/d$ curve for the expected zero-junctions (black dashed line).

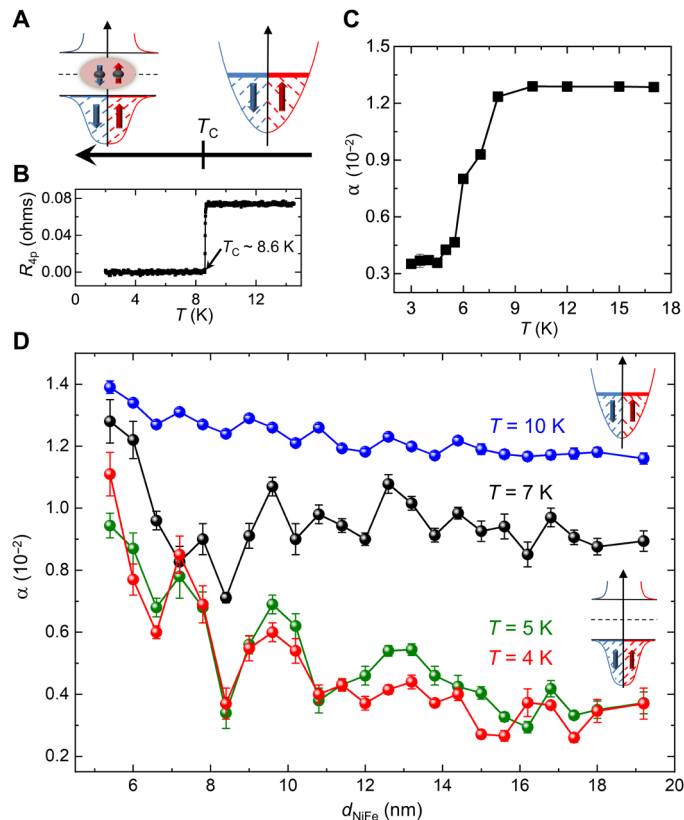


Fig. 3. Giant oscillatory Gilbert damping in Nb/NiFe/Nb heterostructures below T_C . (A) Illustration of electronic band structures of Nb in the normal and superconducting states. (B) Determination of T_C via zero resistance temperature measured on the typical Nb/NiFe (12 nm)/Nb heterostructures. (C) Temperature dependence of Gilbert damping of the typical Nb/NiFe (12 nm)/Nb heterostructures. (D) Oscillatory Gilbert damping as a function of the NiFe thickness in the Nb/NiFe/Nb heterostructures measured at $T = 10, 7, 5$, and 4 K, respectively. The oscillating feature below T_C ($T = 4$ and 5 K) is markedly enhanced compared to that above T_C ($T = 10$ K).

There is a pronounced oscillating feature of $\Delta\alpha$ for the Nb/NiFe/Nb junctions with NiFe thickness from ~ 5 to ~ 11 nm. When the NiFe thickness is above ~ 11 nm, the oscillating feature of the Gilbert damping is largely suppressed compared to thinner NiFe junctions. This feature might be associated with the strong Josephson coupling for thin NiFe junctions and the exponential decaying of the Josephson coupling as the NiFe thickness increases (11, 17). To confirm this, we fabricate the Josephson junctions using the shadow mask technique and observe a Josephson coupling from the Nb/NiFe (5 and 10 nm)/Nb junctions (see the Supplementary Materials and fig. S7).

DISCUSSION

Let us discuss the physical mechanism that induces the giant oscillating Gilbert damping in the following. Apart from the spin pumping via ABS discussed above (Fig. 1, D and E), the spin current in SCs can also be mediated by Bogoliubov quasiparticles (fig. S8A) (18, 19, 22, 23, 38) and spin-triplet pairs (fig. S8B) (3). Regarding Bogoliubov quasiparticles, they populate around the edge of

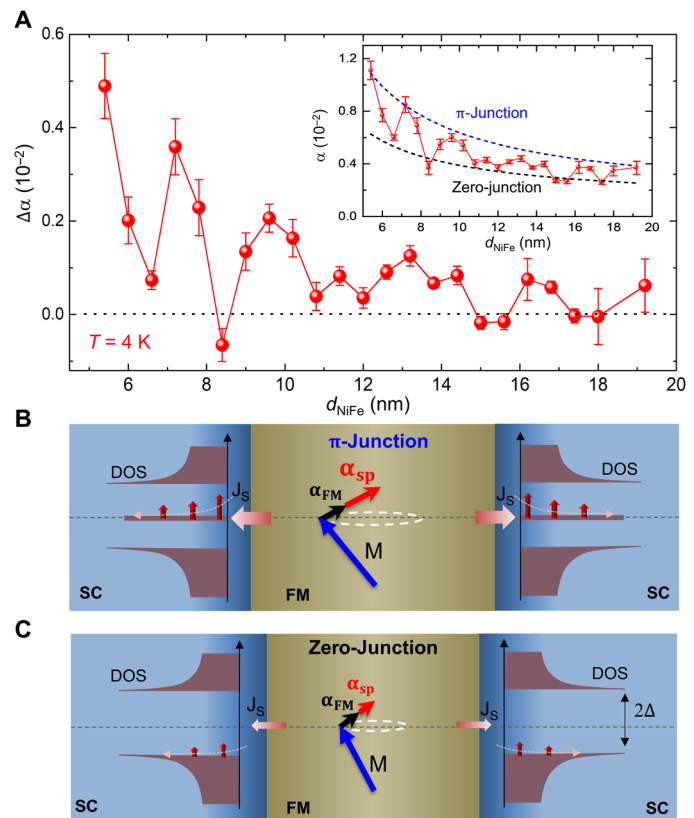


Fig. 4. Physical mechanism of the giant oscillatory Gilbert damping in Nb/NiFe/Nb junctions. (A) NiFe thickness dependence of the Gilbert damping difference ($\Delta\alpha$) between the Nb/NiFe/Nb π - and zero-junctions at $T = 4$ K. Inset: Gilbert damping of zero- and π -junctions. The solid balls represent the experimental data, and the blue and black dash lines are the guide lines for π - and zero-junctions, respectively. For both guide lines, the damping is expected to behave as $\alpha \sim 1/d_{\text{NiFe}}$. (B and C) Illustration of the spin pumping via the ABS and the enhanced Gilbert damping for Nb/NiFe/Nb π - and zero-junctions, respectively. The red thick arrows indicate the pumping and relaxation of the spin current in SCs.

superconducting gap at elevated temperatures close to T_C (39). As shown both theoretical and experimental studies, the enhanced Gilbert damping in the SC/FM/SC heterostructures happens around T_C (18, 19, 22, 23, 38). As the temperature decreases down to $0.5 T_C$, the Bogoliubov quasiparticles are mostly frozen out, for which the spin pumping is forbidden that will no longer contribute to the enhanced Gilbert damping. Hence, the Bogoliubov quasiparticles are very unlikely to account for our experimental results. Regarding the spin-triplet pairs, it has been shown in previous studies that the spin-triplet current under FMR conditions and spin triplet correlations would be different for zero- and π -junctions (4, 38, 40, 41), which might result in different Gilbert damping theoretically. However, in our study, there are not spin sinks adjacent to the Nb layers, thus not allowing the spin-triplet Cooper pairs to be relaxed in the Nb. This is different from previous report on the Pt/SC/FM/SC/Pt heterostructures (20), where the Pt is used as the spin sink. Experimentally, as the temperature below T_C , the Gilbert damping exhibits a monotonic decrease for the Nb/NiFe/Nb heterostructures (Fig. 3C), which is different from the enhanced Gilbert damping due to spin-triplet pairs (20). Furthermore, no Josephson current in

the Nb/NiFe/Nb heterostructures is observed in Nb/NiFe (30 nm)/Nb junction (fig. S7), which indicates the absence of long-range spin-triplet Josephson coupling. Both these experimental results indicate that the contribution from the spin-triplet pairs is not substantial to the enhanced Gilbert damping in the superconducting Nb/NiFe/Nb junctions.

To our best understanding, the most reasonable mechanism is the spin pumping via the ABS, which can qualitatively describe our experimental observation. Previous studies have demonstrated that the energy of ABS inside the superconducting gap depends on the superconducting phase (42, 43). For the FMR measurement under open-circuited conditions, the inversion symmetry of the current-phase (φ) relationships is preserved (43–45). For π -junctions, there is a π -phase shift in the current-phase relationship curves compared to zero-junctions, i.e., the properties of $\varphi = 0$ of a π -junction are the same as those of $\varphi = \pi$ of a zero-junction. Since this π -phase shift is already taken into account by the FM exchange field, the ABS energy of the π -junctions can be obtained at $\varphi = 0$ in the ground states, which is similar to that of $\varphi = \pi$ of zero-junctions.

For π -junctions, ABS is located around the zero energy inside of the superconducting gap (Fig. 1D). The ABS could penetrate into the superconducting Nb films with scale of superconducting coherent length (~ 30 nm), which is evanescent to dissipate the spin angular momentum (25, 26, 44). As shown in Fig. 4B, the transfer efficiency of spin angular momentum via the zero-energy ABS can lead to an enhanced Gilbert damping. While, for zero-junctions, the distribution of the ABS is near the edge of the superconducting gap (Fig. 1C), the spin pumping efficiency is suppressed because of the reduced population of the ABS at low temperatures (Fig. 4C). Furthermore, the oscillatory energy levels of the ABS between the zero- and π -junctions is also consistent with the density of states (DOS) oscillating in SCs between the zero- and π -junctions (1, 6, 38, 44, 46). In consequence, as the NiFe thickness increases, the oscillatory spin pumping efficiency via ABS at the FM/SC interface (or DOS in SCs) gives rise to the oscillatory Gilbert damping. We have proposed a simplified model for the case of ideal transparency of electrons (see section S2 and fig. S9). For the less transparency cases, i.e., in diffusive regime, (42, 43), the energy levels of the ABS in π -junctions locates away from zero energy, but they are still much smaller than those of the ABS in zero-junctions. Actually, the similar oscillating behaviors of ABS (or DOS) can be preserved in the diffusive regime (6, 46). Hence, an oscillating spin pumping efficiency would also be expected in the diffusive regime, which could lead to the oscillating Gilbert damping observed in our experiment. To fully understand the experimental observation of the oscillatory Gilbert damping and the detailed spin relaxation process in the diffusive regime, further theoretical studies are needed.

Furthermore, the control samples of bilayer Nb/NiFe heterostructures do not exhibit the large oscillatory feature for the Gilbert damping as the NiFe thickness varies at $T = 4$ K (fig. S10), which further presents the important role of phase difference across NiFe in the large the oscillatory Gilbert damping observed in the trilayer Nb/NiFe/Nb heterostructures.

In conclusion, giant oscillatory Gilbert damping is observed in the superconducting Nb/NiFe/Nb junctions with respect to the NiFe thickness. To our best knowledge, neither the Bogoliubov quasiparticles nor the spin-triplet pairs are relevant to this observation. The most possible explanation for these giant oscillatory Gilbert damping could be related to the different ABS energy levels

and the DOS at the NiFe/SC interface in zero- and π -junctions. To fully understand these results, further theoretical studies are needed. Looking forward, our experimental results might pave the way for controlling the magnetization dynamics by the superconducting phase in an FM Josephson junction in the SQUID setup and could be important potential applications of FM π -junctions in quantum computing, such as half-quantum flux qubits.

MATERIALS AND METHODS

Materials growth

The SC/FM/SC heterostructures consisting of Nb (100 nm) and $\text{Ni}_{80}\text{Fe}_{20}$ (NiFe; ~ 5 to 20 nm) were grown on thermally oxidized Si substrates in a d.c. magnetron sputtering system with a base pressure of $\sim 1 \times 10^{-8}$ torr. To systematically vary the NiFe thickness that is crucial for the quantum-size effect, we adopted the rotating multiplatter technique that allows us to grow dozens of Nb/NiFe/Nb samples in each run (35). The thickness of the Nb layer is fixed to be ~ 100 nm that is much larger than the spin diffusion length of Nb (20, 47). After the growth, a thin Al_2O_3 layer (~ 10 nm) was deposited in situ as a capping layer to avoid sample degradation against air/water exposure. The crystalline properties of Nb/NiFe/Nb heterostructures were characterized by x-ray diffraction (fig. S1A) and high-resolution cross-sectional transmission electron microscopy (fig. S1B) using a 200-kV JEOL 2010F field-emission microscope. The NiFe thickness is determined by the growth rate that is calibrated by transmission electron microscopy measurement, where the uncertainty of the NiFe thickness is obtained to be smaller than ~ 0.8 nm (fig. S1B). The resistivity of the NiFe layers (thickness, 5 to 20 nm) is ranging from 60 to 35 microhm-cm, which corresponds to the mean free path between 2.3 and 3.9 nm.

FMR measurement

The spin pumping of Nb/NiFe/Nb heterostructures was characterized via FMR using the coplanar wave guide technique connected with a vector network analyzer (Agilent E5071C) in the variable temperature insert of a Physical Properties Measurement System (PPMS; Quantum Design) (19). The FMR spectra were characterized by measuring the amplitudes of forward complex transmission coefficients (S_{21}) as the in-plane magnetic field decreases from 4000 to 0 Oe under the microwave power of 1 mW. The typical FMR results measured on the Nb/NiFe (12 nm)/Nb heterostructures are shown in the fig. S2A ($T = 10$ K) and fig. S5A ($T = 4$ K). Weaker FMR signals are observed in the superconducting states compared to the normal states.

The half linewidth (ΔH) can be obtained by the Lorentz fitting of the magnetic field-dependent FMR signal following the relationship (figs. S2B and S4B)

$$S_{21} \propto S_0 \frac{(\Delta H)^2}{(\Delta H)^2 + (H - H_{\text{res}})^2} \quad (2)$$

where S_0 is the coefficient for the transmitted microwave power, H is the external in-plane magnetic field, and H_{res} is the resonance magnetic field. The Gilbert damping constant (α) can be obtained from the slope of the best linear-fitting results of the ΔH versus the microwave frequency (f) (48–51)

$$\Delta H = \Delta H_0 + \left(\frac{2\pi\alpha}{\gamma} \right) f \quad (3)$$

where ΔH_0 is the zero-frequency line broadening that is related to the inhomogeneous properties and γ is the gyromagnetic ratio. From the best linearly fits of the ΔH versus f results measured on the typical Nb/Py (12 nm)/Nb sample (red lines in figs. S2C and S5C), α is determined to be 0.012 and 0.0054 at $T = 10$ and 4 K, respectively. A larger zero-frequency line broadening ΔH_0 is observed for the superconducting state compared to the normal state of Nb/Py/Nb heterostructures, which could be attributed to Meissner screening effect and the formation of trapped magnetic fluxes in Nb (51). The thickness-dependent ΔH_0 is shown in fig. S11C, and no obviously oscillatory behaviors are observed.

The effective magnetization and the gyromagnetic ratio can be fitted via the in-plane Kittel formula (51)

$$f_{\text{res}} = \frac{\gamma}{2\pi} \sqrt{(H_{\text{res}} + h)(H_{\text{res}} + h + 4\pi M_{\text{eff}})} \quad (4)$$

where f_{res} and H_{res} are the resonant microwave frequency and magnetic field, respectively, $4\pi M_{\text{eff}}$ is the effective saturated magnetization, and h is the shifted magnetic field that could be induced by superconducting proximity effect, etc. The thickness-dependent gyromagnetic ratio and effective magnetization can be found in fig. S11 (A and B). Both parameters do not exhibit any oscillatory features as the Gilbert damping does (Fig. 4A), which demonstrates that the oscillatory Gilbert damping is not caused by any unintentional experimental error.

Superconducting transition temperature measurement

The superconducting transition temperature (T_C) of the Nb/NiFe/Nb heterostructures was determined via the zero resistance temperature measured by four-probe method in a PPMS using standard a.c. lock-in technique at a low frequency of 7 Hz. The T_C of Nb (100 nm)/NiFe/Nb (100 nm) heterostructures exhibits little variation as a function of the NiFe thickness (fig. S4). It is noticed that the FMR measurement can affect the T_C a little (<1 K), as shown in fig. S6.

SUPPLEMENTARY MATERIALS

Supplementary material for this article is available at <https://science.org/doi/10.1126/sciadv.abh3686>

REFERENCES AND NOTES

1. A. I. Buzdin, Proximity effects in superconductor-ferromagnet heterostructures. *Rev. Mod. Phys.* **77**, 935–976 (2005).
2. F. S. Bergeret, A. F. Volkov, K. B. Efetov, Odd triplet superconductivity and related phenomena in superconductor-ferromagnet structures. *Rev. Mod. Phys.* **77**, 1321–1373 (2005).
3. J. Linder, J. W. A. Robinson, Superconducting spintronics. *Nat. Phys.* **11**, 307–315 (2015).
4. M. Eschrig, J. Kopu, J. C. Cuevas, G. Schön, Theory of half-metal/superconductor heterostructures. *Phys. Rev. Lett.* **90**, 137003 (2003).
5. A. I. Buzdin, L. N. Bulaevskii, S. V. Panyukov, Critical-current oscillations as a function of the exchange field and thickness of the ferromagnetic metal (F) in an SFS Josephson junction. *JETP Lett.* **35**, 178–180 (1982).
6. T. Kontos, M. Aprili, J. Lesueur, X. Grison, Inhomogeneous superconductivity induced in a ferromagnet by proximity effect. *Phys. Rev. Lett.* **86**, 304–307 (2001).
7. L. B. Ioffe, V. B. Geshkenbein, M. V. Feigel'man, A. L. Fauchère, G. Blatter, Environmentally decoupled sds-wave Josephson junctions for quantum computing. *Nature* **398**, 679–681 (1999).
8. J. E. Mooij, T. P. Orlando, L. Levitov, L. Tian, C. H. van der Wal, S. Lloyd, Josephson persistent-current qubit. *Science* **285**, 1036–1039 (1999).
9. T. Yamashita, K. Tanikawa, S. Takahashi, S. Maekawa, Superconducting π qubit with a ferromagnetic Josephson junction. *Phys. Rev. Lett.* **95**, 097001 (2005).
10. T. Kontos, M. Aprili, J. Lesueur, F. Genêt, B. Stephanidis, R. Boursier, Josephson junction through a thin ferromagnetic layer: Negative coupling. *Phys. Rev. Lett.* **89**, 137007 (2002).
11. J. W. A. Robinson, S. Piano, G. Burnell, C. Bell, M. G. Blamire, Critical current oscillations in strong ferromagnetic π junctions. *Phys. Rev. Lett.* **97**, 177003 (2006).
12. M. Weides, M. Kemmler, H. Kohlstedt, R. Waser, D. Koelle, R. Kleiner, E. Goldobin, $0-\pi$ Josephson tunnel junctions with ferromagnetic barrier. *Phys. Rev. Lett.* **97**, 247001 (2006).
13. C. Bell, R. Loloee, G. Burnell, M. G. Blamire, Characteristics of strong ferromagnetic Josephson junctions with epitaxial barriers. *Phys. Rev. B* **71**, 180501 (2005).
14. V. V. Ryazanov, V. A. Oboznov, A. Y. Rusanov, A. V. Veretennikov, A. A. Golubov, J. Aarts, Coupling of two superconductors through a ferromagnet: Evidence for a π junction. *Phys. Rev. Lett.* **86**, 2427–2430 (2001).
15. Y. Blum, A. Tsukernik, M. Karpovskii, A. Palevski, Oscillations of the superconducting critical current in Nb-Cu-Ni-Cu-Nb junctions. *Phys. Rev. Lett.* **89**, 187004 (2002).
16. V. Shelukhin, A. Tsukernik, M. Karpovskii, Y. Blum, K. B. Efetov, A. F. Volkov, T. Champel, M. Eschrig, T. Löfwander, G. Schön, A. Palevski, Observation of periodic π -phase shifts in ferromagnet-superconductor multilayers. *Phys. Rev. B* **73**, 174506 (2006).
17. J. W. A. Robinson, S. Piano, G. Burnell, C. Bell, M. G. Blamire, Zero to π transition in superconductor-ferromagnet-superconductor junctions. *Phys. Rev. B* **76**, 094522 (2007).
18. C. Bell, S. Milikisvants, M. Huber, J. Aarts, Spin dynamics in a superconductor-ferromagnet proximity system. *Phys. Rev. Lett.* **100**, 047002 (2008).
19. Y. Yao, Q. Song, Y. Takamura, J. P. Cascales, W. Yuan, Y. Ma, Y. Yun, X. C. Xie, J. S. Moodera, W. Han, Probe of spin dynamics in superconducting NbN thin films via spin pumping. *Phys. Rev. B* **97**, 224414 (2018).
20. K.-R. Jeon, C. Ciccarelli, A. J. Ferguson, H. Kurebayashi, L. F. Cohen, X. Montiel, M. Eschrig, J. W. A. Robinson, M. G. Blamire, Enhanced spin pumping into superconductors provides evidence for superconducting pure spin currents. *Nat. Mater.* **17**, 499–503 (2018).
21. M. Müller, L. Liensberger, L. Flacke, H. Huebl, A. Kamra, W. Belzig, R. Gross, M. Weiler, M. Althammer, Temperature-dependent spin transport and current-induced torques in superconductor-ferromagnet heterostructures. *Phys. Rev. Lett.* **126**, 087201 (2021).
22. J. P. Morten, A. Brataas, G. E. W. Bauer, W. Belzig, Y. Tserkovnyak, Proximity-effect-assisted decay of spin currents in superconductors. *Europhys. Lett.* **84**, 57008 (2008).
23. M. Inoue, M. Ichioka, H. Adachi, Spin pumping into superconductors: A new probe of spin dynamics in a superconducting thin film. *Phys. Rev. B* **96**, 024414 (2017).
24. T. Kato, Y. Ohnuma, M. Matsuo, J. Rech, T. Jonckheere, T. Martin, Microscopic theory of spin transport at the interface between a superconductor and a ferromagnetic insulator. *Phys. Rev. B* **99**, 144411 (2019).
25. M. A. Silaev, Large enhancement of spin pumping due to the surface bound states in normal metal-superconductor structures. *Phys. Rev. B* **102**, 180502 (2020).
26. M. T. Ahari, Y. Tserkovnyak, Superconductivity-enhanced spin pumping: Role of Andreev resonances. *Phys. Rev. B* **103**, L100406 (2021).
27. W. Han, S. Maekawa, X.-C. Xie, Spin current as a probe of quantum materials. *Nat. Mater.* **19**, 139–152 (2020).
28. R. H. Silsbee, A. Janossy, P. Monod, Coupling between ferromagnetic and conduction-spin-resonance modes at a ferromagnetic/normal-metal interface. *Phys. Rev. B* **19**, 4382–4399 (1979).
29. Y. Tserkovnyak, A. Brataas, G. E. W. Bauer, B. I. Halperin, Nonlocal magnetization dynamics in ferromagnetic heterostructures. *Rev. Mod. Phys.* **77**, 1375–1421 (2005).
30. L. Landau, E. Lifshitz, On the theory of the dispersion of magnetic permeability in ferromagnetic bodies. *Phys. Z. Sowjetunion* **8**, 153 (1935).
31. T. L. Gilbert, A phenomenological theory of damping in ferromagnetic materials. *IEEE Trans. Magn.* **40**, 3443–3449 (2004).
32. J. C. Slonczewski, Current-driven excitation of magnetic multilayers. *J. Magn. Magn. Mater.* **159**, L1–L7 (1996).
33. J. A. Sauls, Andreev bound states and their signatures. *Philos. Trans. Royal Soc. A* **376**, 20180140 (2018).
34. M. Eschrig, Theory of Andreev bound states in S-F-S junctions and S-F proximity devices. *Phil. Trans. R. Soc. A* **376**, 20150149 (2018).
35. S. S. P. Parkin, N. More, K. P. Roche, Oscillations in exchange coupling and magnetoresistance in metallic superlattice structures: Co/Ru, Co/Cr, and Fe/Cr. *Phys. Rev. Lett.* **64**, 2304–2307 (1990).
36. D. L. Mills, Ferromagnetic resonance relaxation in ultrathin metal films: The role of the conduction electrons. *Phys. Rev. B* **68**, 014419 (2003).
37. T. Wakamura, H. Akaike, Y. Omori, Y. Niimi, S. Takahashi, A. Fujimaki, S. Maekawa, Y. Otani, Quasiparticle-mediated spin Hall effect in a superconductor. *Nat. Mater.* **14**, 675–678 (2015).
38. C. Holmqvist, S. Teber, M. Fogelström, Nonequilibrium effects in a Josephson junction coupled to a precessing spin. *Phys. Rev. B* **83**, 104521 (2011).
39. M. Tinkham, *Introduction to Superconductivity* (Dover Publications, 2004).
40. M. Eschrig, T. Löfwander, Triplet supercurrents in clean and disordered half-metallic ferromagnets. *Nat. Phys.* **4**, 138–143 (2008).
41. M. Houzet, Ferromagnetic Josephson junction with precessing magnetization. *Phys. Rev. Lett.* **101**, 057009 (2008).

42. C. W. J. Beenakker, Universal limit of critical-current fluctuations in mesoscopic Josephson junctions. *Phys. Rev. Lett.* **67**, 3836–3839 (1991).
43. A. A. Golubov, M. Y. Kupriyanov, E. Il'ichev, The current-phase relation in Josephson junctions. *Rev. Mod. Phys.* **76**, 411–469 (2004).
44. H. Sellier, C. Baraduc, F. Lefloch, R. Calemczuk, Half-integer Shapiro steps at the $0-\pi$ crossover of a ferromagnetic Josephson junction. *Phys. Rev. Lett.* **92**, 257005 (2004).
45. E. Strambini, A. Iorio, O. Durante, R. Citro, C. Sanz-Fernández, C. Guarcello, I. V. Tokatly, A. Braggio, M. Rocci, N. Ligato, V. Zannier, L. Sorba, F. S. Bergeret, F. Giazotto, A Josephson phase battery. *Nat. Nanotechnol.* **15**, 656–660 (2020).
46. M. Zareyan, W. Belzig, Y. V. Nazarov, Oscillations of Andreev states in clean ferromagnetic films. *Phys. Rev. Lett.* **86**, 308–311 (2001).
47. T. Wakamura, N. Hasegawa, K. Ohnishi, Y. Niimi, Y. Otani, Spin injection into a superconductor with strong spin-orbit coupling. *Phys. Rev. Lett.* **112**, 036602 (2014).
48. C. Chappert, K. L. Dang, P. Beauvillain, H. Hurdequint, D. Renard, Ferromagnetic resonance studies of very thin cobalt films on a gold substrate. *Phys. Rev. B* **34**, 3192–3197 (1986).
49. W. Platow, A. N. Anisimov, G. L. Dunifer, M. Farle, K. Baberschke, Correlations between ferromagnetic-resonance linewidths and sample quality in the study of metallic ultrathin films. *Phys. Rev. B* **58**, 5611–5621 (1998).
50. Y. Zhao, Q. Song, S.-H. Yang, T. Su, W. Yuan, S. S. P. Parkin, J. Shi, W. Han, Experimental investigation of temperature-dependent Gilbert damping in permalloy thin films. *Sci. Rep.* **6**, 22890 (2016).
51. K.-R. Jeon, C. Ciccarelli, H. Kurebayashi, L. F. Cohen, X. Montiel, M. Eschrig, T. Wagner, S. Komori, A. Srivastava, J. W. A. Robinson, M. G. Blamire, Effect of Meissner screening and trapped magnetic flux on magnetization dynamics in thick Nb/Ni₈₀Fe₂₀/Nb trilayers. *Phys. Rev. Appl.* **11**, 014061 (2019).
52. Y. Tserkovnyak, A. Brataas, G. E. W. Bauer, Enhanced Gilbert damping in thin ferromagnetic films. *Phys. Rev. Lett.* **88**, 117601 (2002).
53. H. J. Skadsem, A. Brataas, J. Martinek, Y. Tserkovnyak, Ferromagnetic resonance and voltage-induced transport in normal metal-ferromagnet-superconductor trilayers. *Phys. Rev. B* **84**, 104420 (2011).
54. T. Yu, G. E. W. Bauer, Noncontact spin pumping by microwave evanescent fields. *Phys. Rev. Lett.* **124**, 236801 (2020).
55. A. F. Andreev, The thermal conductivity of the intermediate state in superconductors. *JETP* **19**, 1228 (1964).
56. P. Townsend, J. Sutton, Investigation by electron tunneling of the superconducting energy gaps in Nb, Ta, Sn, and Pb. *Phys. Rev.* **128**, 591–595 (1962).
57. A. V. Pronin, M. Dressel, A. Pimenov, A. Loidl, I. V. Roshchin, L. H. Greene, Direct observation of the superconducting energy gap developing in the conductivity spectra of niobium. *Phys. Rev. B* **57**, 14416–14421 (1998).
58. D. G. C. Jones, Quantum transport. Introduction to nanoscience, by Y. V. Nazarov and Y. M. Blanter. *Contemp. Phys.* **51**, 379–380 (2010).
59. Y. V. Nazarov, Limits of universality in disordered conductors. *Phys. Rev. Lett.* **73**, 134–137 (1994).
60. T. T. Heikkilä, J. Särkkä, F. K. Wilhelm, Supercurrent-carrying density of states in diffusive mesoscopic Josephson weak links. *Phys. Rev. B* **66**, 184513 (2002).
61. J. Bass, W. P. Pratt Jr., Spin-diffusion lengths in metals and alloys, and spin-flipping at metal/metal interfaces: An experimentalist's critical review. *J. Phys. Condens. Matter* **19**, 183201 (2007).
62. A. A. Bannykh, J. Pfeiffer, V. S. Stolyarov, I. E. Batov, V. V. Ryazanov, M. Weides, Josephson tunnel junctions with a strong ferromagnetic interlayer. *Phys. Rev. B* **79**, 054501 (2009).

Acknowledgments: We acknowledge the discussion with S. Maekawa, Z. Qiu, Z. Yuan, K. Xia, Y. Sun, and K. Yamamoto. **Funding:** Y.Y., R.C., Y.M., W.X., Y.J., X.-C.X., and W.H. acknowledge the financial support from the National Basic Research Programs of China (no. 2019YFA0308401), National Natural Science Foundation of China (no. 11974025), Beijing Natural Science Foundation (no. 1192009), and the Strategic Priority Research Program of the Chinese Academy of Sciences (no. XDB28000000). T.Y. is financially supported by DFG Emmy Noether program (SE 2558/2-1). **Author contributions:** W.H. conceived and supervised the project. Y.Y. and R.C. performed the FMR measurements. Y.Y. and Y.M. performed x-ray diffraction measurements. T.Y. performed the theoretical calculations. S.-H.Y. synthesized the Nb/NiFe/Nb heterostructures. Y.Y. and W.H. wrote the manuscript with the contribution from all authors. All the authors discussed the results. **Competing interests:** The authors declare that they have no competing interests. **Data and materials availability:** All data needed to evaluate the conclusions in the paper are present in the paper and/or the Supplementary Materials.

Submitted 4 March 2021

Accepted 6 October 2021

Published 26 November 2021

10.1126/sciadv.abh3686

Giant oscillatory Gilbert damping in superconductor/ferromagnet/superconductor junctions

Yunyan YaoRanran CaiTao YuYang MaWenyu XingYuan JiXin-Cheng XieSee-Hun YangWei Han

Sci. Adv., 7 (48), eabh3686. • DOI: 10.1126/sciadv.abh3686

View the article online

<https://www.science.org/doi/10.1126/sciadv.abh3686>

Permissions

<https://www.science.org/help/reprints-and-permissions>

Use of think article is subject to the [Terms of service](#)

Science Advances (ISSN) is published by the American Association for the Advancement of Science. 1200 New York Avenue NW, Washington, DC 20005. The title *Science Advances* is a registered trademark of AAAS.
Copyright © 2021 The Authors, some rights reserved; exclusive licensee American Association for the Advancement of Science. No claim to original U.S. Government Works. Distributed under a Creative Commons Attribution NonCommercial License 4.0 (CC BY-NC).