

Measurement of $\eta_c(1S)$, $\eta_c(2S)$ and non-resonant $\eta'\pi^+\pi^-$ production via two-photon collisions

Q. N. Xu,^{20,*} I. Adachi,^{12,9} H. Aihara,⁷⁴ S. Al Said,^{69,31} D. M. Asner,⁵⁸ H. Atmacan,⁶⁵ V. Aulchenko,^{3,56} T. Aushev,⁴⁷ R. Ayad,⁶⁹ V. Babu,⁷⁰ I. Badhrees,^{69,30} A. M. Bakich,⁶⁸ V. Bansal,⁵⁸ E. Barberio,⁴³ P. Behera,¹⁸ M. Berger,⁶⁶ V. Bhardwaj,¹⁵ B. Bhuyan,¹⁷ J. Biswal,²⁶ A. Bondar,^{3,56} A. Bozek,⁵³ M. Bračko,^{41,26} D. Červenkov,⁴ A. Chen,⁵⁰ B. G. Cheon,¹⁰ K. Chilikin,^{36,46} K. Cho,³² S.-K. Choi,⁸² Y. Choi,⁶⁷ D. Cinabro,⁷⁹ S. Cunliffe,⁷ T. Czank,⁷² N. Dash,¹⁶ S. Di Carlo,⁷⁹ Z. Doležal,⁴ Z. Drásal,⁴ S. Eidelman,^{3,56} D. Epifanov,^{3,56} J. E. Fast,⁵⁸ T. Ferber,⁷ B. G. Fulsom,⁵⁸ R. Garg,⁵⁹ V. Gaur,⁷⁸ N. Gabyshev,^{3,56} A. Garmash,^{3,56} M. Gelb,²⁸ P. Goldenzweig,²⁸ Y. Guan,^{19,12} E. Guido,²⁴ J. Haba,^{12,9} K. Hayasaka,⁵⁵ H. Hayashii,⁴⁹ M. T. Hedges,¹¹ W.-S. Hou,⁵² K. Inami,⁴⁸ G. Inguglia,⁷ A. Ishikawa,⁷² R. Itoh,^{12,9} M. Iwasaki,⁵⁷ Y. Iwasaki,¹² I. Jaegle,⁸ H. B. Jeon,³⁴ Y. Jin,⁷⁴ K. K. Joo,⁵ T. Julius,⁴³ A. B. Kaliyar,¹⁸ K. H. Kang,³⁴ G. Karyan,⁷ T. Kawasaki,⁵⁵ H. Kichimi,¹² C. Kiesling,⁴² D. Y. Kim,⁶⁴ H. J. Kim,³⁴ J. B. Kim,³³ P. Kodyš,⁴ S. Korpar,^{41,26} D. Kotchetkov,¹¹ P. Križan,^{37,26} R. Kroeger,⁴⁴ P. Krokovny,^{3,56} R. Kulasiri,²⁹ Y.-J. Kwon,⁸¹ I. S. Lee,¹⁰ S. C. Lee,³⁴ L. K. Li,²⁰ Y. Li,⁷⁸ L. Li Gioi,⁴² J. Libby,¹⁸ D. Liventsev,^{78,12} M. Lubej,²⁶ T. Luo,⁶⁰ M. Masuda,⁷³ T. Matsuda,⁴⁵ D. Matvienko,^{3,56} M. Merola,²³ K. Miyabayashi,⁴⁹ H. Miyata,⁵⁵ R. Mizuk,^{36,46,47} H. K. Moon,³³ T. Mori,⁴⁸ R. Mussa,²⁴ T. Nanut,²⁶ K. J. Nath,¹⁷ Z. Natkaniec,⁵³ M. Nayak,^{79,12} N. K. Nisar,⁶⁰ S. Nishida,^{12,9} S. Okuno,²⁷ H. Ono,^{54,55} Y. Onuki,⁷⁴ P. Pakhlov,^{36,46} G. Pakhlova,^{36,47} B. Pal,⁶ H. Park,³⁴ S. Paul,⁷¹ T. K. Pedlar,³⁹ R. Pestotnik,²⁶ L. E. Piilonen,⁷⁸ V. Popov,⁴⁷ M. Ritter,³⁸ A. Rostomyan,⁷ G. Russo,²³ Y. Sakai,^{12,9} M. Salehi,^{40,38} S. Sandilya,⁶ T. Sanuki,⁷² V. Savinov,⁶⁰ O. Schneider,³⁵ G. Schnell,^{1,14} C. Schwanda,²¹ Y. Seino,⁵⁵ K. Senyo,⁸⁰ O. Seon,⁴⁸ M. E. Sevier,⁴³ V. Shebalin,^{3,56} C. P. Shen,² T.-A. Shibata,⁷⁵ N. Shimizu,⁷⁴ J.-G. Shiu,⁵² A. Sokolov,²² E. Solovieva,^{36,47} M. Starič,²⁶ J. F. Strube,⁵⁸ T. Sumiyoshi,⁷⁶ M. Takizawa,^{63,13,61} U. Tamponi,^{24,77} K. Tanida,²⁵ F. Tenchini,⁴³ M. Uchida,⁷⁵ S. Uehara,^{12,9} T. Uglov,^{36,47} Y. Unno,¹⁰ S. Uno,^{12,9} P. Urquijo,⁴³ C. Van Hulse,¹ G. Varner,¹¹ A. Vinokurova,^{3,56} V. Vorobyev,^{3,56} A. Vossen,¹⁹ B. Wang,⁶ C. H. Wang,⁵¹ M.-Z. Wang,⁵² P. Wang,²⁰ X. L. Wang,^{58,12} M. Watanabe,⁵⁵ Y. Watanabe,²⁷ E. Widmann,⁶⁶ E. Won,³³ H. Ye,⁷ C. Z. Yuan,²⁰ Y. Yusa,⁵⁵ S. Zakharov,³⁶ C. C. Zhang,²⁰ Z. P. Zhang,⁶² V. Zhilich,^{3,56} V. Zhukova,^{36,46} V. Zhulanov,^{3,56} and A. Zupanc^{37,26}

(The Belle Collaboration)

¹University of the Basque Country UPV/EHU, 48080 Bilbao²Beihang University, Beijing 100191³Budker Institute of Nuclear Physics SB RAS, Novosibirsk 630090⁴Faculty of Mathematics and Physics, Charles University, 121 16 Prague⁵Chonnam National University, Kwangju 660-701⁶University of Cincinnati, Cincinnati, Ohio 45221⁷Deutsches Elektronen-Synchrotron, 22607 Hamburg⁸University of Florida, Gainesville, Florida 32611⁹SOKENDAI (The Graduate University for Advanced Studies), Hayama 240-0193¹⁰Hanyang University, Seoul 133-791¹¹University of Hawaii, Honolulu, Hawaii 96822¹²High Energy Accelerator Research Organization (KEK), Tsukuba 305-0801¹³J-PARC Branch, KEK Theory Center, High Energy Accelerator Research Organization (KEK), Tsukuba 305-0801¹⁴IKERBASQUE, Basque Foundation for Science, 48013 Bilbao¹⁵Indian Institute of Science Education and Research Mohali, SAS Nagar, 140306¹⁶Indian Institute of Technology Bhubaneswar, Satya Nagar 751007¹⁷Indian Institute of Technology Guwahati, Assam 781039¹⁸Indian Institute of Technology Madras, Chennai 600036¹⁹Indiana University, Bloomington, Indiana 47408²⁰Institute of High Energy Physics, Chinese Academy of Sciences, Beijing 100049

- ²¹ *Institute of High Energy Physics, Vienna 1050*
- ²² *Institute for High Energy Physics, Protvino 142281*
- ²³ *INFN - Sezione di Napoli, 80126 Napoli*
- ²⁴ *INFN - Sezione di Torino, 10125 Torino*
- ²⁵ *Advanced Science Research Center, Japan Atomic Energy Agency, Naka 319-1195*
- ²⁶ *J. Stefan Institute, 1000 Ljubljana*
- ²⁷ *Kanagawa University, Yokohama 221-8686*
- ²⁸ *Institut für Experimentelle Kernphysik, Karlsruher Institut für Technologie, 76131 Karlsruhe*
- ²⁹ *Kennesaw State University, Kennesaw, Georgia 30144*
- ³⁰ *King Abdulaziz City for Science and Technology, Riyadh 11442*
- ³¹ *Department of Physics, Faculty of Science, King Abdulaziz University, Jeddah 21589*
- ³² *Korea Institute of Science and Technology Information, Daejeon 305-806*
- ³³ *Korea University, Seoul 136-713*
- ³⁴ *Kyungpook National University, Daegu 702-701*
- ³⁵ *École Polytechnique Fédérale de Lausanne (EPFL), Lausanne 1015*
- ³⁶ *P.N. Lebedev Physical Institute of the Russian Academy of Sciences, Moscow 119991*
- ³⁷ *Faculty of Mathematics and Physics, University of Ljubljana, 1000 Ljubljana*
- ³⁸ *Ludwig Maximilians University, 80539 Munich*
- ³⁹ *Luther College, Decorah, Iowa 52101*
- ⁴⁰ *University of Malaya, 50603 Kuala Lumpur*
- ⁴¹ *University of Maribor, 2000 Maribor*
- ⁴² *Max-Planck-Institut für Physik, 80805 München*
- ⁴³ *School of Physics, University of Melbourne, Victoria 3010*
- ⁴⁴ *University of Mississippi, University, Mississippi 38677*
- ⁴⁵ *University of Miyazaki, Miyazaki 889-2192*
- ⁴⁶ *Moscow Physical Engineering Institute, Moscow 115409*
- ⁴⁷ *Moscow Institute of Physics and Technology, Moscow Region 141700*
- ⁴⁸ *Graduate School of Science, Nagoya University, Nagoya 464-8602*
- ⁴⁹ *Nara Women's University, Nara 630-8506*
- ⁵⁰ *National Central University, Chung-li 32054*
- ⁵¹ *National United University, Miao Li 36003*
- ⁵² *Department of Physics, National Taiwan University, Taipei 10617*
- ⁵³ *H. Niewodniczanski Institute of Nuclear Physics, Krakow 31-342*
- ⁵⁴ *Nippon Dental University, Niigata 951-8580*
- ⁵⁵ *Niigata University, Niigata 950-2181*
- ⁵⁶ *Novosibirsk State University, Novosibirsk 630090*
- ⁵⁷ *Osaka City University, Osaka 558-8585*
- ⁵⁸ *Pacific Northwest National Laboratory, Richland, Washington 99352*
- ⁵⁹ *Panjab University, Chandigarh 160014*
- ⁶⁰ *University of Pittsburgh, Pittsburgh, Pennsylvania 15260*
- ⁶¹ *Theoretical Research Division, Nishina Center, RIKEN, Saitama 351-0198*
- ⁶² *University of Science and Technology of China, Hefei 230026*
- ⁶³ *Showa Pharmaceutical University, Tokyo 194-8543*
- ⁶⁴ *Soongsil University, Seoul 156-743*
- ⁶⁵ *University of South Carolina, Columbia, South Carolina 29208*
- ⁶⁶ *Stefan Meyer Institute for Subatomic Physics, Vienna 1090*
- ⁶⁷ *Sungkyunkwan University, Suwon 440-746*
- ⁶⁸ *School of Physics, University of Sydney, New South Wales 2006*
- ⁶⁹ *Department of Physics, Faculty of Science, University of Tabuk, Tabuk 71451*
- ⁷⁰ *Tata Institute of Fundamental Research, Mumbai 400005*
- ⁷¹ *Department of Physics, Technische Universität München, 85748 Garching*
- ⁷² *Department of Physics, Tohoku University, Sendai 980-8578*
- ⁷³ *Earthquake Research Institute, University of Tokyo, Tokyo 113-0032*
- ⁷⁴ *Department of Physics, University of Tokyo, Tokyo 113-0033*
- ⁷⁵ *Tokyo Institute of Technology, Tokyo 152-8550*
- ⁷⁶ *Tokyo Metropolitan University, Tokyo 192-0397*
- ⁷⁷ *University of Torino, 10124 Torino*
- ⁷⁸ *Virginia Polytechnic Institute and State University, Blacksburg, Virginia 24061*
- ⁷⁹ *Wayne State University, Detroit, Michigan 48202*

⁸⁰Yamagata University, Yamagata 990-8560

⁸¹Yonsei University, Seoul 120-749

⁸²Gyeongsang National University, Chinju 660-701

We report the measurement of $\gamma\gamma \rightarrow \eta_c(1S), \eta_c(2S) \rightarrow \eta'\pi^+\pi^-$ with η' decays to $\gamma\rho$ and $\eta\pi^+\pi^-$ using 941 fb⁻¹ of data collected with the Belle detector at the KEKB asymmetric-energy e^+e^- collider. The $\eta_c(1S)$ mass and width are measured to be $M = [2984.6 \pm 0.7 \text{ (stat.)} \pm 2.2 \text{ (syst.)}]$ MeV/ c^2 and $\Gamma = [30.8^{+2.3}_{-2.2} \text{ (stat.)} \pm 2.5 \text{ (syst.)}]$ MeV, respectively. First observation of $\eta_c(2S) \rightarrow \eta'\pi^+\pi^-$ with a significance of 5.5σ including systematic error is obtained, and the $\eta_c(2S)$ mass is measured to be $M = [3635.1 \pm 3.7 \text{ (stat.)} \pm 2.9 \text{ (syst.)}]$ MeV/ c^2 . The products of the two-photon decay width and branching fraction (\mathcal{B}) of decays to $\eta'\pi^+\pi^-$ are determined to be $\Gamma_{\gamma\gamma}\mathcal{B} = [65.4 \pm 2.6 \text{ (stat.)} \pm 6.9 \text{ (syst.)}]$ eV for $\eta_c(1S)$ and $[5.6^{+1.2}_{-1.1} \text{ (stat.)} \pm 1.1 \text{ (syst.)}]$ eV for $\eta_c(2S)$. A new decay mode for the $\eta_c(1S)$ to $\eta'f_0(2080)$ with $f_0(2080) \rightarrow \pi^+\pi^-$ is observed with a statistical significance of 20σ . The $f_0(2080)$ mass and width are determined to be $M = [2083^{+63}_{-66} \text{ (stat.)} \pm 32 \text{ (syst.)}]$ MeV/ c^2 and $\Gamma = [178^{+60}_{-178} \text{ (stat.)} \pm 55 \text{ (syst.)}]$ MeV. The cross sections for $\gamma\gamma \rightarrow \eta'\pi^+\pi^-$ and $\eta'f_2(1270)$ are measured for the first time.

PACS numbers: 12.38.Qk, 13.25.Gv, 12.40.Yx, 13.66.Bc

I. INTRODUCTION

The charmonium states $\eta_c(1S)$ and $\eta_c(2S)$ play important role in tests of quantum chromodynamics (QCD) [1]. Precise measurement of their two-photon decay widths may provide sensitive tests for QCD models [2]. The lowest heavy-quarkonium state $\eta_c(1S)$, together with the J/ψ , $\eta_b(1S)$, and $\Upsilon(1S)$, serve as benchmarks for the fine tuning of input parameters for QCD calculations [3]. The $\eta_c(1S)$ and $\eta_c(2S)$ resonance parameters were measured in $\psi(2S)$ radiative decay by BESIII, and in B decay and two-photon production by BaBar, Belle and CLEO [4–9]. CLEO made the first measurement of the $\eta_c(2S)$ two-photon decay width $\Gamma_{\gamma\gamma}$ via $K_S^0 K^+\pi^-$ but observed no signal for the $\eta_c(2S) \rightarrow \eta'\pi^+\pi^-$ decay [9]. They measured the ratio of the product of $\Gamma_{\gamma\gamma}$ and $\mathcal{B}(K_S^0 K^+\pi^-)$ for $\eta_c(2S)$ to that for $\eta_c(1S)$, as well as $\Gamma_{\gamma\gamma}$ for $\eta_c(1S)$. Assuming equal \mathcal{B} for the $\eta_c(1S)$ and $\eta_c(2S)$ decays, the two-photon width $\Gamma_{\gamma\gamma}$ for $\eta_c(2S)$ is estimated to be (1.3 ± 0.6) keV. On the other hand, the assumption of equal \mathcal{B} for $\eta_c(1S)$ and $\eta_c(2S)$ seems implausible since the value of $\mathcal{B}(\eta_c(2S) \rightarrow K\bar{K}\pi) = (1.9 \pm 0.4 \pm 1.1)\%$ measured by BaBar [10] is far from the world-average value of $\mathcal{B}(\eta_c(1S) \rightarrow K\bar{K}\pi) = (7.3 \pm 0.5)\%$.

Using 637 fb⁻¹ of data, Belle reported the measurement in two-photon fusion of the $\eta_c(1S)$ resonance parameters using its decays to $\eta'\pi^+\pi^-$ with $\eta' \rightarrow \eta\pi^+\pi^-$ [11]. The above considerations motivate an updated measurement of $\eta_c(1S)$ parameters using the full 941 fb⁻¹ Belle data set, and, addition-

ally, an attempt to measure $\Gamma_{\gamma\gamma}$ for $\eta_c(2S)$ in order to address the discrepancy between experimental data and QCD predictions for this parameter, most of which lie in the range of 1.8–5.7 keV [12–17].

The cross sections for two-photon production of meson pairs have been calculated in perturbative QCD and measured in experiments in a W region near or above 3 GeV, where W is the invariant mass of the two-photon system. The leading term in the QCD calculation [18–20] of the cross section predicts a $1/(W^6 \sin^4\theta)$ dependence for a charged-meson pair, and a $1/W^{10}$ dependence and model-dependent angular distribution for a neutral-meson pair. Here, θ is the scattering angle of a final-state particle in the two-photon CM frame. The handbag model [21] gives the transition amplitude describing energy dependence and predicts a $1/\sin^4\theta$ angular distribution for both charged- and neutral-meson pairs for large W . The Belle results for the cross sections [22] show that the angular distributions for the charged-meson pairs, $\gamma\gamma \rightarrow \pi^+\pi^-, K^+K^-$, agree well with the $1/\sin^4\theta$ expectation, while those for the neutral-meson pairs, $\gamma\gamma \rightarrow \pi^0\pi^0, K_S^0 K_S^0, \eta\pi^0$ and $\eta\eta$, exhibit more complicated angular behavior. The measured exponent n in the energy dependence $1/W^n$ for both charged- and neutral-meson pairs is found to lie between 7.3 and 11 with a relative error of 7–20%. Further study with improved precision in both experiment and QCD predictions at higher W mass would provide more sensitive comparisons. There is no specific QCD prediction for the two-photon production of either the pseudoscalar-tensor meson pair $\eta'f_2(1270)$ or the three-body final state $\eta'\pi^+\pi^-$. Our results for the production of these two- and three-body final states would thus provide new information to validate QCD models.

* Also at University of Chinese Academy of Sciences.

In this paper, we report the updated measurement of the $\eta_c(1S)$ parameters with the full Belle data sample of 941 fb^{-1} , the observation of an $\eta_c(2S)$ signal with its decays to $\eta'\pi^+\pi^-$ for the first time, the measurement of the product of the two-photon width of $\eta_c(2S)$ and its branching fraction to $\eta'\pi^+\pi^-$, and the measurement of non-resonant production of $\eta'\pi^+\pi^-$ with $\eta' \rightarrow \eta\pi^+\pi^-$ decay via two-photon collisions.

II. DETECTOR AND MONTE CARLO SIMULATION

The Belle detector is a large-solid-angle magnetic spectrometer that consists of a silicon vertex detector, a 50-layer central drift chamber, an array of aerogel threshold Cherenkov counters, a barrel-like arrangement of time-of-flight scintillation counters, and an electromagnetic calorimeter (ECL) comprised of CsI(Tl) crystals located inside a superconducting solenoid coil that provides a 1.5 T magnetic field. An iron flux-return located outside of the coil is instrumented to detect K_L^0 mesons and to identify muons. The detector is described in detail elsewhere [23].

We generate the two-photon process $\gamma\gamma \rightarrow \eta'\pi^+\pi^-$ using the TREPS code [24], where the η' decays generically according to JETSET7.3 [25]. A distribution uniform in phase space is assumed for the $\eta_c(1S)$ and $\eta_c(2S)$ decays to the $\eta'\pi^+\pi^-$ final state. The GEANT3-based [26] simulation package that incorporates the trigger conditions is employed for the propagation of the generated particles through the Belle detector.

III. DATA AND EVENT SELECTION

We use two data samples. The first is collected at the $\Upsilon(4S)$ resonance ($\sqrt{s} = 10.58 \text{ GeV}$) and 60 MeV below it with integrated luminosity $L_{\text{int},4S} = 792 \text{ fb}^{-1}$, while the other is recorded near the $\Upsilon(5S)$ resonance ($\sqrt{s} = 10.88 \text{ GeV}$) with $L_{\text{int},5S} = 149 \text{ fb}^{-1}$. When combining the data in this analysis, a slight dependence of the two-photon cross section on e^+e^- center-of-mass energy is taken into account, as described in Sec. IV.

Two η' decay modes, $\eta' \rightarrow \eta\pi^+\pi^-$ with $\eta \rightarrow \gamma\gamma$ and $\eta' \rightarrow \gamma\rho$ including non-resonant $\pi^+\pi^-$ (denoted as $\eta\pi\pi$ and $\gamma\rho$, respectively), are included in the reconstruction of the η' meson in the $\eta'\pi^+\pi^-$ final state.

A. Selection criteria

At least one neutral cluster and exactly four charged tracks with zero net charge are required in each event. The candidate photons are neutral clusters in the ECL that have an energy deposit greater than 100 MeV and are unmatched with any charged tracks. To suppress background photons from π^0 (π^0 or η) decays for the $\eta\pi\pi$ ($\gamma\rho$) mode, any photon that, in combination with another photon in the event has an invariant mass within the π^0 (π^0 or η) window $|M_{\gamma\gamma} - m_{\pi^0}| < 0.018 \text{ GeV}/c^2$ ($|M_{\gamma\gamma} - m_{\pi^0}| < 0.020 \text{ GeV}/c^2$ or $|M_{\gamma\gamma} - m_{\eta}| < 0.024 \text{ GeV}/c^2$) is excluded. Events with an identified kaon (K^\pm or $K_S^0 \rightarrow \pi^+\pi^-$) or proton are vetoed. Charged pion, kaon and proton identification strategies and criteria for the both $\eta\pi\pi$ and $\gamma\rho$ modes, as well as the event selection criteria for the $\eta\pi\pi$ mode, are the same as those used in Ref. [11] except for the requirement on the transverse momentum $|\Sigma p_t^*|$ (see Sec. III B). Here, $|\Sigma p_t^*|$ is the absolute value of the vector sum of the transverse momenta of the η' , π^+ , and π^- in the e^+e^- center-of-mass system. To improve the momentum resolution of the η' , two separate fits to the η' are applied, one with a constrained vertex and the other with a constrained mass.

For the $\eta\pi\pi$ mode, the η is reconstructed via its two-photon decay mode, where the two-photon invariant mass is in the window $M_{\gamma\gamma} \in [0.524, 0.572] \text{ GeV}/c^2$ ($\pm 2\sigma$ of the nominal η mass). The η' candidate is reconstructed from the η candidate and the $\pi^+\pi^-$ track pair that has an invariant mass within $M_{\pi^+\pi^-} \in [0.951, 0.963] \text{ GeV}/c^2$ ($\pm 2\sigma$ of the nominal η' mass).

For the $\gamma\rho$ mode, the event contains one photon and two $\pi^+\pi^-$ pairs. The η' candidates are reconstructed with one photon candidate and a ρ^0 candidate comprised of a $\pi^+\pi^-$ pair whose invariant mass lies within the ρ^0 signal region $|M_{\pi^+\pi^-} - m_{\rho^0}| < 0.18 \text{ GeV}/c^2$. Finally, the photon and ρ^0 candidate must satisfy $M_{\gamma\rho} \in [0.942, 0.974] \text{ GeV}/c^2$ ($\pm 2\sigma$ of the nominal η' mass).

For both the $\eta\pi\pi$ and $\gamma\rho$ modes, we reconstruct $\eta'\pi^+\pi^-$ candidates by combining the η' with the remaining $\pi^+\pi^-$ pair, which must satisfy a vertex-constrained fit. For multicandidate events, the candidate with the smallest χ^2 from η' mass-constrained fit is selected. For $\eta'\pi^+\pi^-$ combinations with an invariant mass of $W = 2.98 (3.64) \text{ GeV}/c^2$, we find that 8.2% (7.3%) of the signal Monte Carlo (MC) events have more than one candidate per event for the $\eta\pi\pi$ mode and 15% (9.8%) for the $\gamma\rho$ mode, from which the correct candidate is selected 94% (98%) for the $\eta\pi\pi$ mode and 88% (89%) for the $\gamma\rho$ mode. The sum

of the ECL cluster energies in the laboratory system and the scalar sum of the absolute momenta for all charged and neutral tracks in the laboratory system for the $\eta'\pi^+\pi^-$ system must satisfy $E_{\text{sum}} < 4.5$ GeV and $P_{\text{sum}} < 5.5$ GeV/c.

B. Optimization for the $|\Sigma p_t^*|$ requirement

The prominent feature for the events from an untagged two-photon process in e^+e^- collisions is that they tend to carry small transverse momentum. Therefore, a $|\Sigma p_t^*|$ requirement allows significant background reduction. The $|\Sigma p_t^*|$ distributions for the $\eta\pi\pi$ and $\gamma\rho$ modes in the signal regions of $W \in [2.90, 3.06]$ GeV for $\eta_c(1S)$ and $W \in [3.60, 3.68]$ GeV for $\eta_c(2S)$ are shown in Fig. 1.

The $|\Sigma p_t^*|$ requirement for selection of the $\eta'\pi^+\pi^-$ candidates from both the $\eta_c(1S)$ and $\eta_c(2S)$ decays is optimized using signal and background MC samples. The η_c signal and the background are described by a relativistic Breit-Wigner function [see Eq. (1) in section IV] and the exponential of a third-order polynomial, respectively. The background shape in the η_c signal region is determined from the fit to the sideband data and normalized. The requirement on $|\Sigma p_t^*|$ is determined by maximizing the value of $s/\sqrt{s+b}$ for both $\eta\pi\pi$ and $\gamma\rho$ modes, where s is the η_c signal yield and b is background yield in the η_c signal region. We find the best $|\Sigma p_t^*|$ requirements, which are close to each other in the two η_c mass regions, to be $|\Sigma p_t^*| < 0.15$ GeV/c for the $\eta\pi\pi$ mode and $|\Sigma p_t^*| < 0.03$ GeV/c for the $\gamma\rho$ mode. We find that these values are stable in the range of the expected signal yield based on the previous measurement [11] and theoretical expectation for $\eta_c(2S)$ [27].

The invariant mass distributions for the $\eta'\pi^+\pi^-$ candidates for the $\eta\pi\pi$ and $\gamma\rho$ modes are shown in Fig. 2. In addition to the prominent $\eta_c(1S)$ signal, an evident enhancement in the mass region near 3.64 GeV/c² is seen in both modes.

IV. FITTING FOR $\eta_c(1S)$ AND $\eta_c(2S)$

The probability density function $f_s(W)$ for the resonance R is a Breit-Wigner function [28, 29] $f_{\text{BW}}(W)$ convolved with a mass-resolution function R_{ICB} after corrections for the detection efficiency $\epsilon_i(W)$ and the two-photon luminosity function $dL_{\gamma\gamma}/dW$:

$$f_s(W) = f_{\text{BW}}(W) \frac{dL_{\gamma\gamma}(W)}{dW} \epsilon_i(W) \otimes R_{\text{ICB}}(W). \quad (1)$$

Here, R_{ICB} is an improved Crystal Ball (ICB) function [30]. The efficiency factor $\epsilon_i(W)$ includes the branching fractions of $\eta' \rightarrow \eta\pi^+\pi^-$ with $\eta \rightarrow \gamma\gamma$ for the $\eta\pi\pi$ mode ($i = 1$) and $\eta' \rightarrow \gamma\rho$ with $\rho \rightarrow \pi^+\pi^-$ for the $\gamma\rho$ mode ($i = 2$). Number of the $\eta_c(1S)$ mesons produced via two-photon process is constrained to be equal for both modes in the simultaneous fit. The luminosity function is evaluated in the Equivalent Photon Approximation (EPA) [28, 29] using TREPS [24]. The efficiency for each η' decay mode is corrected for the dependence on beam energy in the $\Upsilon(4S)$ and $\Upsilon(5S)$ regions [31, 32]:

$$\epsilon = \frac{\epsilon_{4S} L_{\text{int},4S} + \epsilon_{5S} L_{\text{int},5S} \cdot \frac{dL_{\gamma\gamma,5S}}{dW} / \frac{dL_{\gamma\gamma,4S}}{dW}}{L_{\text{int},4S} + L_{\text{int},5S}}, \quad (2)$$

where ϵ_{4S} (ϵ_{5S}) and $dL_{\gamma\gamma,5S}/dW$ ($dL_{\gamma\gamma,4S}/dW$) are the efficiency and two-photon luminosity functions, respectively, at the $\Upsilon(4S)$ [$\Upsilon(5S)$] energy.

The product of the two-photon decay width and the branching fraction for the $R \rightarrow \eta'\pi^+\pi^-$ decay is determined as

$$\Gamma_{\gamma\gamma} \mathcal{B}(R \rightarrow \eta'\pi^+\pi^-) = \frac{n_{\text{obs},i}}{L_{\text{int}} \cdot \int f_{\text{BW}}(W) \frac{dL_{\gamma\gamma}(W)}{dW} \epsilon_i(W) dW}, \quad (3)$$

where $n_{\text{obs},i}$ is the yield of decay mode i of the resonance R in the simultaneous fit, while L_{int} is the integrated luminosity. Identical W regions of [2.60, 3.4] GeV/c² for $\eta_c(1S)$ and [3.3, 3.8] GeV/c² for $\eta_c(2S)$ are chosen in the simultaneous fit for the yield and as the integral interval in the calculation of $\Gamma_{\gamma\gamma} \mathcal{B}$.

A. Background estimation

The background in the $\eta'\pi^+\pi^-$ mass spectrum for the R measurement is dominated by three components: (1) non-resonant (NR) events produced via two-photon collisions, which have the same $|\Sigma p_t^*|$ distribution as that of the R signal; (2) the η' sideband (η' -sdb) arises from wrong combinations of $\gamma\gamma\pi^+\pi^-$ ($\gamma\pi^+\pi^-$) for the $\eta\pi\pi$ ($\gamma\rho$) mode that survive the η' selection criteria, estimated using the events in the margins of the η' signal in the $\eta\pi\pi$ ($\gamma\rho$) invariant-mass distribution; (3) $\eta'\pi^+\pi^- + X$ (b_{any}) events having additional particles in the event beyond the R candidate. Other nonexclusive events, including those arising from initial-state radiation, are found to be negligible [11].

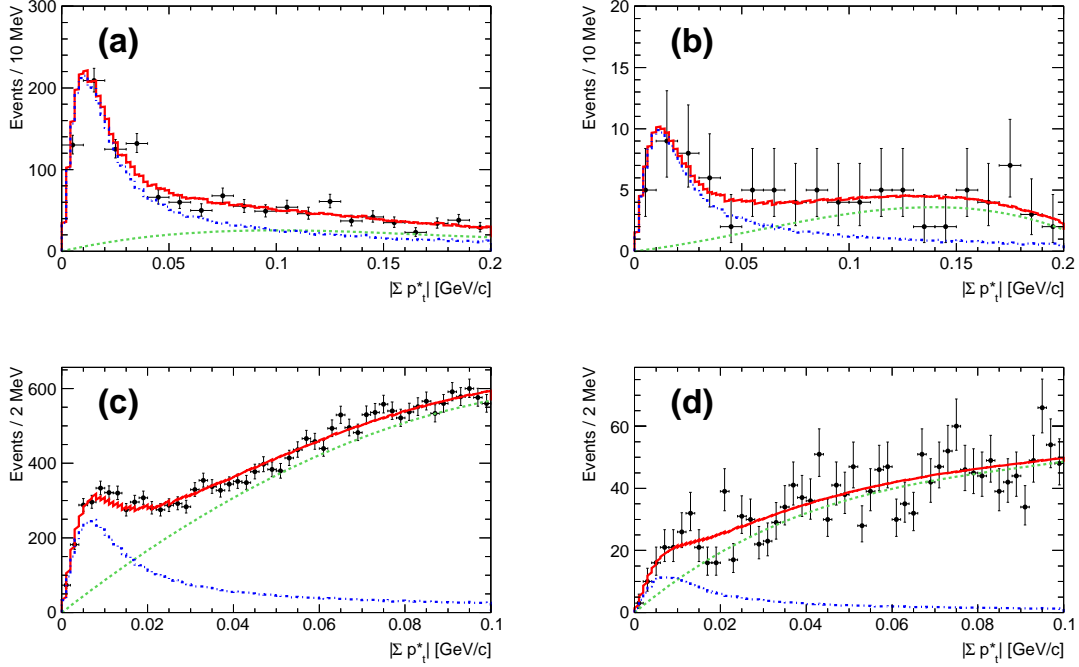


FIG. 1. (Color online) The $|\Sigma p_t^*|$ distributions in the $\eta_c(1S)$ [$\eta_c(2S)$] signal region for (a) [(b)] the $\eta\pi\pi$ mode and (c) [(d)] the $\gamma\rho$ mode. The solid points with error bars are data. The solid red line is the fit; the blue dashed-dot and green dashed lines, respectively, show the signal in MC and the background in data.

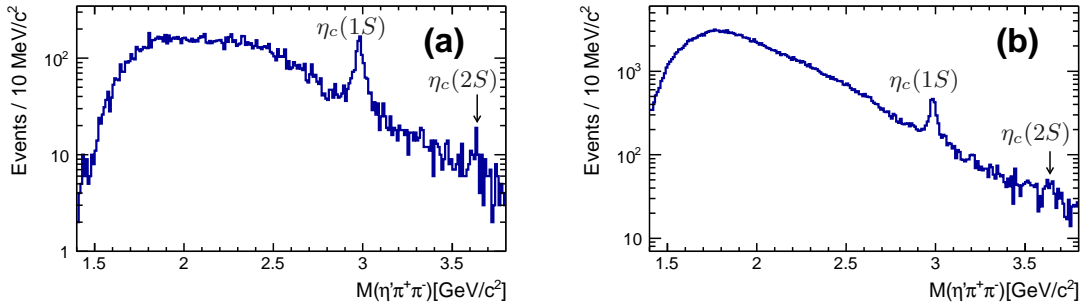


FIG. 2. The $\eta'\pi^+\pi^-$ invariant mass distribution for the candidate events with η' decays to (a) $\eta\pi^+\pi^-$ and (b) $\gamma\rho$.

For the determination of the background components, two data subsamples, one with $|\Sigma p_t^*| < 0.15$ GeV/c (0.03 GeV/c), denoted as p_t -balanced, and the other with $|\Sigma p_t^*| \in [0.17, 0.2]$ GeV/c ([0.15, 0.2] GeV/c), denoted as p_t -unbalanced, for the $\eta\pi\pi$ ($\gamma\rho$) mode, are selected. (See Ref. [11] for the details.) The R signal and NR component peak in the p_t -balanced sample while the η' - sdb and b_{any} backgrounds dominate over the signal plus NR in the p_t -unbalanced sample. For the $\eta\pi\pi$ mode, the η' -

sdb component is well estimated using the η' side-band, defined by $M_{\eta\pi^+\pi^-} \in [0.914, 0.934]$ GeV/ c^2 and $\in [0.98, 1.00]$ GeV/ c^2 . The b_{any} component is determined using the events in the p_t -unbalanced sample with the η' - sdb contribution subtracted. Here, the assumption of the same shape in the invariant mass distribution for the b_{any} component in the p_t -balanced and p_t -unbalanced samples is implied. For the $\gamma\rho$ mode, the sum of η' - sdb and b_{any} is determined from the events in the p_t -unbalanced sam-

ple. These two components are hard to distinguish because of peaking background in the $\gamma\rho^0$ invariant mass distribution, caused by the large width of the ρ meson and the η' mass-constraint fit.

The yield and shape for the two components, η' - sdb and b_{any} , separated (combined) for the $\eta\pi\pi$ ($\gamma\rho$) mode, are fixed in the simultaneous fit. The exponential of a second-order polynomial is used to describe the NR component with the yield and shape floating in the fit for both the $\eta\pi\pi$ and $\gamma\rho$ modes.

B. Results of the $\eta_c(1S)$ and $\eta_c(2S)$ fits

Simultaneous fits to the $\eta'\pi^+\pi^-$ mass spectra with the $\eta\pi\pi$ and $\gamma\rho$ modes combined are performed for both $\eta_c(1S)$ and $\eta_c(2S)$. The result on the fit for the $\eta_c(1S)$ signal and background contributions are shown in Fig. 3. The $\eta_c(1S)$ mass and width are determined to be $M = 2984.6 \pm 0.7 \text{ MeV}/c^2$ and $\Gamma = 30.8^{+2.3}_{-2.2} \text{ MeV}$, with yields of $n_1 = 945^{+38}_{-37}$ for the $\eta\pi\pi$ mode and $n_2 = 1728^{+69}_{-68}$ for the $\gamma\rho$ mode.

Figure 4 shows the result on the fit for the $\eta_c(2S)$ region, which results in a signal with a statistical significance of 5.5σ , and yields of $n_1 = 41^{+9}_{-8}$ for the $\eta\pi\pi$ mode and $n_2 = 65^{+14}_{-13}$ for the $\gamma\rho$ mode. The $\eta_c(2S)$ mass is determined to be $M = (3635.1 \pm 3.7) \text{ MeV}/c^2$; its width is fixed to the world-average value of 11.3 MeV [33] in the fit. The statistical significance for the $\eta_c(2S)$ signal is calculated with the χ^2 distribution $-2\ln(\mathcal{L}_0/\mathcal{L}_{\text{max}})$ for N_{dof} degrees of freedom. Here, \mathcal{L}_{max} and \mathcal{L}_0 are the maximum likelihoods of the fits with the signal yield floating and fixed to zero, respectively, and $N_{\text{dof}} = 2$ is the difference in the number of floating parameters between the nominal fit and the latter fit.

From Eq. (3), with the fitted signal yields as input, the product of the two-photon decay width and the branching fraction for the $\eta_c(1S)$ and $\eta_c(2S)$ are calculated to be $\Gamma_{\gamma\gamma}\mathcal{B}(\eta'\pi^+\pi^-) = (65.4 \pm 2.6) \text{ eV}$ and $(5.6^{+1.2}_{-1.1}) \text{ eV}$, respectively. The fit results for the $\eta_c(1S)$ and $\eta_c(2S)$ are summarized in Table I.

C. Systematic uncertainties

The systematic uncertainties are summarized in Table II. We estimate the uncertainty in the trigger efficiency using signal MC events. The differences between the two efficiencies with and without simulation of the trigger conditions are evaluated to be 0.5% (0.6%) for $\eta_c(1S)$ ($\eta_c(2S)$) in the $\gamma\rho$ mode, and 1.4% for both η_c mesons in the $\eta\pi\pi$ mode. The

contribution to the systematic uncertainty arising from pion identification is studied using an inclusive D^* sample. The uncertainties of pion identification are found to be 1.8% (2.3%) in the $\gamma\rho$ mode and 1.5% (1.8%) in the $\eta\pi\pi$ mode for $\eta_c(1S)$ [$\eta_c(2S)$]. The averaged values of deviations in the yield, mass, and width between the two simultaneous fits, with $|\Sigma p_t^*|$ requirement changed by $\pm 0.01 \text{ GeV}/c$ in the $\gamma\rho$ mode and by $\pm 0.02 \text{ GeV}/c$ in the $\eta\pi\pi$ mode, are treated as systematic uncertainties.

Two methods are applied to evaluate the systematic uncertainty related to the uncertainty in the NR background shape: (1) changing the mass window size in the fit; (2) altering the fit function for the background-shape description. The difference between the average values of the two fit yields calculated by changing the mass window width by $\pm 100 \text{ MeV}/c^2$ is regarded as systematic uncertainty: we find 2.3% (9.0%) in the $\gamma\rho$ mode and 2.2% (9.5%) in the $\eta\pi\pi$ mode for $\eta_c(1S)$ ($\eta_c(2S)$). The contribution to the uncertainty in the fit yield estimated by varying the order of the polynomial function is found to be minor and thus is neglected.

The uncertainty in the determination of the η' - sdb and b_{any} backgrounds is estimated with changes in the η' - sdb window size by $\pm 0.01 \text{ GeV}/c^2$. The resulting difference in yields is evaluated to be 2.5% for $\eta_c(1S)$ and 4.8% for $\eta_c(2S)$ and is treated as the uncertainty.

The uncertainty from the π^0 -veto is estimated as the difference in efficiency with and without the π^0 -veto. The uncertainties for the η reconstruction efficiency are studied using an inclusive η sample, and its deviation from the MC simulation plus its error in quadrature is 4.9%. The systematic uncertainties related to charged track reconstruction efficiency, luminosity function calculation, and experimental-conditions dependence are studied via charmonium decay to four charged mesons [7, 8]. The evolution of the background conditions over time adds an additional uncertainty of 3% in the yield determination. The accuracy of the two-photon luminosity is estimated to be 5% including the uncertainties from radiative corrections (2%), the uncertainty from the form-factor effect (2%), and the error of the integrated luminosity (1.36%).

To examine the systematic uncertainty in the mass measurement for the $R \rightarrow \eta'\pi^+\pi^-$ decay, an inclusive control sample of the decay $D^0 \rightarrow \eta'K_S^0$ with $K_S^0 \rightarrow \pi^+\pi^-$ is selected with a tight mass window for η' . The D^0 mass resulting from fits to the invariant mass spectra of $\eta'K_S^0$ is biased from its nominal value by $1.26 \text{ MeV}/c^2$ ($0.93 \text{ MeV}/c^2$) in the $\eta\pi\pi$ ($\gamma\rho$) mode. The sum of the bias and statistical er-

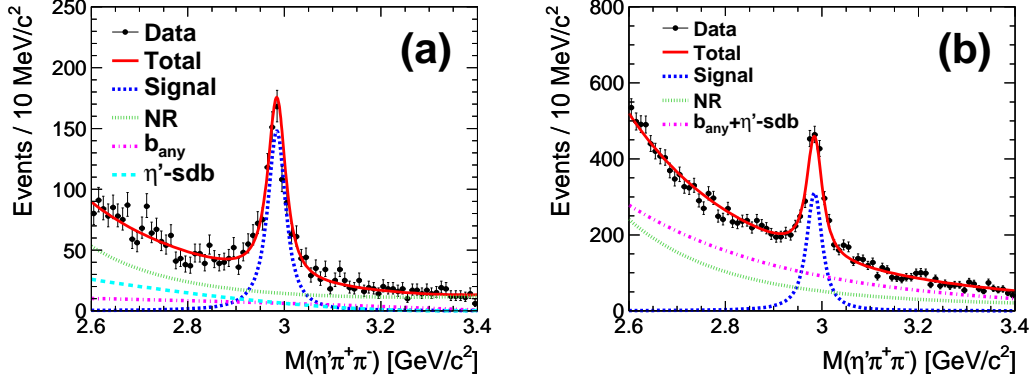


FIG. 3. (Color online) The invariant mass distribution for the $\eta'\pi^+\pi^-$ candidates for (a) the $\eta\pi\pi$ mode and (b) the $\gamma\rho$ mode, in the $\eta_c(1S)$ region. The dots with error bars are data. The red solid line is the fit; the blue dashed line is fitted signal for $\eta_c(1S)$. The green dot, cyan long-dashed, and magenta dashed-dot lines are the NR , η' - sdb and b_{any} ($b_{\text{any}} + \eta'$ - sdb merged into the magenta dashed-dot line for the $\gamma\rho$ mode) background components, respectively.

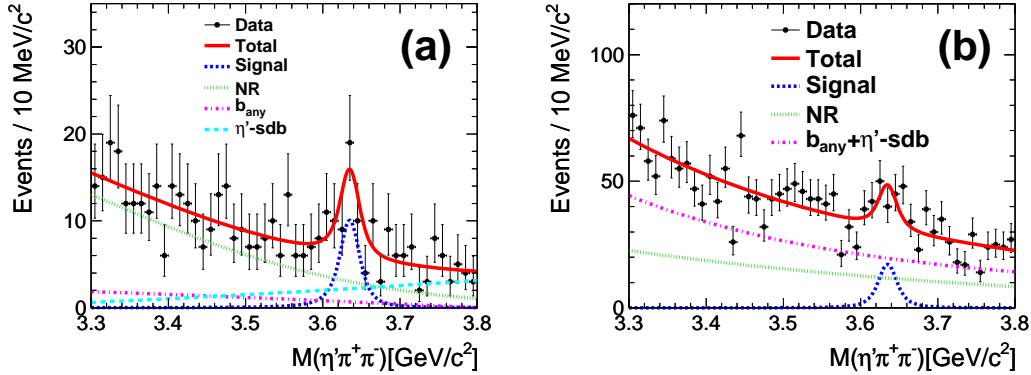


FIG. 4. (Color online) The invariant mass distribution for the $\eta'\pi^+\pi^-$ candidates for (a) the $\eta\pi\pi$ mode and (b) the $\gamma\rho$ mode, in the $\eta_c(2S)$ region. The dots with error bars are data. The red solid line is the fit; the blue dashed line is fitted signal for $\eta_c(2S)$. The green dot, cyan long-dashed, and magenta dashed-dot lines are the NR , η' - sdb and b_{any} ($b_{\text{any}} + \eta'$ - sdb merged into the magenta dashed-dot line for the $\gamma\rho$ mode) background components, respectively.

TABLE I. Summary of the results for the $\eta_c(1S)$ and $\eta_c(2S)$: n_s is the yield; M and Γ are the mass and width; $\Gamma_{\gamma\gamma}\mathcal{B}$ is the product of the two-photon decay width and the branching fraction for $\eta_c \rightarrow \eta'\pi^+\pi^-$. The first error is statistical and the second is systematic.

	$\eta_c(1S)$		$\eta_c(2S)$	
	$\gamma\rho$	$\eta\pi^+\pi^-$	$\gamma\rho$	$\eta\pi^+\pi^-$
n_s	1728^{+69}_{-68}	945^{+38}_{-37}	65^{+14}_{-13}	41^{+9}_{-8}
M (MeV/ c^2)	$2984.6 \pm 0.7 \pm 2.2$			
Γ (MeV)	$30.8^{+2.3}_{-2.2} \pm 2.5$			
$\Gamma_{\gamma\gamma}\mathcal{B}$ (eV)	$65.4 \pm 2.6 \pm 6.9$			
			11.3 [fixed]	
			$5.6^{+1.2}_{-1.1} \pm 1.1$	

ror in quadrature, scaled linearly to the η_c mass, is

taken as the contribution of the uncertainty for the

mass scale. The uncertainty in the width determination is estimated by changing the mass resolution by ± 1 MeV/ c^2 , and is found to be 1.2 MeV/ c^2 for the $\eta_c(1S)$. The uncertainties for the resonance mass and width coming from $|\Sigma p_t^*|$ and background shape are determined with the same method as that for the $\Gamma_{\gamma\gamma}\mathcal{B}$ measurement.

Taking the yield-weighted mean of squared uncertainty for the $\gamma\rho$ and $\eta\pi^+\pi^-$ modes combined in the fits, the total systematic uncertainties in the measurements of $\Gamma_{\gamma\gamma}\mathcal{B}$, mass and width for $\eta_c(1S)$ [$\eta_c(2S)$] are calculated by adding the individual mean uncertainties in quadrature.

TABLE II. Summary of systematic uncertainty contributions to the $\Gamma_{\gamma\gamma}\mathcal{B}$, mass and width for $\eta_c(1S)$, $\eta_c(2S)$ in the fit with $\gamma\rho$ and $\eta\pi^+\pi^-$ modes combined.

$\Delta(\Gamma_{\gamma\gamma}\mathcal{B})/(\Gamma_{\gamma\gamma}\mathcal{B})(\%)$		
Source	$\eta_c(1S)$	$\eta_c(2S)$
Trigger efficiency	0.9	1.0
π^\pm identification efficiency	1.7	2.1
$ \Sigma p_t^* $	1.5	9.8
Background shape	2.3	9.2
η -sdb and b_{any}	2.5	4.8
π^0 -veto	2.4	2.2
$\eta_c(2S)$ width error	—	8.8
η reconstruction efficiency	4.9	
Track reconstruction efficiency	5.5	
Run dependence	3	
Two-photon luminosity	5	
Total	10.6	19.5
ΔM (MeV/ c^2)		
Mass scale	2.1	2.6
$ \Sigma p_t^* $	0.1	1.1
Background shape	0.7	0.4
$\eta_c(2S)$ width error	—	0.1
Total	2.2	2.9
$\Delta\Gamma$ (MeV)		
Mass resolution	1.2	—
$ \Sigma p_t^* $	0.7	—
Background shape	2.1	—
Total	2.5	—

V. STUDY OF THE $\pi^+\pi^-$ INVARIANT MASS DISTRIBUTION

Figure 5(a) shows the $M_{\pi^+\pi^-}$ ($M_{\pi^+\pi^-, \text{sdb}}$) invariant mass distribution for the events selected within the $\eta_c(1S)$ signal window [2.90, 3.06] GeV/ c^2 (side-

band region of [2.60, 2.81] \cup [3.15, 3.36] GeV/ c^2) in the $\eta\pi\pi$ mode. We do not study the $\eta_c(1S)$ decay to $\eta'f_0(2080)$ in the $\gamma\rho$ mode because of the background induced by the broad $\rho(770)$ width. In addition to possible excesses at 980 MeV/ c^2 and 1270 MeV/ c^2 regions, an enhancement near 1960 MeV/ c^2 is observed in the $\eta_c(1S)$ signal window. No such excess near 1960 MeV/ c^2 is seen in the $\eta_c(1S)$ sideband region. We label it the $f_0(2080)$, with mass and spin to be given in this section. This structure, produced from $\eta_c(1S)$ decay, is observed for the first time.

We divide the $M_{\pi^+\pi^-}$ distribution into 40 bins of 45 MeV/ c^2 width from 0.3 to 2.1 GeV/ c^2 . The $\eta_c(1S)$ yields n_{tot} and $n_{s,i}$, $i = 1, \dots, 40$ in the signal window of 2.9 to 3.06 GeV/ c^2 are extracted by fitting the $\eta'\pi^+\pi^-$ invariant mass spectra for events in the entire range and in each of the 40 bins, respectively. The unbinned extended maximum likelihood fit is applied. The $\eta_c(1S)$ signal is described by the function f_s in Eq. (1) with the mass and width floating in the fit for the entire-range yield but fixed to the values determined from that fit when fitting in each of 40 bins. The background is modeled by the exponential of a third-order polynomial whose shape and normalization parameters float in the fit.

To account for the low statistics in each $M_{\pi^+\pi^-}$ bin, the background-component parameters are held in common for each group of four consecutive bins. The statistical uncertainties of both the signal and background parameters are effectively included in the determination of the $\eta_c(1S)$ yield in each bin. For bins 1 to 30, a mass region of 2.6 to 3.4 GeV/ c^2 for the $M_{\eta'\pi^+\pi^-}$ distribution is used. For bins 31 to 40, a restricted fitting mass region is used, with an upper bound of 3.4 GeV/ c^2 and a lower bound given by the sum of the η' nominal mass plus the mass value at the lower end of the bin, to account for the kinematic limit of the $\eta_c(1S)$ decay.

The $M_{\pi^+\pi^-}$ distribution of the fitted $\eta_c(1S)$ bin-by-bin yields, including the $\eta_c(1S)$ decays to both two-body and three-body final states, is shown in Fig. 5(b). A prominent peak near 1960 MeV/ c^2 and an expected structure at $f_0(980)$ from the $\eta_c(1S)$ decays are clearly seen.

A. Result of the $f_0(2080)$ fit

Because of the large width of $f_0(2080)$ and the kinematic limit of the $\pi^+\pi^-$ mass in $\eta_c(1S) \rightarrow \eta'f_0(2080) \rightarrow \eta'\pi^+\pi^-$ decay, the $f_0(2080)$ signal shape shows a steep cutoff around 2.05 GeV/ c^2 in the $M_{\pi^+\pi^-}$ distribution. The $f_0(2080)$ from $\eta_c(1S) \rightarrow \eta'f_0(2080)$ decay is described by a Breit-Wigner

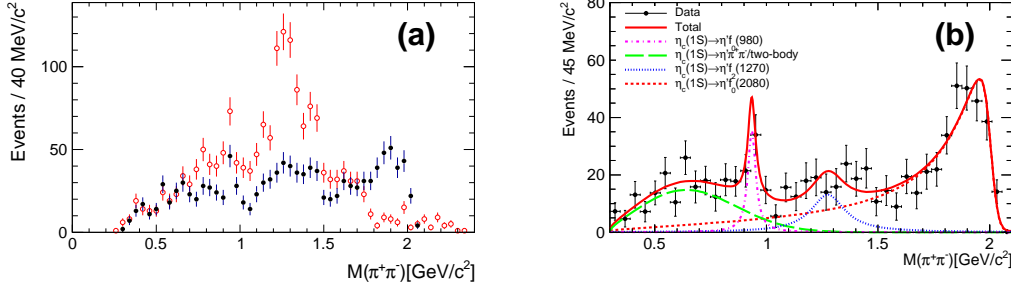


FIG. 5. (Color online) The $\pi^+\pi^-$ invariant mass distributions in the $\eta\pi\pi$ mode: (a) black dots (red circles) with error bars for the events selected within the $\eta_c(1S)$ signal window $[2.90, 3.06]$ GeV/c^2 (sideband region $[2.60, 2.81] \cup [3.15, 3.36]$ GeV/c^2); (b) with the $\eta_c(1S)$ signal yield n_s fitted in each bin (see the text). In (b), the black points with error bars are the bin-by-bin fitted yields, the red solid line is the composite fit to these data, the red dashed, blue dot and magenta dashed-dot lines are the composite-fit signals for the $f_0(2080)$, $f_2(1270)$ and $f_0(980)$, while the green long-dashed line is the background component b_1 from $\eta_c(1S) \rightarrow \eta'\pi^+\pi^-$ decays.

function (labeled as BW) with a mass-dependent width [34–36].

$$f_{\text{BW}}(m; m_0, \Gamma_0) = q(m, m') \times \frac{p(m)}{(m^2 - m_0^2)^2 + m_0^2 \Gamma_0^2 \left(\frac{p}{p_0}\right)^2 \left(\frac{m_0}{m}\right)^2}, \quad (4)$$

where the Blatt-Weisskopf barrier factor is $f_L = f_l = 1$ as the angular momenta are $L = 0$ for the $\eta_c(1S)$ and $l = 0$ for the $f_0(2080)$ [see later in this section]; the width is $\Gamma(m) = \Gamma_0(p/p_0)(m_0/m)$. Here, m and m' are reconstructed masses of the $f_0(2080)$ and $\eta_c(1S)$ in the candidate event; m_0 and Γ_0 are the $f_0(2080)$ mass and width parameters, respectively, to be fitted. In Eq. (4), $q = q(m, m')$ is the $f_0(2080)$ momentum in the $\eta_c(1S)$ rest frame, $p(m)$ is the π momentum in the $f_0(2080)$ rest frame, and $p_0 = p(m_0)$.

The quantities $p(m)$ and $q(m, m')$ in the original Blatt BW function play a role in describing the phase-space behavior of a daughter resonance with medium-size width from the decay of its parent resonance. Our study shows that an improved description for the decay of $f_0(2080)$, due to complications arising from the broad width of the $\eta_c(1S)$, is required. The improved Blatt-Weisskopf Breit-Wigner is written as

$$f'_{\text{BW}}(m; m_0, \Gamma_0) = f_q(m) \times \frac{p(m)}{(m^2 - m_0^2)^2 + m_0^2 \Gamma_0^2 \left(\frac{p}{p_0}\right)^2 \left(\frac{m_0}{m}\right)^2}, \quad (5)$$

where the variable $q(m, m')$ in Eq. (4) is replaced with its probability density function $f_q(m)$ derived according to well-known statistics relations [37]. The function

$$f_q(m) = \int_{m_l}^{m_h} q(m, m') f_{\text{BW}}(m'; M', \Gamma') dm' \quad (6)$$

is the $q(m, m')$ variable convolved with a relativistic Breit-Wigner function $f_{\text{BW}}(m'; M', \Gamma')$ for $\eta_c(1S)$ with its nominal mass M' and width Γ' fixed to the world-average values [33]. The improvement in the description of the $f_0(2080)$ signal is verified with an input-output check in MC from fitting the $f_0(2080)$ signal. Taking the kinematic limit into account, the integral interval for the $\eta_c(1S)$ mass m' is defined to be $[m_l, m_h] = [2.90, 3.06]$ GeV/c^2 if the $f_0(2080)$ mass m is less than $(2.90 - m_{\eta'})$, and $[m_l, m_h] = [m + m_{\eta'}, 3.06]$ GeV/c^2 otherwise.

A composite χ^2 -fit to the bin-by-bin $\eta_c(1S)$ yields as a function of $M_{\pi^+\pi^-}$ is performed to extract the $f_0(980)$, $f_2(1270)$ and $f_0(2080)$ components. In this fit, the $f_0(980)$ and $f_2(1270)$ yields are floating while the respective shape parameters are fixed to the result $[M_{f_0} = (934.9 \pm 8.6) \text{ MeV}/c^2$ and $\Gamma_{f_0} = (42 \pm 17) \text{ MeV}]$ of the fit to the $M_{\pi^+\pi^-, \text{sdb}}$ distribution and to PDG [33]; the $f_0(2080)$ mass, width and yield float. The b_1 component captures the η_c decays to three-body $\eta'\pi^+\pi^-$ and other two-body final states, and is described by a second-order threshold function [38] whose area and shape float in the fit.

The fit results for the $f_0(980)$, $f_2(1270)$ and $f_0(2080)$ components are shown in Fig. 5(b). The $f_0(980)$ and $f_2(1270)$ yields are $n_{f_0} = 49 \pm 17$ and $n_{f_2} = 77^{+28}_{-29}$ with statistical significances of 3.1σ and 2.6σ , respectively. The $f_0(2080)$ yield, mass and

width are determined to be $n_{f_0} = 451^{+43}_{-41}$ with a statistical significance of 20σ , $M = (2083^{+63}_{-66})$ MeV/ c^2 and $\Gamma = (178^{+60}_{-178})$ MeV. Under the assumption of an equal rising rate of the two efficiency curves for the $\eta_c(1S)$ decays to $\eta'\pi^+\pi^-$ and $\eta'f_0(2080)$, the product of the two-photon decay width and branching fraction for the $\eta_c(1S)$ decay to $\eta'f_0(2080)$ is $\Gamma_{\gamma\gamma}\mathcal{B}[\eta_c(1S) \rightarrow \eta'f_0(2080)] = (41.5^{+4.0}_{-3.8})$ eV. The upper limit of the product for $\eta_c(1S)$ decays to $\eta'f_0(980)$ is $\Gamma_{\gamma\gamma}\mathcal{B}[\eta_c(1S) \rightarrow \eta'f_0(980)] < 5.6$ eV at 95% C.L.

Figure 6 shows the distribution of $\cos\theta_{\text{hel}}$ for the $f_0(2080)$ candidate events, which are extracted by fitting the $f_0(2080)$ signal in each angular bin, together with MC expectations for $J^{PC} = 0^{++}$ and 2^{++} . Here, θ_{hel} is the $f_0(2080)$ helicity angle, *i.e.*, the angle between the pion momentum and the direction of the $\gamma\gamma$ c.m. system in the $\pi^+\pi^-$ rest frame. The χ^2/N_{dof} values from fitting the angular distribution with a shape fixed to that obtained from MC are 1.7 for $J^{PC} = 0^{++}$ and 14.8 for 2^{++} . We utilize the method previously deployed by LHCb and Belle [39, 40] to calculate the exclusion level of the $J^{PC} = 2^{++}$ hypothesis for the $f_0(2080)$ signal. Two sets of pseudoexperiments, for each J^{PC} hypothesis (0^{++} , 2^{++}), containing 1000 angular distributions, are generated with their shapes determined from the corresponding MC distributions. These angular distributions, each having the same yields as for the fitted $f_0(2080)$ signal in data, are fitted with the $J^{PC} = 2^{++}$ and the 0^{++} signal-MC shapes; the likelihood values of the fits are denoted as $\mathcal{L}_{2^{++}}$ and $\mathcal{L}_{0^{++}}$, respectively. The resulting distribution of $\Delta(-2\ln\mathcal{L}) = -2(\ln\mathcal{L}_{2^{++}} - \ln\mathcal{L}_{0^{++}})$ is fitted to an asymmetric Gaussian function. The exclusion level is characterized by the p -value, which is the integral of the fitted asymmetric Gaussian function of $J^{PC} = 2^{++}$ normalized to 1 from the value of $\Delta(-2\ln\mathcal{L})$ in the fit to positive infinity. The 0^{++} hypothesis is favored over the 2^{++} hypotheses at the exclusion level of 11σ .

B. Systematic uncertainties

We generate MC events for $e^+e^- \rightarrow e^+e^-\eta_c(1S)$ two-photon production with $\eta_c(1S) \rightarrow \eta'f_0(2080)$, $f_0(2080) \rightarrow \pi^+\pi^-$ decay. The invariant-mass distribution of the $f_0(2080)$ is sampled with the improved Blatt BW function in Eq. (5), which is then used to describe the $M_{\pi^+\pi^-}$ distribution for the $f_0(2080)$ signal in the fit. Differences in the $f_0(2080)$ mass and width between the input and fitted values are calculated to be 7 MeV/ c^2 and 23 MeV, respectively, which are treated as uncertainties caused by the fit

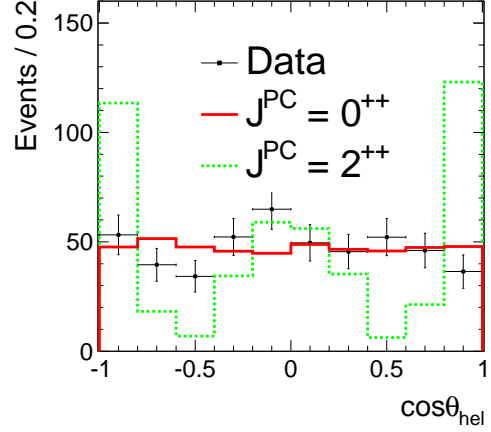


FIG. 6. (Color online) The distribution of the cosine of the helicity angle for the $\pi^+\pi^-$ pair in the data (black dots with error bars). The red solid and dashed green lines are the MC expectations for $J^{PC} = 0^{++}$ scalar and 2^{++} tensor, respectively.

bias. Uncertainties coming from the fit range and the $\eta_c(1S)$ signal window are determined by changing these ranges. The effect on the $f_0(2080)$ parameters with and without $f_2(1270)$ in the fit are determined and used as systematic errors. The uncertainty in the b_1 background shape is estimated by a comparison of the fitted parameters when using third-order threshold function. The systematic uncertainties in the measurement of the $f_0(2080)$ mass, width and product $\Gamma_{\gamma\gamma}\mathcal{B}$ are summarized in Table III.

VI. MEASUREMENTS OF THE CROSS SECTIONS

We utilize the data sample selected in the $\eta\pi\pi$ mode to measure the non-resonant production of $\eta'\pi^+\pi^-$ final states via two-photon collisions. The cross section of $e^+e^- \rightarrow e^+e^-h$ production is expressed as

$$\sigma_{e^+e^- \rightarrow e^+e^-h} = \int \sigma_{\gamma\gamma \rightarrow h}(W, |\cos\theta^*|) \times \frac{dL_{\gamma\gamma}(W)}{dW} dW d|\cos\theta^*|, \quad (7)$$

where h denotes one of two hadronic final states: $\eta'\pi^+\pi^-$ or $\eta'f_2(1270)$. Here, θ^* is the angle between the η' momentum and the beam direction in the $\gamma\gamma$ rest frame.

TABLE III. Summary of systematic uncertainty contributions to the $f_0(2080)$ mass, width and product $\Gamma_{\gamma\gamma}\mathcal{B}$.

Source	ΔM (MeV/ c^2)	$\Delta\Gamma$ (MeV)	$\Delta(\Gamma_{\gamma\gamma}\mathcal{B})/(\Gamma_{\gamma\gamma}\mathcal{B})(\%)$
Fit bias	7	23	—
Fit range	3	3	0
$M(\eta_c(1S))$ window	-	-	6
With and without $f_2(1270)$	30	49	4
Change of b_1 function	8	11	1
$\eta_c(1S)$ candidate selection	-	-	11
Total	32	55	13

The differential cross section in one W and $|\cos\theta^*|$ two-dimensional (2D) bin is estimated with the formula

$$\frac{d\sigma_{\gamma\gamma\rightarrow h}(W, \cos\theta^*)}{d|\cos\theta^*|} = \frac{\Delta N(W, \cos\theta^*)/\epsilon(W, \cos\theta^*)}{L_{\text{int}} \frac{dL_{\gamma\gamma}(W)}{dW} \Delta W \Delta|\cos\theta^*|}, \quad (8)$$

where the yield ΔN is extracted by fitting the $|\Sigma p_t^*|$ ($M(\pi^+\pi^-)$) distribution in a data subsample sliced in each 2D bin for the $\gamma\gamma \rightarrow \eta'\pi^+\pi^-$ [$\gamma\gamma \rightarrow \eta'f_2(1270)$] production. The efficiency $\epsilon(W, \cos\theta^*)$ is evaluated using MC events for each 2D bin.

The W -dependent cross sections of $\gamma\gamma \rightarrow h$ are obtained by a summation over $|\cos\theta^*|$ bins as

$$\sigma_{\gamma\gamma\rightarrow h}(W) = \sum_{\Delta|\cos\theta^*|} \frac{d\sigma_{\gamma\gamma\rightarrow h}(W, \cos\theta^*)}{d|\cos\theta^*|} \Delta|\cos\theta^*|. \quad (9)$$

A. Cross sections of $\gamma\gamma \rightarrow \eta'\pi^+\pi^-$ (including $\eta'f_2(1270)$)

We divide the W distribution between 1.40 and 3.80 GeV into 35 bins and the $|\cos\theta^*|$ distribution into 10 and 5 bins for the W regions of 1.40 to 2.66 GeV and 2.66 to 3.80 GeV, respectively. The defined bin size and total number of bins in W and $|\cos\theta^*|$ are listed in the Table IV. Detection efficiencies as a function of W and $|\cos\theta^*|$ are shown in Fig. 7. The yield ΔN in Eq. (8) is extracted by fitting the $|\Sigma p_t^*|$ distribution in data for each 2D bin. For the fit, the signal shape in MC is fixed, the η' - sdb background in data is normalized and fixed, and the b_{any} background is described by a third-order polynomial with

its constant term fixed at 0 and the other parameters floating.

TABLE IV. Defined bin size and total number of bins in W and $|\cos\theta^*|$ in individual W ranges.

W [GeV]	$\Delta W \times N_{\text{bins}}$ [GeV]	$\Delta \cos\theta^* \times N_{\text{bins}}$
1.40 – 1.66	0.26×1	0.1×10
1.66 – 1.82	0.08×2	0.1×10
1.82 – 2.66	0.04×21	0.1×10
2.66 – 3.08	0.06×7	0.2×5
3.08 – 3.40	0.16×2	0.2×5
3.40 – 3.80	0.20×2	0.2×5

A background arising from $\eta' \rightarrow \gamma\rho$ decays in the candidate events of the $\eta\pi\pi$ mode is studied using the MC sample. One photon and four charged-pion tracks in the MC event, produced for the $\gamma\rho$ mode, plus a fake photon, is wrongly chosen as an $\eta'\pi^+\pi^-$ combinatorial candidate for the $\eta\pi\pi$ mode. Here, the fake photon with low momentum is a neutral track composed of background hits or hit clusters split from charged pion tracks in the ECL. This appears as a background component because of the additional fake photon in the event; it is estimated using the pre-measured cross section for $\gamma\gamma \rightarrow \eta'\pi^+\pi^-$ in data for the $\eta\pi\pi$ mode and is found to be small. The measured cross section for $\gamma\gamma \rightarrow \eta'\pi^+\pi^-$ for the $\eta\pi\pi$ mode after subtraction of this small contamination is shown in Fig. 8.

B. Result for the $\gamma\gamma \rightarrow \eta'f_2(1270)$ cross section measurement

To calculate the cross section for the $\gamma\gamma \rightarrow \eta'f_2(1270)$ production, we divide W into 16 bins from 2.26 to 3.80 GeV, and $|\cos\theta^*|$ into 10 and 5 bins ($0 < |\cos\theta^*| < 1$) for the regions of $W \in [2.26, 2.62)$

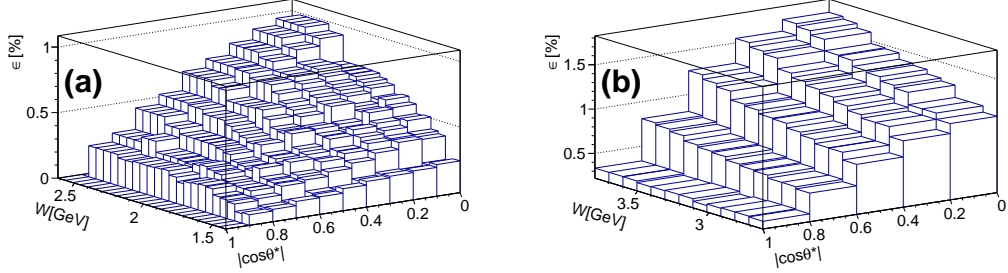


FIG. 7. Detection efficiency ϵ as function of W and $|\cos\theta^*|$ for $\gamma\gamma \rightarrow \eta'\pi^+\pi^-$ with $\eta\pi^+\pi^-$ mode in the regions of (a) $W \in [1.40, 2.66]$ GeV and (b) $W \in [2.66, 3.80]$ GeV.

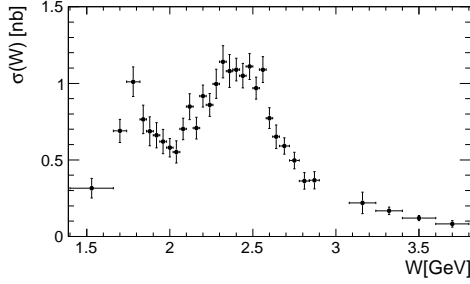


FIG. 8. Measured cross section of $\gamma\gamma \rightarrow \eta'\pi^+\pi^-$ (including $\eta'f_2(1270)$) for the $\eta\pi\pi$ mode.

GeV and $[2.62, 3.80]$ GeV, respectively. The efficiency ϵ in each 2D bin, evaluated using signal MC events for $\gamma\gamma \rightarrow \eta'f_2(1270)$ with phase-space distribution, is shown in Fig. 9.

The yield ΔN of $f_2(1270)$ in Eq. (8) is extracted by fitting the invariant mass spectrum of $\pi^+\pi^-$ for the $f_2(1270)$ signal using the data subsample in each 2D bin. A broad $f_2(1270)$ signal in the W region from 2.26 to 2.62 GeV near threshold is described by a D -wave Breit-Wigner function

$$f_{\text{BW}} = \frac{1}{(W^2 - M^2)^2 M^2 + M^2 \Gamma^2} q p^5, \quad (10)$$

where M and Γ are the $f_2(1270)$ mass and width. The q and p momentum variables are, respectively, of the $f_2(1270)$ in the $\gamma\gamma$ rest frame and of the π meson from the $f_2(1270)$ decay in the $f_2(1270)$ rest frame. In the fits, Γ is fixed to the world-average value, and M is fixed to the value extracted from fitting the $\pi^+\pi^-$ invariant mass spectrum for the $f_2(1270)$ using events in the full range of W ($|\cos\theta^*| < 1$). The

$f_2(1270)$ signal in the W region above 2.62 GeV is described by a normal Breit-Wigner function with both M and Γ fixed to the world-average values. We fix the fraction of the η' - sdb background in the fits. The combinatorial background, including non- $f_2(1270)$ and b_{any} events, is described by a fourth-order polynomial with its parameters fixed to the values extracted from $f_2(1270)$ fit for each W bin.

TABLE V. Measured cross sections as a function of W within $|\cos\theta^*| < 1$ for $\gamma\gamma \rightarrow \eta'f_2(1270)$ in the $\eta\pi\pi$ mode. The first error is statistical and the second is systematic.

W (GeV)	$\sigma(\gamma\gamma \rightarrow \eta'f_2(1270))$ (nb)
2.26 – 2.30	$0.58 \pm 0.05 \pm 0.11$
2.30 – 2.34	$0.58 \pm 0.05 \pm 0.11$
2.34 – 2.38	$0.495 \pm 0.059 \pm 0.091$
2.38 – 2.42	$0.457 \pm 0.053 \pm 0.087$
2.42 – 2.46	$0.511 \pm 0.054 \pm 0.098$
2.46 – 2.50	$0.407 \pm 0.075 \pm 0.086$
2.50 – 2.54	$0.512 \pm 0.061 \pm 0.091$
2.54 – 2.58	$0.430 \pm 0.056 \pm 0.078$
2.58 – 2.62	$0.311 \pm 0.059 \pm 0.063$
2.62 – 2.66	$0.348 \pm 0.060 \pm 0.063$
2.66 – 2.72	$0.302 \pm 0.048 \pm 0.058$
2.72 – 2.78	$0.317 \pm 0.049 \pm 0.053$
2.78 – 2.84	$0.220 \pm 0.045 \pm 0.037$
2.84 – 2.90	$0.290 \pm 0.048 \pm 0.051$
2.90 – 3.06	$0.208 \pm 0.031 \pm 0.043$
3.06 – 3.80	$0.080 \pm 0.011 \pm 0.019$

The W -dependent cross section for $\gamma\gamma \rightarrow \eta'f_2(1270)$ in the $\eta\pi\pi$ mode, calculated with Eq. (8), is shown in Fig. 10 and listed in Table V. The differential cross sections in $|\cos\theta^*|$, averaged over W bins, in the three ranges $W \in [2.26, 2.50], [2.50, 2.62], [2.62, 3.80]$ GeV, are

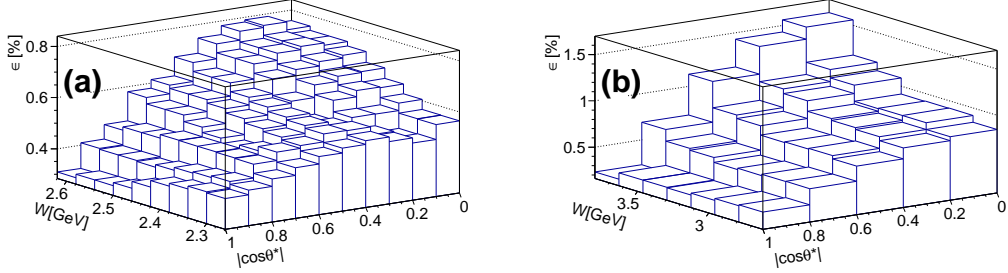


FIG. 9. Detection efficiency ϵ as function of W and $|\cos\theta^*|$ for $\gamma\gamma \rightarrow \eta' f_2(1270)$ in the $\eta\pi\pi$ mode in the W ranges of (a) [2.26, 2.62] GeV and (b) [2.62, 3.80] GeV.

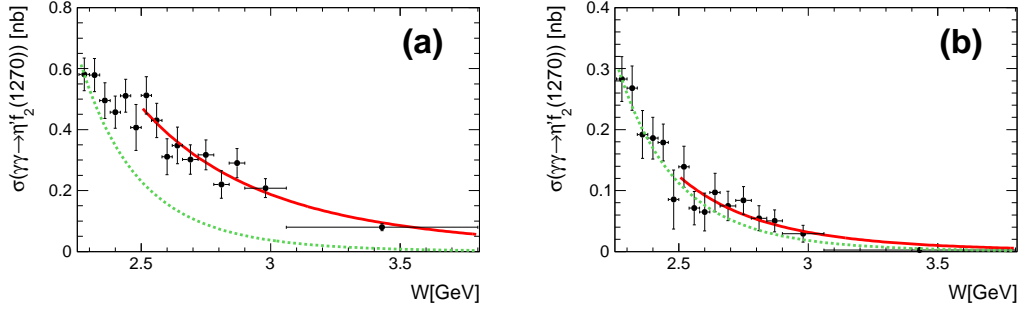


FIG. 10. (Color online) Measured cross sections for $\gamma\gamma \rightarrow \eta' f_2(1270)$. The black dots with statistical error bars are the data within (a) $|\cos\theta^*| < 1$ and (b) $|\cos\theta^*| < 0.6$. The red solid lines are fitted curves with the W -power index $n = 5.1 \pm 1.0$ and $n = 7.5 \pm 2.0$, respectively, assuming a W dependence of $1/W^n$. The green dashed line corresponds to the leading-term QCD prediction for neutral meson pairs ($n = 10$).

given in Fig. 11.

We assume that the W and θ^* dependencies of the differential cross section follow the power law $\sigma \propto 1/W^n \cdot \sin^\alpha\theta^*$, which is the same as that for pseudoscalar meson pairs in the Belle data and the QCD predictions [22]. In a fit to the measured cross sections for $\gamma\gamma \rightarrow \eta' f_2(1270)$ in the range of $W \in [2.5, 3.8]$ GeV, the resulting W power-law exponent is $n = 7.7 \pm 1.5$ (7.5 ± 2.0) for $|\cos\theta^*| \in [0.0, 0.8]$ ($\in [0.0, 0.6]$). The differential cross sections in $|\cos\theta^*|$ show an ascending trend in all three W ranges, and its rate of increase is greater for events in the larger W ranges. The complicated behavior for the angular dependence of the cross sections is seen in the range of $W < 2.50$ GeV with markedly lower power for $\sin\theta^*$ of $\alpha < 4$, while it tends to match with the power law for the ranges of $W \in [2.50, 2.62]$ and $[2.62, 3.80]$ GeV.

C. Result for the $\gamma\gamma \rightarrow \eta' \pi^+ \pi^-$ (excluding $\eta' f_2(1270)$) cross sections

In the left plot of Fig. 12, the measured W -dependent cross sections of $\gamma\gamma \rightarrow \eta' f_2(1270)$ and $\gamma\gamma \rightarrow \eta' \pi^+ \pi^-$ [including $\eta' f_2(1270)$] production are shown. The former is obtained by fitting the $\pi^+ \pi^-$ invariant mass spectrum for the $f_2(1270)$ signal and the latter is extracted in fitting the $|\Sigma p_t^*|$ distribution for the $\eta' \pi^+ \pi^-$ signal. Taking the difference between the two yields in each 2D bin in data as input, the cross sections of $\gamma\gamma \rightarrow \eta' \pi^+ \pi^-$ production without the $\eta' f_2(1270)$ contribution for the $\eta\pi\pi$ mode are calculated and shown in the right plot of Fig. 12 and summarized in Table VI. Two peaking structures are evident. The one around 1.8 GeV likely arises from the $\eta(1760)$ and $X(1835)$ decays to $\eta' \pi^+ \pi^-$ [11] and the other around 2.15 GeV is possibly due to $\gamma\gamma \rightarrow X(2100) \rightarrow \eta' f_0(980)$ production. The $\eta_c(1S)$ contribution near 2.98 GeV has

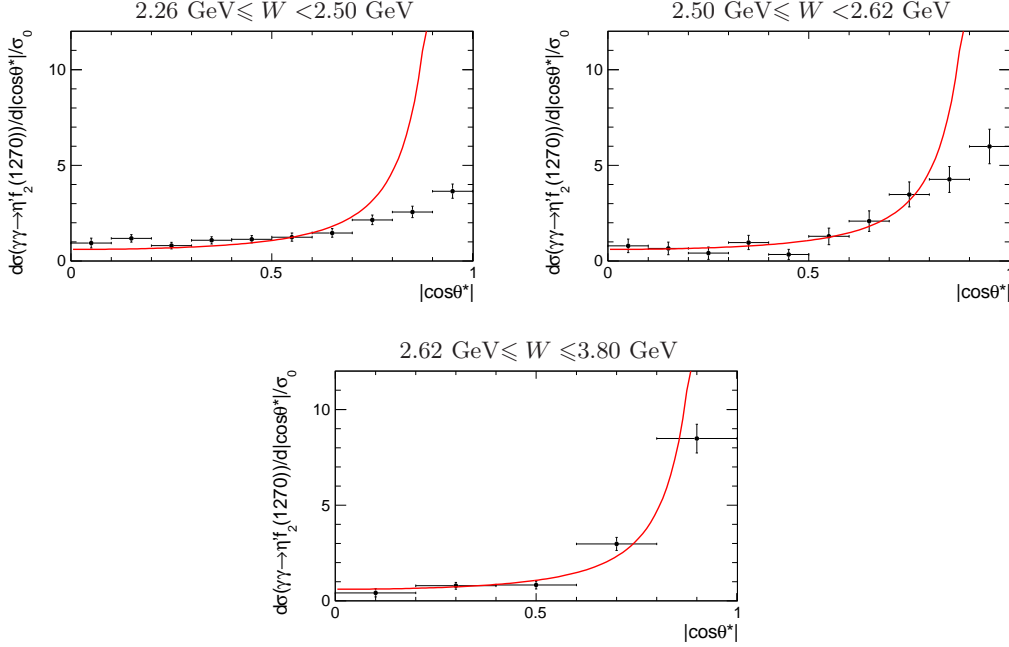


Fig 11. (Color online) Cross sections of $\gamma\gamma \rightarrow \eta' f_2(1270)$ in $|\cos\theta^*|$ in three W regions from 2.26 to 3.80 GeV. The normalizer σ_0 is the total cross section in the $|\cos\theta^*| < 0.8$ region. The black solid points are the data with statistical errors. The red solid line, normalized to the data in the same angular range follows a $1/\sin^4\theta^*$ behavior.

been subtracted. A larger data sample is necessary in order to understand these two structures in more detail.

The differential cross section in $|\cos\theta^*|$ for $\gamma\gamma \rightarrow \eta'\pi^+\pi^-$ production after subtracting both contributions from $\gamma\gamma \rightarrow \eta' f_2(1270)$ in the W region above 2.26 GeV and $\eta_c(1S)$ in the region of $W \in [2.62, 3.06]$ GeV is shown in Fig. 13. Nearly flat distributions of the cross sections in the three regions of $W \in [2.26, 2.50]$, $[2.50, 2.62]$ and $[2.62, 3.06]$ GeV are consistent with the expectations from three-body final-state production via two-photon collisions. Both the peaking structures [$\gamma\gamma \rightarrow \eta(1760)$ or $X(1835) \rightarrow \eta'\pi^+\pi^-$ and $\gamma\gamma \rightarrow X(2100) \rightarrow \eta' f_0(980) \rightarrow \eta'\pi^+\pi^-$] follow a uniform angular distribution; thus, there is no distortion with or without their contribution in the resulting angular distribution in Fig. 13.

D. Systematic uncertainty

Systematic uncertainties arising from the pion identification, π^0 -veto and η' - sdb background in measurements of the cross sections for both $\gamma\gamma \rightarrow \eta'\pi^+\pi^-$ and $\gamma\gamma \rightarrow \eta' f_2(1270)$ production are esti-

mated in each 2D bin, using a method similar to that in the determination of the product of two-photon width and branching fraction for the final state, $\Gamma_{\gamma\gamma}\mathcal{B}$. Uncertainty in the trigger efficiency is calculated to be 1.2–6.7% for the $\eta\pi\pi$ mode. The uncertainty in the determination of the b_{any} background shape is estimated by changing each parameter by $\pm 1\sigma$ in the fit, and the difference in yields with and without this change in each parameter, added in quadrature, is taken as its contribution to the systematic uncertainty. We study the non- η' events with the same final state of $\gamma\gamma \rightarrow \gamma\pi\pi\pi\pi$ in MC. We see that these non- η' events with a wrong combination of $\gamma\pi\pi$, surviving the $\eta'\pi\pi$ selection criteria, have a peaking feature in the $|\Sigma p_t^*|$ distribution in the η' signal window. The contribution from non- η' is regarded as a lower systematic uncertainty of the cross section. The systematic uncertainties in the measurements of the cross sections are summarized in Table VII.

VII. SUMMARY AND DISCUSSIONS

The $\eta_c(1S)$, $\eta_c(2S)$, and non-resonant production of the $\eta'\pi^+\pi^-$ final state via two-photon collisions

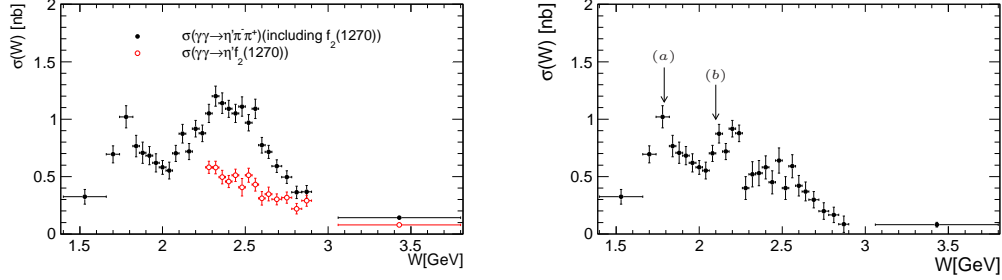


Fig 12. (Color online) Left panel: cross sections of $\gamma\gamma \rightarrow \eta'\pi^+\pi^-$ [including $\eta'f_2(1270)$] (black solid dots) and $\gamma\gamma \rightarrow \eta'f_2(1270)$ (red open dots). Right panel: cross sections of $\gamma\gamma \rightarrow \eta'\pi^+\pi^-$ [excluding $\gamma\gamma \rightarrow \eta'f_2(1270)$] in the W range above 2.26 GeV. The structure (a) near 1.8 GeV arises from $X(1835)$ and $\eta(1760)$; the structure (b) near 2.1 GeV is perhaps from $\gamma\gamma \rightarrow \eta'f_0(980)$ production. In both panels, the error bars are statistical.

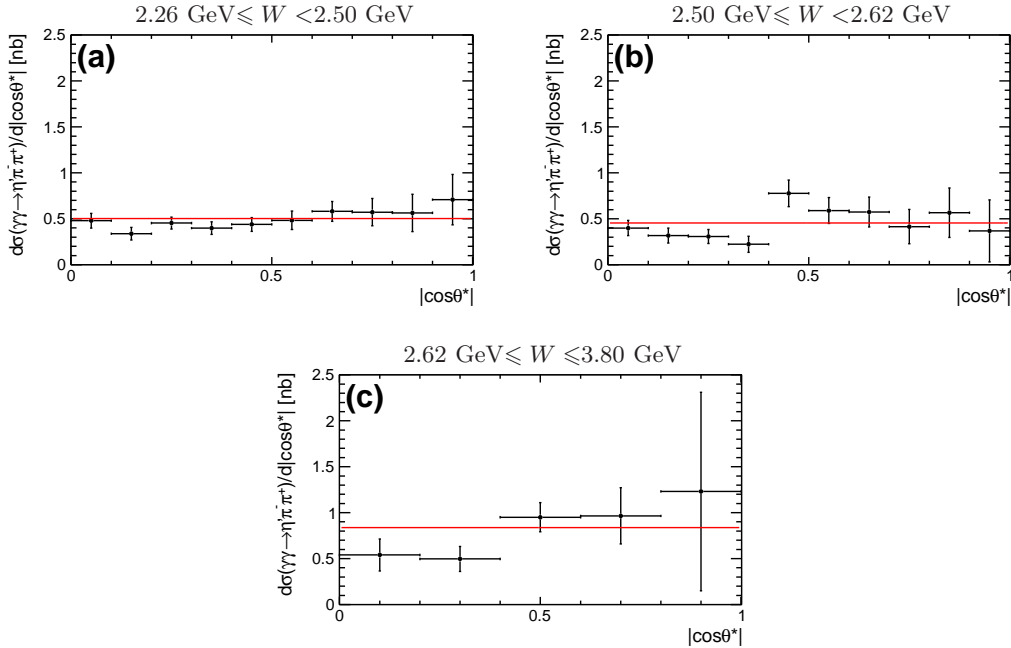


FIG. 13. (Color online) Differential cross sections of $\gamma\gamma \rightarrow \eta'\pi^+\pi^-$ [excluding $\eta'f_2(1270)$] in $|\cos\theta^*|$ in three W regions from 2.26 to 3.80 GeV. The red solid line is a uniform distribution normalized to the data. In all panels, the error bars are statistical.

are measured. The results for the yields, masses, and widths, as well as the product decay widths are summarized in Table I for the $\eta_c(1S)$ and $\eta_c(2S)$. The differential cross sections for the non-resonant states of two-body $\eta'f_2(1270)$ with $f_2(1270) \rightarrow \pi^+\pi^-$ and three-body $\eta'\pi^+\pi^-$ [excluding $\eta'f_2(1270)$] in the $\eta\pi\pi$ mode are shown in Tables V and VI and Figs. 10–13.

The $\eta_c(1S)$ mass and width are measured to be $M = (2984.6 \pm 0.7 \pm 2.2)$ MeV/ c^2 and

$\Gamma = (30.8^{+2.3}_{-2.2} \pm 2.5)$ MeV, and are consistent with the world-average values [33]. The directly measured product of the two-photon width and branching fraction for $\eta_c(1S)$ decay to $\eta'\pi^+\pi^-$ is determined to be $\Gamma_{\gamma\gamma}\mathcal{B}(\eta_c(1S) \rightarrow \eta'\pi^+\pi^-) = (65.4 \pm 2.6 \pm 6.9)$ eV. By employing the full $\Upsilon(4S)$ and $\Upsilon(5S)$ data samples (941 fb^{-1}) and an additional decay mode for the $\eta' \rightarrow \gamma\rho$, the results for the $\eta_c(1S)$ mass, width and product of its decay width in this measurement are

TABLE VI. Measured cross sections for $\gamma\gamma \rightarrow \eta'\pi^+\pi^-$ after subtracting contributions from $\gamma\gamma \rightarrow \eta'f_2(1270)$ in the W region above 2.26 GeV and $\eta_c(1S)$ in the W region of [2.62,3.06] GeV. The first error is statistical and the second is systematic.

$W(\text{GeV})$	$\sigma(\gamma\gamma \rightarrow \eta'\pi^+\pi^-) \text{ (nb)}$	$W(\text{GeV})$	$\sigma(\gamma\gamma \rightarrow \eta'\pi^+\pi^-) \text{ (nb)}$
1.40 – 1.66	$0.315 \pm 0.064^{+0.046}_{-0.046}$	2.30 – 2.34	$0.52 \pm 0.11^{+0.10}_{-0.10}$
1.66 – 1.74	$0.689 \pm 0.074^{+0.084}_{-0.088}$	2.34 – 2.38	$0.53 \pm 0.11^{+0.10}_{-0.10}$
1.74 – 1.82	$1.01 \pm 0.10^{+0.11}_{-0.17}$	2.38 – 2.42	$0.58 \pm 0.10^{+0.11}_{-0.11}$
1.82 – 1.86	$0.77 \pm 0.09^{+0.09}_{-0.11}$	2.42 – 2.46	$0.45 \pm 0.10^{+0.09}_{-0.09}$
1.86 – 1.90	$0.69 \pm 0.09^{+0.08}_{-0.10}$	2.46 – 2.50	$0.64 \pm 0.11^{+0.14}_{-0.14}$
1.90 – 1.94	$0.661 \pm 0.082^{+0.075}_{-0.091}$	2.50 – 2.54	$0.40 \pm 0.10^{+0.07}_{-0.08}$
1.94 – 1.98	$0.62 \pm 0.08^{+0.07}_{-0.12}$	2.54 – 2.58	$0.59 \pm 0.10^{+0.11}_{-0.11}$
1.98 – 2.02	$0.58 \pm 0.060^{+0.065}_{-0.082}$	2.58 – 2.62	$0.42 \pm 0.09^{+0.09}_{-0.09}$
2.02 – 2.06	$0.552 \pm 0.072^{+0.062}_{-0.094}$	2.62 – 2.66	$0.37 \pm 0.08^{+0.07}_{-0.07}$
2.06 – 2.10	$0.70 \pm 0.07^{+0.08}_{-0.17}$	2.66 – 2.72	$0.30 \pm 0.07^{+0.06}_{-0.06}$
2.10 – 2.14	$0.85 \pm 0.08^{+0.09}_{-0.16}$	2.72 – 2.78	$0.20 \pm 0.07^{+0.03}_{-0.04}$
2.14 – 2.18	$0.71 \pm 0.07^{+0.08}_{-0.12}$	2.78 – 2.84	$0.17 \pm 0.07^{+0.03}_{-0.03}$
2.18 – 2.22	$0.92 \pm 0.07^{+0.10}_{-0.11}$	2.84 – 2.90	$0.085 \pm 0.071^{+0.015}_{-0.015}$
2.22 – 2.26	$0.86 \pm 0.07^{+0.10}_{-0.11}$	3.06 – 3.80	$0.081 \pm 0.021^{+0.021}_{-0.022}$
2.26 – 2.30	$0.40 \pm 0.10^{+0.08}_{-0.08}$		

TABLE VII. Summary of systematic uncertainties in the differential cross section measurement.

Source	$\eta'\pi\pi$ (%)	$\eta'f_2(1270)$ (%)
Trigger efficiency	1.2-6.7	1.2-1.4
Background shape	0.6-6.5	12-21
η' - sdb and b_{any}	0.6-6.6	1.6-2.1
π^0 -veto	2.7-4.4	2.9-3.7
π^\pm identification efficiency	0.6-1.9	0.8-1.8
non- η'	2.0-21	–
η reconstruction efficiency		4.9
Track reconstruction efficiency		5.5
Two-photon luminosity		5
Run dependence		3

obtained with improved statistical errors, and thus supersede our previous measurement using a 673 fb⁻¹ data sample [11]. With the world-average value of $\Gamma_{\gamma\gamma}(\eta_c(1S)) = (5.1 \pm 0.4) \text{ keV}$ [33] as input, the branching fraction is calculated to be $\mathcal{B}(\eta_c(1S) \rightarrow \eta'\pi^+\pi^-) = [12.8 \pm 0.5(\text{stat.}) \pm 1.4(\text{syst.}) \pm 1.0(\text{PDG})] \times 10^{-3}$, where the third error is due to the $\eta_c(1S)$ two-photon decay width.

A new decay mode for the $\eta_c(1S) \rightarrow \eta'f_0(2080)$ with $f_0(2080) \rightarrow \pi^+\pi^-$ is observed with a statistical significance of 20σ . The $f_0(2080)$ mass and width are determined to be $M = [2083^{+63}_{-66}(\text{stat.}) \pm 32(\text{syst.})]$

MeV/ c^2 and $\Gamma = (178^{+60}_{-178} \pm 55) \text{ MeV}$. The product of the two-photon decay width and branching fraction for the $\eta_c(1S)$ decay to $\eta'f_0(2080)$ is calculated to be $\Gamma_{\gamma\gamma}\mathcal{B}[\eta_c(1S) \rightarrow \eta'f_0(2080)] = [41.5^{+4.0}_{-3.8}(\text{stat.}) \pm 5.4(\text{syst.})] \text{ eV}$. Using the result $\Gamma_{\gamma\gamma}\mathcal{B}(\eta_c(1S) \rightarrow \eta'\pi^+\pi^-) = (65.4 \pm 2.6 \pm 6.9) \text{ eV}$, we obtain the branching-fraction ratio

$$\mathcal{R}_{f_0} = \frac{\mathcal{B}(\eta_c(1S) \rightarrow \eta'f_0(2080))}{\mathcal{B}(\eta_c(1S) \rightarrow \eta'\pi^+\pi^- (\text{incl. } f_0(2080)))} \quad (11)$$

of $(63.5^{+6.6}_{-6.3} \pm 4.8)\%$; the systematic uncertainty of the $\eta_c(1S)$ candidate selection cancels in the ratio. Using our measurement of $\cos\theta_{hel}$, we find that the assignment of $J^{PC} = 0^{++}$ with $\chi^2/N_{\text{dof}} = 1.7$ is favored for the $f_0(2080)$ while the 2^{++} hypotheses is excluded at the level of 11σ . The measured values of the $f_0(2080)$ mass, width and J^{PC} are consistent with that for the scalar meson $f_0(2100)$ observed previously but not yet well established [33]. The $f_0(2080)$ properties, as well as its nature, needs to be explored further with more data.

We also report the first observation of $\eta_c(2S) \rightarrow \eta'\pi^+\pi^-$, with a significance of 5.5σ including the systematic error. We measure the mass of the $\eta_c(2S)$ to be $M = (3635.1 \pm 3.7 \pm 2.9) \text{ MeV}/c^2$, which is consistent with the world-average value [33], and the product of two-photon width and branching fraction to $\eta'\pi^+\pi^-$ to be $\Gamma_{\gamma\gamma}\mathcal{B}(\eta_c(2S) \rightarrow \eta'\pi^+\pi^-) = (5.6^{+1.2}_{-1.1} \pm 1.1) \text{ eV}$.

TABLE VIII. Comparison of the $\Gamma_{\gamma\gamma}\mathcal{B}$ for $\eta_c(1S)$ and $\eta_c(2S)$ decays by CLEO, Belle, and BaBar, along with the ratio $\mathcal{R}(\eta_c(2S)/\eta_c(1S)) = (\Gamma_{\gamma\gamma}(\eta_c(2S))\mathcal{B}(\eta_c(2S)))/(\Gamma_{\gamma\gamma}(\eta_c(1S))\mathcal{B}(\eta_c(1S)))$. The two-photon decay width $\Gamma_{\gamma\gamma}(\eta_c(2S))$ is estimated using the world-average value of $\Gamma_{\gamma\gamma}(\eta_c(1S)) = (5.1 \pm 0.4)$ keV as input under the assumption of equal \mathcal{B} for $\eta_c(1S)$ and $\eta_c(2S)$ decays.

Final state	$\Gamma_{\gamma\gamma}\mathcal{B}$ for $\eta_c(1S)$ (eV)	$\Gamma_{\gamma\gamma}\mathcal{B}$ for $\eta_c(2S)$ (eV)	$\mathcal{R}(\eta_c(2S)/\eta_c(1S))$ ($\times 10^{-2}$)	$\Gamma_{\gamma\gamma}(\eta_c(2S))$ (keV)	Reference
$K_S^0 K^+ \pi^-$	—	—	$18 \pm 5 \pm 2$	0.92 ± 0.28	[9] CLEO 2004
$K \bar{K} \pi$	$386 \pm 8 \pm 21$	$41 \pm 4 \pm 6$	10.6 ± 2.0	0.54 ± 0.11	[6] BaBar 2011
$\eta' \pi^+ \pi^-$	$65.4 \pm 2.6 \pm 6.9$	$5.6 \pm 1.2 \pm 1.1$	8.6 ± 2.6	0.44 ± 0.13	This, Belle
QCD				$1.8 - 5.7$	[12–17] 1992 - 2005
					[41] 2008

In fact, the ratio of the two products of two-photon decay width and branching fraction for the $\eta_c(1S)$ and $\eta_c(2S)$,

$$\mathcal{R} = \frac{\Gamma_{\gamma\gamma}(\eta_c(2S))\mathcal{B}(\eta_c(2S))}{\Gamma_{\gamma\gamma}(\eta_c(1S))\mathcal{B}(\eta_c(1S))}, \quad (12)$$

is a quantity directly measured in experiments. The $\eta_c(1S)$ and $\eta_c(2S)$ mesons in the measurements are all produced via two-photon process, and the dominant contributions to the systematic uncertainty in either product alone, such as those for the two-photon luminosity and reconstruction efficiencies of η and charged pion tracks, cancel almost completely in this ratio. As shown in Table VIII, the \mathcal{R} values from the two observations—one by BaBar [6] with $K\bar{K}\pi$ and the other by this analysis with $\eta'\pi^+\pi^-$ —are measured to be $\mathcal{R} = (10.6 \pm 2.0) \times 10^{-2}$ and $(8.6 \pm 2.6) \times 10^{-2}$, respectively. They are consistent with each other, while a third measurement with large uncertainty by CLEO [9] is compatible with the former. It implies that the assumption of approximate equality of the branching fractions for $\eta_c(1S)$ and $\eta_c(2S)$ to a specific final state,

$$\begin{aligned} & \frac{\mathcal{B}(\eta_c(2S) \rightarrow \eta' \pi^+ \pi^-)}{\mathcal{B}(\eta_c(1S) \rightarrow \eta' \pi^+ \pi^-)} \\ & \cong \frac{\mathcal{B}(\eta_c(2S) \rightarrow K \bar{K} \pi)}{\mathcal{B}(\eta_c(1S) \rightarrow K \bar{K} \pi)}, \end{aligned} \quad (13)$$

is reasonable within the errors. Here, the systematic uncertainty contributions in the \mathcal{R} values [and thus the ratio of branching fractions for $\eta_c(1S)$ and $\eta_c(2S)$ decays in Eq. (13)] are conservatively estimated, since their cancellation effect in determination of the ratio \mathcal{R} errors is not subtracted yet.

Under the assumption of equal branching fractions for $\eta_c(1S)$ and $\eta_c(2S)$ decay, the two-photon decay width for $\eta_c(2S)$ is determined to be

$\Gamma_{\gamma\gamma}(\eta_c(2S)) = (1.3 \pm 0.6)$ keV by CLEO [9], which lies at the lower bound of the QCD predictions [12–17]. The resulting $\Gamma_{\gamma\gamma}(\eta_c(2S))$ value, derived from this work, is less than half of CLEO's (see Table VIII). On the other hand, the measured unequal branching fractions for $\eta_c(1S)$ and $\eta_c(2S)$ decays to $K\bar{K}\pi$, albeit with good precision for the former [33] but large uncertainty for the latter [10], indicates that an improved test of the assumption with experimental data is indeed needed. Precision measurements of the branching fraction for either $\eta_c(2S)$ decays to $K_S^0 K^+ \pi^-$ ($\eta \pi^+ \pi^-$) or B decays to $K\eta_c(2S)$ would be able to clarify the discrepancy in the two-photon decay width of $\eta_c(2S)$ between data and QCD predictions.

The cross sections of $\gamma\gamma \rightarrow \eta' f_2(1270)$ and $\gamma\gamma \rightarrow \eta' \pi^+ \pi^-$ [excluding $\eta' f_2(1270)$] in $\eta \pi^+ \pi^-$ mode are measured. Under the assumption of the power law dependence $\sigma \propto 1/(W^n \cdot \sin^\alpha \theta^*)$ for pseudoscalar tensor meson pair production, the fitted index $n = 7.5 \pm 2.0$ (for $|\cos \theta^*| < 0.6$) shows that the cross section of the $\gamma\gamma \rightarrow \eta' f_2(1270)$ production with η' scattering at large angles in the $\gamma\gamma$ rest system behaves much steeper in its W dependence than that at small angle, and that the W dependence of cross section in the power law is compatible, within error, with the sharply dropping behavior for neutral pseudoscalar meson pair production measured by Belle ($n = 7.8 - 11$) [22] and predicted by QCD ($n = 10$) [18–21]. On the other hand, the behavior of the cross sections' angular dependence for the ranges of $W \in [2.50, 2.62]$ and $\in [2.62, 3.8]$ GeV is compatible with that for $\pi^0 \pi^0$ and $\eta \pi^0$ production as measured by Belle [22] and with that for pseudoscalar meson pair production predicted by the QCD calculations [18–21].

In summary, the $\eta_c(1S)$, $\eta_c(2S)$ and non-resonant $\eta' \pi^+ \pi^-$ production via two-photon collisions is measured. We report the first observations of the sig-

nals for $\eta_c(1S)$ decays to $\eta' f_0(2080)$ with $f_0(2080) \rightarrow \pi^+\pi^-$ and $\eta_c(2S)$ decays to $\eta'\pi^+\pi^-$, the measured products of the two-photon decay width and the branching fraction for the $\eta_c(1S)$ and $\eta_c(2S)$ decays to $\eta'\pi^+\pi^-$, and the measurement of non-resonant production of two-body $\eta' f_2(1270)$ and three-body $\eta'\pi^+\pi^-$ final states via two-photon collisions.

ACKNOWLEDGMENTS

We extend our special thanks to Y. H. Zheng and X. R. Lyu of the University of Chinese Academy of Sciences for helpful discussions. We thank the KEKB group for the excellent operation of the accelerator; the KEK cryogenics group for the efficient operation of the solenoid; and the KEK computer group, the National Institute of Informatics, and the Pacific Northwest National Laboratory (PNNL) Environmental Molecular Sciences Laboratory (EMSL) computing group for valuable computing and Science Information NETwork 5 (SINET5) network support. We acknowledge support from the Ministry of Education, Culture, Sports, Science, and Technology (MEXT) of Japan, the Japan Society for the Promotion of Science (JSPS), and the Tau-Lepton Physics Research Center of Nagoya University; the Australian Research Council; Austrian Science Fund under Grant No. P 26794-N20; the National Natural Science Foundation of China under Contracts No. 11435013, No. 11475187, No. 11521505, No. 11575017, No. 11675166, No. 11705209; Key Research Program of Frontier Sciences, Chinese Academy of Sciences (CAS), Grant No. QYZDJ-SSW-SLH011; the CAS Center for Excellence in Particle Physics (CCEPP); Fudan University Grant No. JIH5913023, No. IDH5913011/003, No. JIH5913024, No. IDH5913011/002; the Ministry of Education, Youth and Sports of the Czech Republic under Contract No. LTT17020; the Carl Zeiss Foundation, the Deutsche Forschungsgemeinschaft,

the Excellence Cluster Universe, and the VolkswagenStiftung; the Department of Science and Technology of India; the Istituto Nazionale di Fisica Nucleare of Italy; National Research Foundation (NRF) of Korea Grants No. 2014R1A2A2A01005286, No.2015R1A2A2A01003280, No. 2015H1A2A1033649, No. 2016R1D1A1B01010135, No. 2016K1A3A7A09005 603, No. 2016R1D1A1B02012900; Radiation Science Research Institute, Foreign Large-size Research Facility Application Supporting project and the Global Science Experimental Data Hub Center of the Korea Institute of Science and Technology Information; the Polish Ministry of Science and Higher Education and the National Science Center; the Ministry of Education and Science of the Russian Federation and the Russian Foundation for Basic Research; the Slovenian Research Agency; Ikerbasque, Basque Foundation for Science, Basque Government (No. IT956-16) and Ministry of Economy and Competitiveness (MINECO) (Juan de la Cierva), Spain; the Swiss National Science Foundation; the Ministry of Education and the Ministry of Science and Technology of Taiwan; and the United States Department of Energy and the National Science Foundation.

We thank the KEKB group for excellent operation of the accelerator; the KEK cryogenics group for efficient solenoid operations; and the KEK computer group, the NII, and PNNL/EMSL for valuable computing and SINET5 network support. We acknowledge support from MEXT, JSPS and Nagoya's TLPRC (Japan); ARC (Australia); FWF (Austria); NSFC and CCEPP (China); MSMT (Czechia); CZF, DFG, EXC153, and VS (Germany); DST (India); INFN (Italy); MOE, MSIP, NRF, RSRI, FLRFAS project and GSDC of KISTI (Korea); MNiSW and NCN (Poland); MES and RFAAE (Russia); ARRS (Slovenia); IKERBASQUE and MINECO (Spain); SNSF (Switzerland); MOE and MOST (Taiwan); and DOE and NSF (USA).

-
- [1] N. Brambilla *et al.*, Eur. Phys. C **71**, 1534 (2011).
 - [2] J. P. Lansberg and T. N. Pham, Phys. Rev. D **74**, 034001 (2006).
 - [3] N. Brambilla, A. Pineda, J. Soto, A. Vairo, Rev. Mod. Phys. **77**, 1423 (2005).
 - [4] M. Ablikim *et al.* (BESIII Collaboration), Phys. Rev. Lett. **108**, 222002 (2012).
 - [5] M. Ablikim *et al.* (BESIII Collaboration), Phys. Rev. D **86**, 092009 (2012); M. Ablikim *et al.* (BE-

- III Collaboration), Phys. Rev. Lett. **109**, 042003 (2012).
- [6] P. del Amo Sanchez *et al.* (BaBar Collaboration), Phys. Rev. D **84**, 012004 (2011).
- [7] A. Vinokurova *et al.* (Belle Collaboration), Phys. Lett. B **706**, 139 (2011).
- [8] S. Uehara *et al.* (Belle Collaboration), Eur. Phys. J. C **53**, 1 (2008).
- [9] D.M. Asner *et al.* (CLEO Collaboration), Phys. Rev.

- Lett. **92**, 142001 (2004). The value 1.3 ± 0.6 keV by CLEO is calculated using $\Gamma_{\gamma\gamma}(\eta_c(1S)) = (7.4 \pm 0.4 \pm 2.3)$ keV of the CLEO's as input.
- [10] B. Aubert *et al.* (BaBar Collaboration), Phys. Rev. D **78**, 012006 (2008).
 - [11] C.C. Zhang *et al.* (Belle Collaboration), Phys. Rev. D **86**, 052002 (2012).
 - [12] E. S. Ackleh and T. Barnes, Phys. Rev. D **45**, 232 (1992).
 - [13] M. R. Ahmady and R. R. Mendel, Phys. Rev. D **51**, 141 (1995).
 - [14] C. R. Munz, Nucl. Phys. A **609**, 364 (1996).
 - [15] K. T. Chao, H.W. Huang, J. H. Liu and J. Tang, Phys. Rev. D **56**, 368 (1997).
 - [16] D. Ebert, R. N. Faustov and V. O. Galkin, Mod. Phys. Lett. A **18**, 601 (2003).
 - [17] C. S. Kim, T. Lee and G. L. Wang, Phys. Lett. B **606**, 323 (2005).
 - [18] S. J. Brodsky and G. P. Lepage, Phys. Rev. D **24**, 1808 (1981).
 - [19] V. L. Chernyak and A. R. Zhitnitsky, Phys. Rept. **112**, 173 (1984).
 - [20] M. Benayoun and V. L. Chernyak, Nucl. Phys. **B329**, 285 (1990).
 - [21] M. Diehl, P. Kroll and C. Vogt, Phys. Lett. B **532**, 99(2002).
 - [22] A.J. Bevan, B. Golob, Th. Mannel, S. Prell and B.D. Yabsley, Eds., Eur. Phys. Jour. C **74**, 3026 (2014); see Section 22.2.2.
 - [23] A. Abashian *et al.* (Belle Collaboration), Nucl. Instrum. Methods Phys. Res. Sect. A **479**, 117 (2002); also see detector section in J.Brodzicka *et al.*, Prog. Theor. Exp. Phys. **2012**, 04D001 (2012); S. Kurokawa and E. Kikutani, Nucl. Instrum. Methods Phys. Res. Sect. A **499**, 1 (2003), and other papers included in this Volume; T.Abe *et al.*, Prog. Theor. Exp. Phys. **2013**, 03A001 (2013) and references therein.
 - [24] S. Uehara, KEK Report 96-11 (1996).
 - [25] T. Sjöstrand, Comput. Phys. Commun. **82**, 74 (1994).
 - [26] R. Brun *et al.*, CERN Report No. DD/EE/84-1, 1984.
 - [27] T. Barnes, T. E. Browder, and S. F. Tuan, Phys. Lett. B **385**, 391 (1996).
 - [28] V.M. Budnev, I.F. Ginzburg, G.V. Meledin and V.G. Serbo, Phys. Rep. C **15**, 181 (1975).
 - [29] J. Field, Nucl. Phys. B **168**, 477 (1980) and Erratum B **176**, 545 (1980).
 - [30] The original Crystal Ball (CB) function, defined in MINUIT, has a Gaussian in its central and upper-side regions and a long tail on the lower side. The improved Crystal Ball (ICB) function has an additional long tail on the upper side.
 - [31] S. Uehara *et al.* (Belle Collaboration), PTEP **12**, 123C01 (2013).
 - [32] M. Masuda *et al.* (Belle Collaboration), Phys. Rev. D **93**, 032003 (2016).
 - [33] C. Patrignani *et al.* (Particle Data Group), Chin. Phys. C **40**, 100001 (2016).
 - [34] J.M. Blatt and V.F. Weisskopf, Theoretical Nuclear Physics (John Wiley and Sons, New York, 1952).
 - [35] For example, M. Abilikhim *et al.* (BESIII Collaboration), Phys. Rev. D **92**, 092006 (2015).
 - [36] J. P. Alexander *et al.* (CLEO Collaboration), Phys. Rev. D **63**, 092001 (2015).
 - [37] M. Fisz, WAHRSCHEINLICHKEITSRECHNUNG UND MATHEMATISCHE STATISTIK, VEB Deutscher Verlag der Wissenschaften, Berlin-1958.
 - [38] The threshold function in MINUIT is defined as $f_{thresh}(x) = A(x - x_0)^p \cdot g(x)$, where $g(x) = e^{c_1(x-x_0) + c_2(x-x_0)^2 + c_3(x-x_0)^3}$; A , p , c_1 , c_2 , c_3 , and x_0 are parameters.
 - [39] R. Aaij *et al.* (LHCb Collaboration), Phys. Rev. Lett. **110**, 222001 (2013).
 - [40] K. Chilikin *et al.* (Belle Collaboration), Phys. Rev. D **88**, 074026 (2013).
 - [41] J.P. Lansberg and T.N. Pham, AIP Conf. Proc. **1038**, 259 (2008).