

MSSM Higgs Boson Searches at the LHC:**Benchmark Scenarios after the Discovery of a Higgs-like Particle**M. CARENA^{1,2}, S. HEINEMEYER³, O. STÅL⁴, C.E.M. WAGNER^{2,5} AND G. WEIGLEIN^{6*}¹ Theoretical Physics Department, Fermilab, Batavia, IL 60510-0500, USA² Enrico Fermi Institute and Kavli Institute for Cosmological Physics
Department of Physics, the University of Chicago, 5640 Ellis Ave., Chicago, IL 60637, USA³ Instituto de Física de Cantabria (CSIC-UC), E-39005 Santander, Spain⁴ The Oskar Klein Centre, Department of Physics
Stockholm University, SE-106 91 Stockholm, Sweden⁵ HEP Division, Argonne Natl. Lab., 9700 Cass Ave., Argonne, IL 60439, USA⁶ DESY, Notkestraße 85, D-22607 Hamburg, Germany**Abstract**

A Higgs-like particle with a mass of about 125.5 GeV has been discovered at the LHC. Within the current experimental uncertainties, this new state is compatible with both the predictions for the Standard Model (SM) Higgs boson and with the Higgs sector in the Minimal Supersymmetric Standard Model (MSSM). We propose new low-energy MSSM benchmark scenarios that, over a wide parameter range, are compatible with the mass and production rates of the observed signal. These scenarios also exhibit interesting phenomenology for the MSSM Higgs sector. We propose a slightly updated version of the well-known m_h^{\max} scenario, and a modified scenario (m_h^{mod}), where the light \mathcal{CP} -even Higgs boson can be interpreted as the LHC signal in large parts of the M_A - $\tan\beta$ plane. Furthermore, we define a *light stop scenario* that leads to a suppression of the lightest \mathcal{CP} -even Higgs gluon fusion rate, and a *light stau scenario* with an enhanced decay rate of $h \rightarrow \gamma\gamma$ at large $\tan\beta$. We also suggest a *τ -phobic Higgs scenario* in which the lightest Higgs can have suppressed couplings to down-type fermions. We propose to supplement the specified value of the μ parameter in some of these scenarios with additional values of both signs. This has a significant impact on the interpretation of searches for the non SM-like MSSM Higgs bosons. We also discuss the sensitivity of the searches to heavy Higgs decays into light charginos and neutralinos, and to decays of the form $H \rightarrow hh$. Finally, in addition to all the other scenarios where the lightest \mathcal{CP} -even Higgs is interpreted as the LHC signal, we propose a *low- M_H scenario*, where instead the *heavy* \mathcal{CP} -even Higgs boson corresponds to the new state around 125.5 GeV.

* E-mail addresses: ¹carena@fnal.gov, ³Sven.Heinemeyer@cern.ch, ⁴oscar.stal@fysik.su.se,
⁵cwagner@hep.anl.gov, ⁶Georg.Weiglein@desy.de

1 Introduction

Elucidating the mechanism that controls electroweak symmetry breaking (EWSB) is one of the main tasks of the LHC. The spectacular discovery of a Higgs-like particle with a mass around 125–126 GeV, announced by the ATLAS and CMS experiments [1, 2], marks a milestone of an effort that has been ongoing for almost half a century and opens a new era of particle physics. Both experiments reported a clear excess in the two photon channel as well as in the $ZZ^{(*)}$ channel, whereas the analyses in other channels have a lower mass resolution and are, at present, less significant. The measured mass varies somewhat between the different channels, and between the two experiments. We shall use the average value $M_H^{\text{obs}} = 125.5 \pm 1$ GeV in the following discussion. The combined sensitivity in each of the experiments reaches more than 5σ . The central value for the observed rate in the $\gamma\gamma$ channel is above the expectation for a SM Higgs boson both for ATLAS and CMS. Although the statistical significance of this possible deviation from the SM prediction is not yet sufficient to draw any definite conclusion, if confirmed by future data it could be the first indication of a non-SM nature of the new state, and of possible new physics at the weak scale.

Among the most studied candidate theories for EWSB in the literature are the Higgs mechanism within the Standard Model (SM) [3] and the Minimal Supersymmetric Standard Model (MSSM) [4]. Contrary to the SM, two Higgs doublets are required in the MSSM, resulting in five physical Higgs boson degrees of freedom. At lowest order, where the MSSM Higgs sector is \mathcal{CP} -conserving, the five physical states are the light and heavy \mathcal{CP} -even Higgs bosons, h and H , the \mathcal{CP} -odd Higgs boson, A , and the charged Higgs boson pair, H^\pm . The Higgs sector of the MSSM can be specified at lowest order in terms of the Z boson mass, M_Z , the \mathcal{CP} -odd Higgs mass, M_A (or the charged Higgs mass, M_{H^\pm}), and $\tan\beta \equiv v_2/v_1$, the ratio of the two Higgs vacuum expectation values. The masses of the \mathcal{CP} -even neutral Higgs bosons and the charged Higgs boson can be calculated, including higher-order corrections, in terms of the other MSSM parameters [5, 6]. An upper bound for the mass of the lightest MSSM Higgs boson of $M_h \lesssim 135$ GeV was obtained [7], and the remaining theoretical uncertainty in the calculation of M_h , from unknown higher-order corrections, was estimated to be up to 3 GeV, depending on the parameter region.

Given that the experimental uncertainties on the measurements of the production cross sections times branching ratios are still rather large, sizable deviations of various couplings from the SM values are still possible, and even a Higgs sector that differs very significantly from the SM case can fit the data. In particular, while within the MSSM an obvious possibility is to interpret the new state at about 125.5 GeV as the light \mathcal{CP} -even Higgs boson [8–11], it was pointed out that at least in principle also a much more exotic interpretation could be possible (within the uncertainties), namely in terms of the *heavy* \mathcal{CP} -even Higgs boson of the MSSM [8, 11, 12]. In such a case all five Higgs bosons of the MSSM Higgs sector would be light, where the heavy \mathcal{CP} -even Higgs boson would have a mass around 125.5 GeV and behave roughly SM-like, while the light \mathcal{CP} -even Higgs boson of the MSSM would have heavily suppressed couplings to gauge bosons and a mass that would be typically below the LEP limit for a SM-like Higgs [13].

In parallel with the exciting discovery, the search for non-standard MSSM Higgs bosons at the LHC has continued. The search for the remaining Higgs bosons is pursued mainly via

the channels ($\phi = h, H, A$):

$$pp \rightarrow \phi \rightarrow \tau^+ \tau^- \text{ (inclusive)}, \quad b\bar{b}\phi, \phi \rightarrow \tau^+ \tau^- \text{ (with } b\text{-tag)}, \quad (1)$$

$$b\bar{b}\phi, \phi \rightarrow b\bar{b} \text{ (with } b\text{-tag)}, \quad (2)$$

$$pp \rightarrow t\bar{t} \rightarrow H^\pm W^\mp b\bar{b}, \quad H^\pm \rightarrow \tau \nu_\tau, \quad (3)$$

$$gb \rightarrow H^- t \text{ or } g\bar{b} \rightarrow H^+ \bar{t}, \quad H^\pm \rightarrow \tau \nu_\tau. \quad (4)$$

The non-observation of any additional state in these production and decay modes puts by now stringent constraints on the MSSM parameter space, in particular on the values of the tree-level parameters M_A (or M_{H^\pm}) and $\tan \beta$. Similarly, the non-observation of supersymmetric (SUSY) particles puts relevant constraints on the masses of the first and second generation scalar quarks and the gluino, and to lesser degree on the stop and sbottom masses (see Ref. [14] for a recent summary).

Due to the large number of free parameters, a complete scan of the MSSM parameter space is impractical in experimental analyses and phenomenological studies. Therefore the Higgs search results at LEP were interpreted [15] in several benchmark scenarios [16, 17]. In these scenarios only the two parameters that enter the Higgs sector tree-level predictions, M_A and $\tan \beta$, are varied (and the results are usually displayed in the M_A - $\tan \beta$ plane), whereas the other SUSY parameters, entering via radiative corrections, are fixed to particular benchmark values which are chosen to exhibit certain features of the MSSM Higgs phenomenology. In particular, in the m_h^{\max} scenario the benchmark values have been chosen such that the mass of the light \mathcal{CP} -even Higgs boson is maximized for fixed $\tan \beta$ and large M_A (the scale of the soft SUSY-breaking masses in the stop and sbottom sectors, which sets the mass scale for the corresponding supersymmetric particles, has been fixed to 1 TeV in this scenario). This scenario is useful to obtain conservative bounds on $\tan \beta$ for fixed values of the top-quark mass [18]. Besides the m_h^{\max} scenario and the *no-mixing* scenario, where a vanishing mixing in the stop sector is assumed, the *small* α_{eff} scenario and a *gluophobic Higgs* scenario were investigated [15]. While the latter exhibits a strong suppression of the ggh coupling over large parts of the M_A - $\tan \beta$ parameter space, the small α_{eff} scenario has strongly reduced couplings of the light \mathcal{CP} -even Higgs boson to down-type fermions for $M_A \lesssim 350$ GeV. This set of benchmark scenarios [16, 17], which was originally proposed in view of the phenomenology of the light \mathcal{CP} -even Higgs boson, was subsequently used also for analyses at the Tevatron and at the LHC in the search for the heavier MSSM Higgs bosons. Once the radiative corrections to the bottom mass, commonly denoted by Δ_b , are included (see below) the predictions for the channels used for the heavy Higgs searches are affected by a relevant dependence on the higgsino mass parameter μ . Hence, it was proposed to augment the original benchmark values of the m_h^{\max} and *no-mixing* scenarios with a variation of μ over several discrete values (involving both signs of μ) [19].

The existing benchmark scenarios have provided a useful framework for presenting limits from MSSM Higgs searches at LEP, the Tevatron and the LHC, but those benchmark scenarios do not necessarily permit an interpretation of the observed signal of a Higgs-like state at ~ 125.5 GeV as one of the (neutral) Higgs bosons of the MSSM Higgs sector. In particular, the m_h^{\max} scenario has been designed such that the higher-order corrections maximize the value of M_h . As a consequence, over large parts of its parameter space this scenario

yields values of the light \mathcal{CP} -even Higgs boson mass *above* the observed mass of the signal of about 125.5 GeV. On the other hand, the *no-mixing* scenario yields $M_h \lesssim 122$ GeV, so that this scenario does not permit the interpretation of the observed signal in terms of the light \mathcal{CP} -even Higgs boson of the MSSM. Also the other two scenarios, *small* α_{eff} and the *gluophobic Higgs*, turn out to be incompatible with $M_h \sim 125.5$ GeV.

In the present paper we therefore propose an update of the MSSM Higgs benchmark scenarios in which we adapt them to the present experimental knowledge and ongoing searches. The scenarios that we are going to propose are defined such that over large parts of their available parameter space the observed signal at about 125.5 GeV can be interpreted in terms of one of the (neutral) Higgs bosons, while the scenarios exhibit interesting phenomenology for the MSSM Higgs sector.

The benchmark scenarios are all specified using low-energy MSSM parameters; we do not assume any particular soft supersymmetry-breaking scenario. We take into account in detail the constraints from direct searches for Higgs bosons, and we select parameters which lead to consistency with the current bounds on direct searches for supersymmetric particles. Indirect constraints from requiring the correct cold dark matter density, $\text{BR}(b \rightarrow s\gamma)$, $\text{BR}(B_s \rightarrow \mu^+\mu^-)$ or $(g-2)_\mu$, however interesting, depend to a large extent on other parameters of the theory that are not crucial for Higgs phenomenology. Following the spirit of the previous benchmark proposals of Refs. [16, 17, 19] we therefore do not impose any additional constraints of this kind. The scenarios below are defined for the MSSM with real parameters. While an extension to complex parameters and their respective impact on the phenomenology is interesting, it is beyond the scope of the present paper.

The paper is organized as follows: Section 2 gives a summary of the properties of the MSSM Higgs sector and their dependence on the supersymmetric parameters. In particular, we review briefly the most important radiative corrections to the relevant Higgs boson production cross sections and decay widths. In section 3 we propose new MSSM benchmark scenarios, which update and extend the previous benchmark proposals. We discuss the most relevant features of current constraints from the LHC searches for SM-like and non-standard Higgs bosons for each benchmark scenario, including the discovery of a Higgs-like particle with a mass around 125.5 GeV. The conclusions are presented in section 4.

2 Theoretical basis

2.1 Notation

In the description of our notation we are including the complex phases of the relevant SUSY parameters. However, as indicated above, for the definition of the benchmark scenarios we restrict ourselves to the \mathcal{CP} -conserving MSSM, i.e. to the case of real parameters. The tree-level masses of the \mathcal{CP} -even MSSM Higgs bosons, M_h^{tree} and M_H^{tree} , are determined by $\tan\beta$, the \mathcal{CP} -odd Higgs boson mass, M_A , and the Z boson mass, M_Z . The mass of the charged Higgs boson, $M_{H^\pm}^{\text{tree}}$, is determined from M_A and the W boson mass, M_W , by the relation $(M_{H^\pm}^{\text{tree}})^2 = M_A^2 + M_W^2$. The main radiative correction to the Higgs boson masses arise from the t/\tilde{t} sector, and for large values of $\tan\beta$ also from the b/\tilde{b} and $\tau/\tilde{\tau}$ sectors, see Refs. [5, 6] for reviews.

The mass matrices for the stop and sbottom sectors of the MSSM, in the basis of the current eigenstates \tilde{t}_L, \tilde{t}_R and \tilde{b}_L, \tilde{b}_R , are given by

$$\mathcal{M}_t^2 = \begin{pmatrix} M_{\tilde{t}_L}^2 + m_t^2 + \cos 2\beta(\frac{1}{2} - \frac{2}{3}s_w^2)M_Z^2 & m_t X_t^* \\ m_t X_t & M_{\tilde{t}_R}^2 + m_t^2 + \frac{2}{3}\cos 2\beta s_w^2 M_Z^2 \end{pmatrix}, \quad (5)$$

$$\mathcal{M}_b^2 = \begin{pmatrix} M_{\tilde{b}_L}^2 + m_b^2 + \cos 2\beta(-\frac{1}{2} + \frac{1}{3}s_w^2)M_Z^2 & m_b X_b^* \\ m_b X_b & M_{\tilde{b}_R}^2 + m_b^2 - \frac{1}{3}\cos 2\beta s_w^2 M_Z^2 \end{pmatrix}, \quad (6)$$

where

$$m_t X_t = m_t(A_t - \mu^* \cot \beta), \quad m_b X_b = m_b(A_b - \mu^* \tan \beta). \quad (7)$$

Here A_t denotes the trilinear Higgs–stop coupling, A_b denotes the Higgs–sbottom coupling, and μ is the higgsino mass parameter. We furthermore use the notation $s_w = \sqrt{1 - c_w^2}$, with $c_w = M_W/M_Z$.

SU(2) gauge invariance leads to the relation

$$M_{\tilde{t}_L} = M_{\tilde{b}_L}. \quad (8)$$

We shall concentrate on the case

$$M_{\tilde{t}_L} = M_{\tilde{b}_L} = M_{\tilde{t}_R} = M_{\tilde{b}_R} =: M_{\text{SUSY}}. \quad (9)$$

This identification of the diagonal elements of the third generation squark mass matrices leads to a simple phenomenological characterization of the third generation squark effects. The relaxation of this condition to the case where $M_{\tilde{t}_R} \neq M_{\tilde{t}_L} \neq M_{\tilde{b}_R}$, has been studied, for instance, in Ref. [20–22]. In the case of Eq. (9), the most important parameters for the corrections in the Higgs sector are m_t , M_{SUSY} , X_t , and X_b .

Similarly, the corresponding soft SUSY-breaking parameters in the scalar tau/neutrino sector are denoted as A_τ and $M_{\tilde{l}_3}$, where we assume the diagonal soft SUSY-breaking entries in the stau/sneutrino mass matrices to be equal to each other as we did in the \tilde{t}/\tilde{b} sector. For the squarks and sleptons of the first and second generations we also assume equality of the diagonal soft SUSY-breaking parameters, denoted as $M_{\tilde{q}_{1,2}}$ and $M_{\tilde{l}_{1,2}}$, respectively. The off-diagonal A -terms always appear multiplied with the corresponding fermion mass. Hence, for the definition of the benchmark scenarios the A -terms associated with the first and second sfermion generations have a negligible impact and can be set to zero for simplicity.

The Higgs sector depends also on the gaugino masses. For instance, at the two-loop level the gluino mass, $m_{\tilde{g}}$, enters the predictions for the Higgs boson masses. The Higgs sector observables furthermore depend on the SU(2) and U(1) gaugino mass parameters, M_2 and M_1 , respectively, which are usually assumed to be related via the GUT relation,

$$M_1 = \frac{5}{3} \frac{s_w^2}{c_w^2} M_2. \quad (10)$$

2.2 Higgs mass calculations and their scheme dependence

Corrections to the MSSM Higgs boson sector have been evaluated in several approaches, see, e.g. Ref. [23]. The remaining theoretical uncertainty on the light \mathcal{CP} -even Higgs boson mass

has been estimated to be $\Delta M_h^{\text{theory}} \lesssim 3 \text{ GeV}$ depending on the parameter region [6, 7]. The leading and subleading parts of the existing two-loop calculations have been implemented into public codes. The program **FeynHiggs** [7, 21, 24, 25] is based on results obtained in the Feynman-diagrammatic (FD) approach, while the code **CPsuperH** [26] is based on results obtained using the renormalization group (RG) improved effective potential approach [23, 27, 28]. For the MSSM with real parameters the two codes can differ by a few GeV for the prediction of M_h , partly due to formally subleading two-loop corrections that are included only in **FeynHiggs**. Both codes do not incorporate the subleading two-loop contributions evaluated in Ref. [29], which are not available in a readily usable code format. The existing 3-loop corrections evaluated in Refs. [30, 31] are also not included, since they are not available in a format that can be added straight-forwardly to the existing calculations (see, however, Ref. [32]).

It is important to stress that the FD results have been obtained in the on-shell (OS) renormalization scheme, whereas the RG results have been calculated using the $\overline{\text{MS}}$ scheme; a detailed comparison of the results in the two schemes is presented in Refs. [23, 33] (see also Refs. [34, 35]). Therefore, the parameters X_t and M_{SUSY} (which are most important for the corrections in the Higgs sector) are scheme-dependent and thus differ in the two approaches. The differences between the corresponding parameters have to be taken into account when comparing the results. Considering the dominant standard QCD and SUSY-QCD corrections at the one-loop level, the relations between the stop mass parameters in the two different schemes are given by [23]

$$M_S^{2,\overline{\text{MS}}} \approx M_S^{2,\text{OS}} - \frac{8}{3} \frac{\alpha_s}{\pi} M_S^2, \quad (11)$$

$$X_t^{\overline{\text{MS}}} \approx X_t^{\text{OS}} + \frac{\alpha_s}{3\pi} M_S \left(8 + 4 \frac{X_t}{M_S} - \frac{X_t^2}{M_S^2} - 3 \frac{X_t}{M_S} \log \left(\frac{m_t^2}{M_S^2} \right) \right), \quad (12)$$

where $M_S^2 := M_{\text{SUSY}}^2 + m_t^2$. In these relations we have assumed $m_{\tilde{g}} = M_{\text{SUSY}}$. It should be noted that it is not necessary to distinguish between $\overline{\text{MS}}$ and on-shell quantities in the terms proportional to α_s , since this difference is of higher order. The change of scheme induces in general only a minor shift, of the order of 4%, in the parameter M_{SUSY} , but sizable differences can occur between the numerical values of X_t in the two schemes, see Refs. [21, 23, 35].

2.3 Leading effects from the bottom/sbottom sector

At tree level, the bottom quark Yukawa coupling, h_b , controls the interaction between the Higgs fields and the sbottom quarks and determines the bottom quark mass $m_b = h_b v_1$. This relation is affected at one-loop order by large radiative corrections proportional to $h_b v_2$ [36–39], thereby giving rise to $\tan \beta$ -enhanced contributions. These terms, that are often called threshold corrections to the bottom quark mass or Δ_b corrections, may be generated by gluino–sbottom one-loop diagrams (resulting in $\mathcal{O}(\alpha_b \alpha_s)$ corrections to the Higgs masses, where $\alpha_b = h_b^2/4\pi$), by chargino–stop loops (giving $\mathcal{O}(\alpha_b \alpha_t)$ corrections, where $\alpha_t = h_t^2/4\pi$), or by other subleading contributions. At sufficiently large values of $\tan \beta$, the $\tan \beta$ -enhancement may compensate the loop suppression, and these contributions may be numerically relevant. Therefore, an accurate determination of h_b from the experimental value

of the bottom quark mass requires a resummation of these threshold effects to all orders in the perturbative expansion [37, 38].

The leading Δ_b -induced effects on the Higgs couplings may be included in an effective Lagrangian formalism [37, 40]. Numerically this represents the dominant contributions to the Higgs couplings from the sbottom sector (see also [41–43]). The effective Lagrangian is given by

$$\mathcal{L} = \frac{g}{2M_W} \frac{\bar{m}_b}{1 + \Delta_b} \left[\tan \beta A i \bar{b} \gamma_5 b + \sqrt{2} V_{tb} \tan \beta H^+ \bar{t}_L b_R \right. \\ \left. + \left(\frac{\sin \alpha}{\cos \beta} - \Delta_b \frac{\cos \alpha}{\sin \beta} \right) h \bar{b}_L b_R - \left(\frac{\cos \alpha}{\cos \beta} + \Delta_b \frac{\sin \alpha}{\sin \beta} \right) H \bar{b}_L b_R \right] + \text{h.c.} . \quad (13)$$

Here \bar{m}_b denotes the running bottom quark mass at the chosen scale including SM QCD corrections. The prefactor $1/(1 + \Delta_b)$ in Eq. (13) arises from the resummation of the leading corrections to all orders. The additional terms proportional to Δ_b in the $h\bar{b}b$ and $H\bar{b}b$ couplings arise from the mixing between the \mathcal{CP} -even Higgs bosons and from the one-loop coupling of the bottom quark to H_u (the doublet that gives masses to the up-type fermions).

As stressed above there are two main contributions to the threshold correction Δ_b , an $\mathcal{O}(\alpha_s)$ correction from a sbottom–gluino loop and an $\mathcal{O}(\alpha_t)$ correction from a stop–higgsino loop. In the limit of $M_S \gg m_t$ and $\tan \beta \gg 1$, taking these two contributions into account¹ Δ_b reads [36]

$$\Delta_b = \frac{2\alpha_s}{3\pi} m_{\tilde{g}} \mu \tan \beta \times I(m_{\tilde{t}_1}, m_{\tilde{t}_2}, m_{\tilde{g}}) + \frac{\alpha_t}{4\pi} A_t \mu \tan \beta \times I(m_{\tilde{t}_1}, m_{\tilde{t}_2}, \mu) . \quad (14)$$

The function I is given by

$$I(a, b, c) = \frac{1}{(a^2 - b^2)(b^2 - c^2)(a^2 - c^2)} \left(a^2 b^2 \log \frac{a^2}{b^2} + b^2 c^2 \log \frac{b^2}{c^2} + c^2 a^2 \log \frac{c^2}{a^2} \right) \\ \sim \frac{1}{\max(a^2, b^2, c^2)} . \quad (15)$$

The Δ_b correction can become very important for large values of $\tan \beta$ and the ratios of $\mu m_{\tilde{g}}/M_{\text{SUSY}}^2$ and $\mu A_t/M_{\text{SUSY}}^2$. While for $\mu, m_{\tilde{g}}, A_t > 0$, the Δ_b correction is positive, leading to a suppression of the bottom Yukawa coupling, for negative values of Δ_b the bottom Yukawa coupling may be strongly enhanced and can even acquire non-perturbative values when $\Delta_b \rightarrow -1$.

The impact of the Δ_b corrections on the searches for the heavy MSSM Higgs bosons has been analyzed in Ref. [19] (see also Refs. [47, 48]). It was shown that the exclusion bounds in the channels defined by Eqs. (2) and (3) depend strongly on the sign and size of Δ_b , whereas the channels Eqs. (1) and (4) show a weaker dependence on Δ_b , as a consequence of a partial cancellation of the Δ_b contributions. In order to demonstrate the phenomenological

¹ The evaluation in **FeynHiggs** that we shall use in our numerical computations contains the full one-loop contributions to Δ_b as given in Ref. [44]. The leading QCD two-loop corrections to Δ_b are also available [45]; they stabilize the scale dependence of Δ_b substantially. Corrections in the MSSM with non-minimal flavor structure were recently published in Ref. [46].

consequences of varying the parameter μ , it was recommended in Ref. [19] to augment the original benchmark values of the m_h^{\max} and *no-mixing* scenarios [17] with a variation of μ over discrete values in the range -1000 GeV to $+1000$ GeV. When investigating negative values of μ , in particular $\mu = -1000$ GeV, the considered range of $\tan\beta$ needs to be restricted to sufficiently low values in order to maintain a perturbative behavior of the bottom Yukawa coupling.

3 Benchmark Scenarios

In the following subsections we propose updated benchmark scenarios, in which the observed LHC signal at ~ 125.5 GeV can be interpreted as one of the (neutral \mathcal{CP} -even) states of the MSSM Higgs sector, and we discuss relevant features of their phenomenology. In particular, within present experimental uncertainties, these benchmark scenarios allow for different interpretations of the production and decay rates of the discovered Higgs-like state. In addition, the scenarios are useful in the search of the other, non SM-like, MSSM Higgs bosons. For convenience, we also give a table containing the parameter values for all the proposed scenarios in the Appendix.

Concerning the parameters that have only a minor impact on the MSSM Higgs sector predictions, we propose fixing them to the following values:

$$M_{\tilde{q}_{1,2}} = 1500 \text{ GeV}, \quad (16)$$

$$M_{\tilde{l}_{1,2}} = 500 \text{ GeV}, \quad (17)$$

$$A_f = 0 \quad (f = c, s, u, d, \mu, e) . \quad (18)$$

M_1 is fixed via the GUT relation, Eq. (10). Motivated by the analysis in Ref. [19] we suggest to investigate for each scenario given in Sects. 3.1 – 3.3, in addition to the default values given there, the following values of μ :

$$\mu = \pm 200, \pm 500, \pm 1000 \text{ GeV}. \quad (19)$$

These values of μ allow for both an enhancement and a suppression of the bottom Yukawa coupling, and are consistent with the limits from direct searches for charginos and neutralinos at LEP [49]. As mentioned above, when investigating negative values of μ the considered range of $\tan\beta$ needs to be restricted to sufficiently low values in order to maintain a perturbative behavior of the bottom Yukawa coupling.

The value for the top quark mass used in the original benchmark scenarios [17, 19] was chosen according to the experimental central value at that time. For the new scenarios we propose to substitute this value with the most up-to-date experimental central value $m_t = 173.2$ GeV [50].

To analyze the benchmark scenarios discussed below, and to generate the MSSM Higgs predictions for the plots, we use **FeynHiggs 2.9.4** [7, 21, 24, 25]. Where relevant, values for the input parameters are quoted both in the on-shell scheme (suitable for **FeynHiggs**), as well as in the $\overline{\text{MS}}$ scheme (that can readily be used by **CPsuperH** [26]). We also show the exclusion bounds (at 95% C.L.) from direct Higgs searches, evaluated with **HiggsBounds 4.0.0-beta** [51]

(linked to **FeynHiggs**) using a combined uncertainty on the SM-like Higgs mass of $\Delta M_h = 3$ GeV ($\Delta M_H = 3$ GeV in the last scenario) when evaluating the limits. While an estimate of the currently excluded region is given in this way,² we would like to emphasize that a main point of this work is to encourage ATLAS and CMS to perform dedicated searches for MSSM Higgs bosons in these scenarios.

For each benchmark scenario we show the region of parameter space where the mass of the (neutral \mathcal{CP} -even) MSSM Higgs boson that is interpreted as the newly discovered state is within the range 125.5 ± 3 GeV and 125.5 ± 2 GeV. The ± 3 GeV uncertainty is meant to represent a combination of the present experimental uncertainty of the determined mass value and of the theoretical uncertainty in the MSSM Higgs mass prediction from unknown higher-order corrections. Taking into account a parametric uncertainty from the top quark mass measurements of $\delta m_t^{\text{exp}} = 0.9$ GeV [50] would result in an even slightly larger interval of “acceptable” M_h values, while all other features remain the same. The displayed area with ± 3 GeV uncertainty should therefore be viewed as being in (conservative) agreement with a Higgs mass measurement of ~ 125.5 GeV. In particular, in the case that the lightest \mathcal{CP} -even Higgs is interpreted as the newly discovered state, the couplings of the h are close to the corresponding SM values (modulo effects from light SUSY particles, see below). Consequently, those rate measurements from the LHC that agree well with the SM are then naturally in good agreement also with the MSSM predictions. The area corresponding to the ± 2 GeV uncertainty indicates how the region that is in agreement with the measured value would shrink as a consequence of reducing the theoretical and experimental uncertainties to a combined value of 2 GeV.

3.1 The m_h^{max} scenario

The m_h^{max} scenario was originally defined to give conservative exclusion bounds on $\tan \beta$ in the LEP Higgs searches [15, 17, 18]. The value of X_t was chosen in order to maximize the lightest \mathcal{CP} -even Higgs mass at large values of M_A for a given value of $\tan \beta$ (and all other parameters fixed). Taking into account (besides the latest limits from the Higgs searches at the Tevatron and the LHC) the observation of a new state at ~ 125.5 GeV and interpreting this signal as the light \mathcal{CP} -even Higgs, the m_h^{max} scenario can now be used to derive conservative lower bounds on M_A , M_{H^\pm} and $\tan \beta$ [8].

On the other hand, since the m_h^{max} scenario has been designed such that the higher-order corrections maximize the value of M_h , in the decoupling region ($M_A \gg M_Z$) and for $\tan \beta \gtrsim 10$ this scenario yields M_h values that are significantly higher (above 130 GeV) than the observed mass of the signal. Compatibility of the predicted values for the mass of the light \mathcal{CP} -even Higgs boson with the mass of the observed signal is therefore achieved only in a relatively small region of the parameter space, in particular for rather low values of $\tan \beta$. However, given that the m_h^{max} scenario is useful to provide conservative lower bounds on the parameters determining the MSSM Higgs sector at tree level (M_A or M_{H^\pm} and $\tan \beta$)

² **HiggsBounds** provides a compilation of cross section limits obtained from Higgs searches at LEP, the Tevatron and the LHC. For testing whether a particular parameter point of a considered model is excluded, first the search channel with the highest expected sensitivity for an exclusion is determined, and then the observed limit is confronted with the model predictions for this single channel only, see Ref. [51] for further details.

and has widely been used for analyses in the past, we nevertheless regard it as a useful benchmark scenario also for the future. We therefore include a slightly updated version of the m_h^{\max} scenario in our list of proposed benchmarks.

We define the parameters of the (updated) m_h^{\max} scenario (with the remaining values as defined in the previous section) as follows,

$$\begin{aligned}
&\underline{m_h^{\max}:} \\
&m_t = 173.2 \text{ GeV}, \\
&M_{\text{SUSY}} = 1000 \text{ GeV}, \\
&\mu = 200 \text{ GeV}, \\
&M_2 = 200 \text{ GeV}, \\
&X_t^{\text{OS}} = 2 M_{\text{SUSY}} \text{ (FD calculation)}, \\
&X_t^{\overline{\text{MS}}} = \sqrt{6} M_{\text{SUSY}} \text{ (RG calculation)}, \\
&A_b = A_\tau = A_t, \\
&m_{\tilde{g}} = 1500 \text{ GeV}, \\
&M_{\tilde{l}_3} = 1000 \text{ GeV}.
\end{aligned} \tag{20}$$

Besides (as mentioned above) using the current experimental central value for the top quark mass, the most relevant change in the definition of the m_h^{\max} scenario is an increased value of the gluino mass, which has been adopted in view of the limits from the direct searches for SUSY particles at the LHC [14]. It should be noted that slightly higher values of M_h can be reached if one uses lower values of $m_{\tilde{g}}$ as input. Consequently, slightly *more conservative* exclusion bounds on $\tan\beta$, M_A and M_{H^\pm} can be obtained if one uses as input the lowest possible value for $m_{\tilde{g}}$ that is still allowed in this scenario by the most up-to-date exclusion bounds from ATLAS and CMS, but with $m_{\tilde{g}} \geq 800 \text{ GeV}$. Similarly, *more conservative* exclusion bounds can of course also be obtained by increasing the input value for M_{SUSY} , for instance by using $M_{\text{SUSY}} = 2000 \text{ GeV}$ and $m_{\tilde{g}} = 0.8 M_{\text{SUSY}}$ (i.e., the “original” setting of $m_{\tilde{g}}$ as defined in Ref. [17]), see below. We encourage the experimental collaborations to take into consideration in their analyses also those extensions of the m_h^{\max} scenario.

In Fig. 1 we show the M_A – $\tan\beta$ plane (left) and the M_{H^\pm} – $\tan\beta$ plane (right) in the (updated) m_h^{\max} scenario. As explained above, the areas marked as excluded in the plots have been determined using **HiggsBounds 4.0.0-beta** [51] (linked to **FeynHiggs**). The blue areas in the figure indicate regions that are excluded by LEP Higgs searches, and the red areas indicate regions that are excluded by LHC searches for a SM Higgs (lighter red) and for (non-standard) MSSM Higgs bosons (solid red). The solid red region of LHC exclusion in this plane cuts in from the upper left corner, in the region of large $\tan\beta$. The most sensitive processes here are given by Eq. (1). These processes have an enhanced rate growing with $\tan\beta$. The “cutoff” in the excluded region for $M_A > 800 \text{ GeV}$ (corresponding roughly to values of $\tan\beta$ above 50) is due to the fact that no experimental limits for $M_A > 800 \text{ GeV}$ have yet been published.

Furthermore, Fig. 1 shows regions in lighter red (“thin strips” at $\tan\beta$ values close to the LEP limit and moderate to large values of M_A and M_{H^\pm}), indicating the exclusion of the light \mathcal{CP} -even Higgs boson via SM-Higgs searches at the LHC. In this region the LHC extends the LEP exclusion bounds for a SM-like Higgs to higher Higgs boson masses.

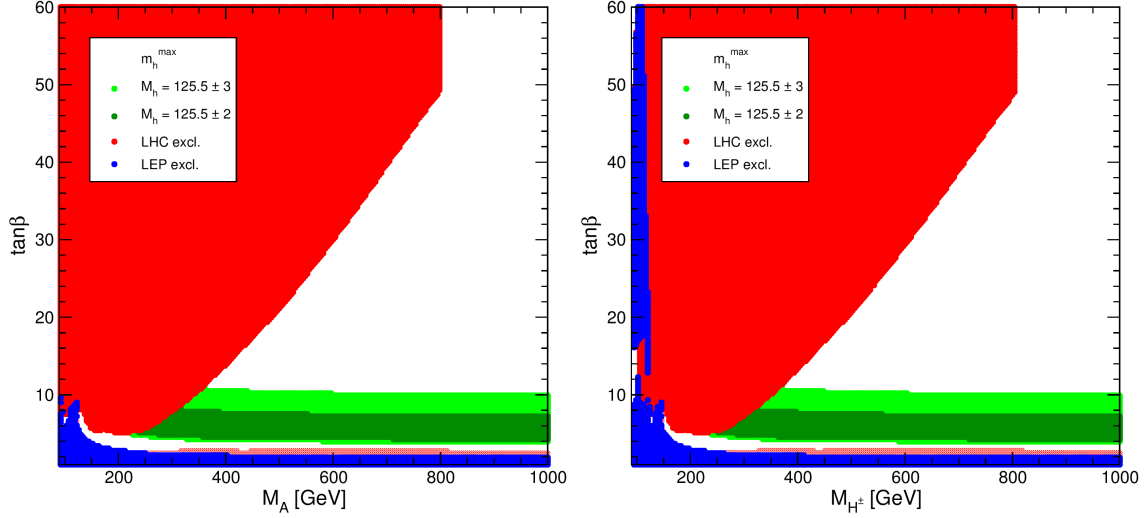


Figure 1: The M_A - $\tan\beta$ (left) and M_{H^\pm} - $\tan\beta$ (right) planes in the (updated) m_h^{\max} scenario, with excluded regions from direct Higgs searches at LEP (blue), and the LHC (solid red); the dotted (lighter) red region is excluded by LHC searches for a SM-like Higgs boson. The two green shades correspond to the parameters for which $M_h = 125.5 \pm 2$ (3) GeV, see text.

The two green colors in Fig. 1 indicate where $M_h = 125.5 \pm 2$ (3) GeV. As discussed above, the ± 3 GeV region should represent a reasonable combination of the current experimental and theoretical uncertainties. The fact that the LHC exclusion region from the SM Higgs searches does not exactly “touch” the green band is a consequence of taking into account the theoretical uncertainties in the prediction for the Higgs boson mass in determining the excluded regions. The incorporation of the theoretical uncertainties is also responsible for the fact that in Fig. 1 there is no excluded region from the SM Higgs searches at the LHC for $\tan\beta$ values above the green region. It may be useful to regard the green region as that favored by the LHC observation, even though other parameter regions exist that are not formally excluded (according to the prescription adopted in `HiggsBounds` [51]). The effects of the theory uncertainty of ± 3 GeV used in the evaluation of the experimental bounds are displayed in Fig. 2, where we *neglect* this theory uncertainty. It can be observed that large parts of the M_A - $\tan\beta$ plane (left) and of the M_{H^\pm} - $\tan\beta$ plane (right) would then be excluded in the m_h^{\max} scenario from the LHC searches for a SM-like Higgs boson. The resulting excluded region is shown in light red. In particular, for $\tan\beta$ values above the green band the predicted M_h value turns out to be *too high*.

Interpreting the light \mathcal{CP} -even Higgs as the new state at ~ 125.5 GeV, a new conservative lower bound on $\tan\beta$ in the MSSM can be obtained from the lowest values on the green bands in Fig. 1 (see Ref. [8] for details). Similarly, the lowest values of M_A and M_{H^\pm} in the green region (i.e., where the green region touches the excluded region from Higgs searches at the LHC) give a conservative lower bound on these parameters [8]. In particular, from the right plot of Fig. 1 it follows that $M_{H^\pm} < m_t$ is excluded for $M_{\text{SUSY}} = 1$ TeV (if the light \mathcal{CP} -even Higgs is interpreted as the new state at ~ 125.5 GeV). Raising M_{SUSY} to

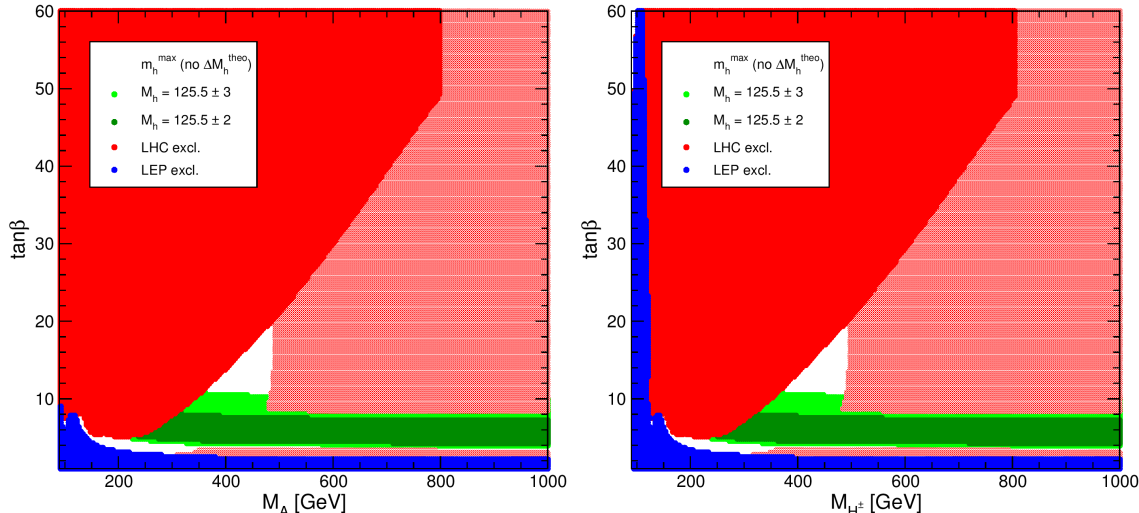


Figure 2: The M_A - $\tan\beta$ (left) and M_{H^\pm} - $\tan\beta$ (right) planes in the (updated) m_h^{\max} scenario, as shown in Fig. 1, but without taking into account a theory uncertainty in the M_h calculation of 3 GeV in the evaluation of the existing limits.

higher values, e.g. to 2000 GeV, one finds that $M_{H^\pm} < m_t$ might still be marginally allowed. These bounds could be improved by a more precise theoretical prediction and experimental determination of M_h , and more data on MSSM Higgs boson searches in the region of low values of M_A could clearly have an important impact.

It should finally be noted that the sensitivity of the searches for MSSM Higgs bosons in $\tau^+\tau^-$ and $b\bar{b}$ final states that determines the solid red region in Fig. 1 is significantly affected where additional decay modes of the heavy MSSM Higgs bosons are open. In particular, for sufficiently large values of M_A decays of the MSSM Higgs bosons H and A into charginos and neutralinos can have an important impact, depending on the parameters in the chargino/neutralino sector. This issue will be discussed in more detail below. Furthermore, interpreting the light \mathcal{CP} -even Higgs as the new state at ~ 125.5 GeV means that the decay $H \rightarrow hh$ is kinematically possible over a large part of the parameter space of the m_h^{\max} scenario (and of its variants that will be discussed below). This decay mode can be particularly important in the region of relatively low values of $\tan\beta$ that is favored in the m_h^{\max} scenario (see Refs. [35, 52] for details of the calculation.) As an example, for $M_A = 300$ GeV and $\tan\beta = 7$, i.e. close to the experimental limit from the Higgs searches at the LHC, we find $\text{BR}(H \rightarrow hh) = 12\%$. This branching ratio increases for lower values of $\tan\beta$. For $\tan\beta = 4.5$ we find $\text{BR}(H \rightarrow hh) = 27\%$. The two values quoted above are for $M_2 = 200$ GeV, where also competing decay modes into charginos and neutralinos are open. Increasing the SU(2) gaugino mass parameter to $M_2 = 2000$ GeV, thus increasing the masses of the charginos and neutralinos, yields $\text{BR}(H \rightarrow hh) = 19\%$ for $\tan\beta = 7$ and $\text{BR}(H \rightarrow hh) = 50\%$ for $\tan\beta = 4.5$ (for $M_A = 300$ GeV, as before). We encourage ATLAS and CMS to enhance the sensitivity of their searches for MSSM Higgs bosons by performing also dedicated searches for Higgs decays into SUSY particles (see the discussion below), where initial analyses can be found, e.g., in Ref. [53].

3.2 The m_h^{mod} scenario

As explained in the discussion of Fig. 1, the mass of the light \mathcal{CP} -even Higgs boson in the m_h^{max} scenario is in agreement with the discovery of a Higgs-like state only in a relatively small strip in the M_A - $\tan\beta$ plane at rather low $\tan\beta$. This was caused by the fact that the m_h^{max} scenario was designed to maximize the value of M_h , so that in the decoupling region this scenario yields M_h values that are higher than the observed mass of the signal. Departing from the parameter configuration that maximizes M_h , one naturally finds scenarios where in the decoupling region the value of M_h is close to the observed mass of the signal over a wide region of the parameter space. A convenient way of modifying the m_h^{max} scenario in this way is to reduce the amount of mixing in the stop sector, i.e. to reduce $|X_t/M_{\text{SUSY}}|$ compared to the value of ≈ 2 (FD calculation) that gives rise to the largest positive contribution to M_h from the radiative corrections. This can be done for both signs of X_t .

Accordingly, we propose an “ m_h^{mod} scenario” which is a modification of the m_h^{max} scenario consisting of a reduction of $|X_t/M_{\text{SUSY}}|$. We define two variants of this scenario, the $m_h^{\text{mod}+}$ and the $m_h^{\text{mod}-}$ scenario, which differ by their sign (and absolute value) of X_t/M_{SUSY} . While the positive sign of the product (μM_2) results in general in better agreement with the $(g-2)_\mu$ experimental results, the negative sign of the product (μA_t) yields in general (assuming minimal flavor violation) better agreement with the $\text{BR}(b \rightarrow s\gamma)$ measurements (see Ref. [54] for a recent analysis of the impact of other rare B decay observables, most notably $B_s \rightarrow \mu^+\mu^-$). The parameter settings for these two scenarios are:

$m_h^{\text{mod}+}$:

$$\begin{aligned}
m_t &= 173.2 \text{ GeV}, \\
M_{\text{SUSY}} &= 1000 \text{ GeV}, \\
\mu &= 200 \text{ GeV}, \\
M_2 &= 200 \text{ GeV}, \\
X_t^{\text{OS}} &= 1.5 M_{\text{SUSY}} \text{ (FD calculation)}, \\
X_t^{\overline{\text{MS}}} &= 1.6 M_{\text{SUSY}} \text{ (RG calculation)}, \\
A_b &= A_\tau = A_t, \\
m_{\tilde{g}} &= 1500 \text{ GeV}, \\
M_{\tilde{l}_3} &= 1000 \text{ GeV}.
\end{aligned} \tag{21}$$

$m_h^{\text{mod}-}$:

$$\begin{aligned}
m_t &= 173.2 \text{ GeV}, \\
M_{\text{SUSY}} &= 1000 \text{ GeV}, \\
\mu &= 200 \text{ GeV}, \\
M_2 &= 200 \text{ GeV}, \\
X_t^{\text{OS}} &= -1.9 M_{\text{SUSY}} \text{ (FD calculation)}, \\
X_t^{\overline{\text{MS}}} &= -2.2 M_{\text{SUSY}} \text{ (RG calculation)}, \\
A_b &= A_\tau = A_t, \\
m_{\tilde{g}} &= 1500 \text{ GeV}, \\
M_{\tilde{l}_3} &= 1000 \text{ GeV}.
\end{aligned} \tag{22}$$

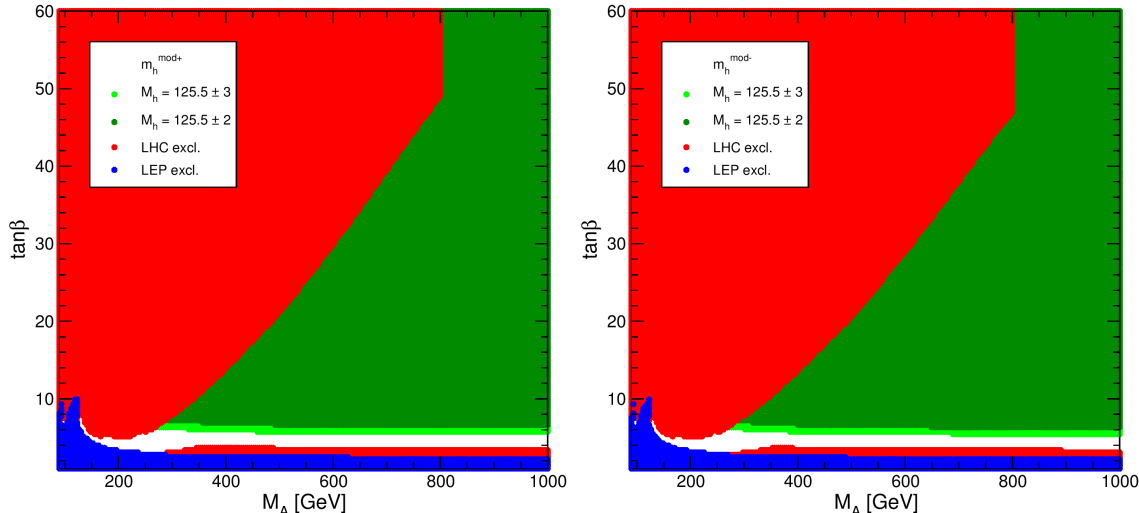


Figure 3: The M_A - $\tan\beta$ plane in the $m_h^{\text{mod}+}$ (left) and $m_h^{\text{mod}-}$ (right) scenarios. The colors show exclusion regions from LEP (blue) and the LHC (red), and the favored region $M_h = 125.5 \pm 2$ (3) GeV (green), see the text for details.

Figure 3 shows the bounds on the M_A - $\tan\beta$ parameter space in the $m_h^{\text{mod}+}$ (left) and $m_h^{\text{mod}-}$ (right) scenarios, using the same choice of colors as in the m_h^{max} scenario presented in the previous section, but from here on we show the full LHC exclusion region as solid red only.³ As anticipated, there is a large region of parameter space at moderate and large values of $\tan\beta$ where the mass of the light \mathcal{CP} -even Higgs boson is in good agreement with the mass value of the particle recently discovered at the LHC. Accordingly, the green area indicating the favored region now extends over almost the whole allowed parameter space of this scenario, with the exception of a small region at low values of $\tan\beta$. From Fig. 3 one can see that once the magnitude of X_t has been changed in order to bring the mass of the light \mathcal{CP} -even Higgs boson into agreement with the observed mass of the signal, the change of sign of this parameter has a minor impact on the excluded regions.

As mentioned above, the exclusion limits obtained from the searches for heavy MSSM Higgs bosons in the $\tau^+\tau^-$ and $b\bar{b}$ final states are significantly affected in parameter regions where additional decay modes of the heavy MSSM Higgs bosons are open. In particular, the branching ratios for the decay of H and A into charginos and neutralinos may become large at small or moderate values of $\tan\beta$, leading to a corresponding reduction of the branching ratios into $\tau^+\tau^-$ and $b\bar{b}$. In Fig. 4 we show again the $m_h^{\text{mod}+}$ (left) and $m_h^{\text{mod}-}$ (right) scenarios, where the excluded regions from the Higgs searches at LEP and the LHC are as before. In the upper row of Fig. 4 the color coding for the allowed region of the parameter space indicates the average value of the branching ratios for the decay of H and A into charginos and neutralinos (summed over all contributing final states).⁴ One can see from the plots that as a consequence of the relatively low values of μ and M_2 in this benchmark scenario decays of H and A into charginos and neutralinos are kinematically open essentially

³ The light red color in Fig. 4 has a different meaning.

⁴The branching ratios into charginos and neutralinos turn out to be very similar for the heavy \mathcal{CP} -even Higgs boson, H , and the \mathcal{CP} -odd Higgs boson, A , in this region of parameter space.

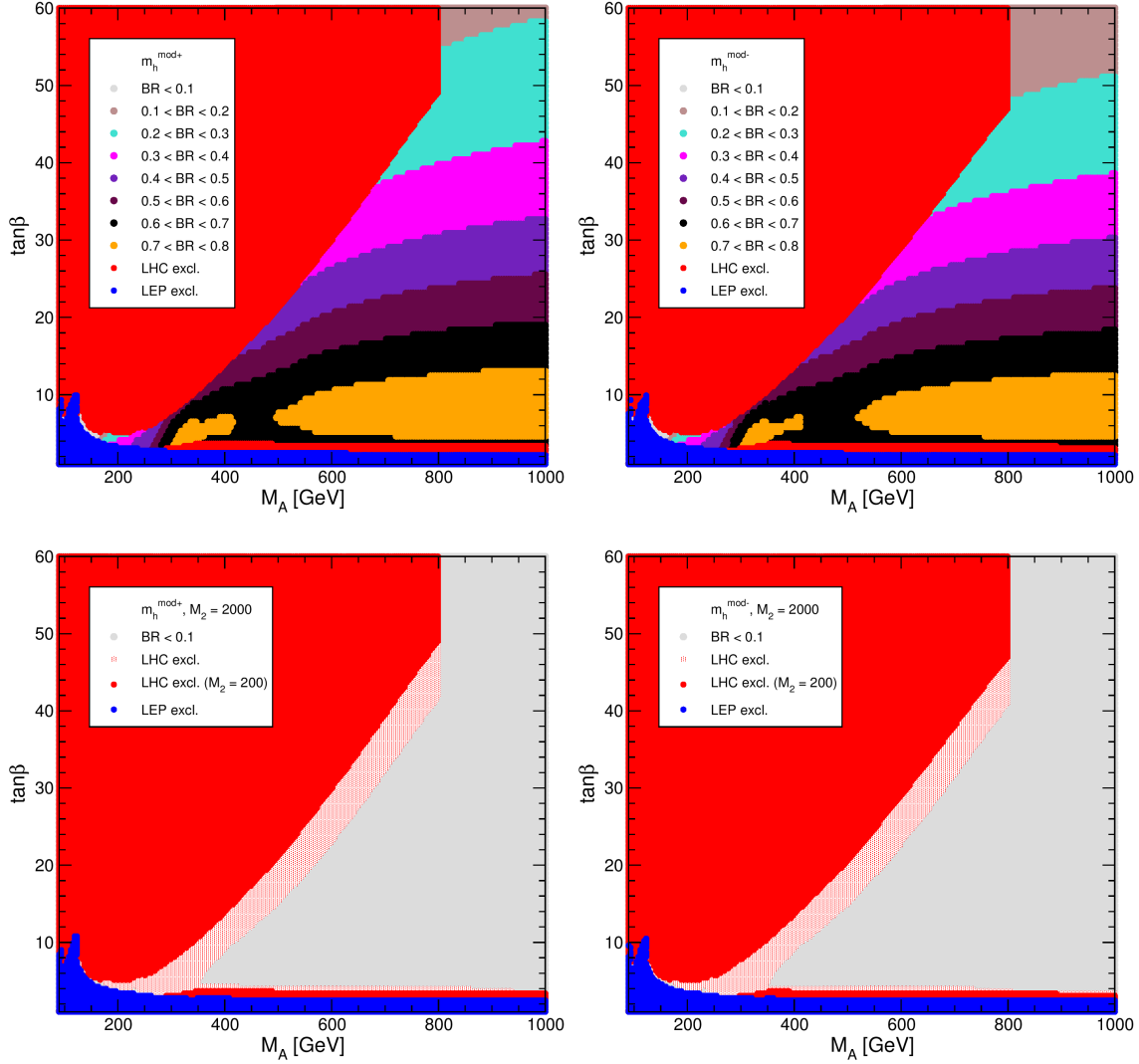


Figure 4: Upper row: The M_A - $\tan\beta$ plane in the $m_h^{\text{mod}+}$ (left) and the $m_h^{\text{mod}-}$ scenario (right). The exclusion regions are shown as in Fig. 3, while the color coding in the allowed region indicates the average total branching ratio of H and A into charginos and neutralinos. In the lower row $M_2 = 2000$ GeV is used, and the color coding for the branching ratios of H and A into charginos and neutralinos is as in the upper row. The regions excluded by the LHC searches are shown in light red in these plots. For comparison, the excluded regions for the case $M_2 = 200$ GeV (as given in the plots in the upper row) is overlaid (solid red).

in the whole allowed parameter space of the scenario, with the exception of a small region with rather small M_A . The branching ratios for the decays of H and A into charginos and neutralinos reach values in excess of 70% for small and moderate values of $\tan\beta$.

The impact of the corresponding reduction of the branching ratios of H, A into $\tau^+\tau^-$ and $b\bar{b}$ on the excluded region can be read off from the plots in the lower row of Fig. 4. In those plots we have set $M_2 = 2000$ GeV, which suppresses the decays of H and A into

charginos and neutralinos. The region excluded by the LHC searches for MSSM Higgs bosons is shown in light red for this case. Overlaid for comparison is the excluded region obtained for $M_2 = 200$ GeV, as given by the plots in the upper row (solid red). One can see that the impact of the decays into charginos and neutralinos on the excluded region in the M_A – $\tan \beta$ plane is sizable, amounting typically to a shift in the excluded value for $\tan \beta$ by more than $\Delta \tan \beta = 5$ for a given value of M_A .

As mentioned above, another decay mode that is kinematically possible over a large part of the parameter space of the m_h^{mod} scenarios is the decay rate of $H \rightarrow hh$. For $M_2 = 200$ GeV (plots in the upper row of Fig. 4) and $M_A = 300$ GeV we find in the $m_h^{\text{mod}+}$ ($m_h^{\text{mod}-}$) scenario $\text{BR}(H \rightarrow hh) = 12\%$ (11%) for $\tan \beta = 7$ and $\text{BR}(H \rightarrow hh) = 17\%$ (16%) for $\tan \beta = 6$. Increasing M_2 to $M_2 = 2000$ GeV (plots in the lower row of Fig. 4) suppresses the decays into charginos and neutralinos, and correspondingly enhances the decay $H \rightarrow hh$. For $M_A = 300$ GeV in the $m_h^{\text{mod}+}$ ($m_h^{\text{mod}-}$) scenario we obtain $\text{BR}(H \rightarrow hh) = 19\%$ (18%) for $\tan \beta = 7$ and $\text{BR}(H \rightarrow hh) = 29\%$ (27%) for $\tan \beta = 6$. As already mentioned, we encourage ATLAS and CMS to enhance the sensitivity of their searches for MSSM Higgs bosons by performing also dedicated searches for Higgs decays into SUSY particles and into a pair of lighter Higgs bosons.

For the benchmarks proposed in this paper a certain value for the parameter μ is specified. However, we suggest to investigate the impact of an enhancement or suppression of the bottom Yukawa coupling by varying the parameter μ according to Eq. (19). For the Higgs decays into $\tau^+\tau^-$, see Eq. (1), a partial cancellation of the associated Δ_b corrections occurs between the contributions to the production and the decay, leading to a relatively mild dependence on the bottom Yukawa coupling and therefore on Δ_b [19]. On the other hand, for the associated production and decay into bottom quarks, see Eq. (2), the Δ_b corrections enter in a similar way for the production and decay part, so that their overall effect is significantly larger, leading to a more pronounced dependence on the sign and size of the μ parameter [19]. Negative values of μ lead to a stronger bottom-quark Yukawa coupling and therefore a larger production rate and a larger parameter range exclusion. The bounds on the parameter space

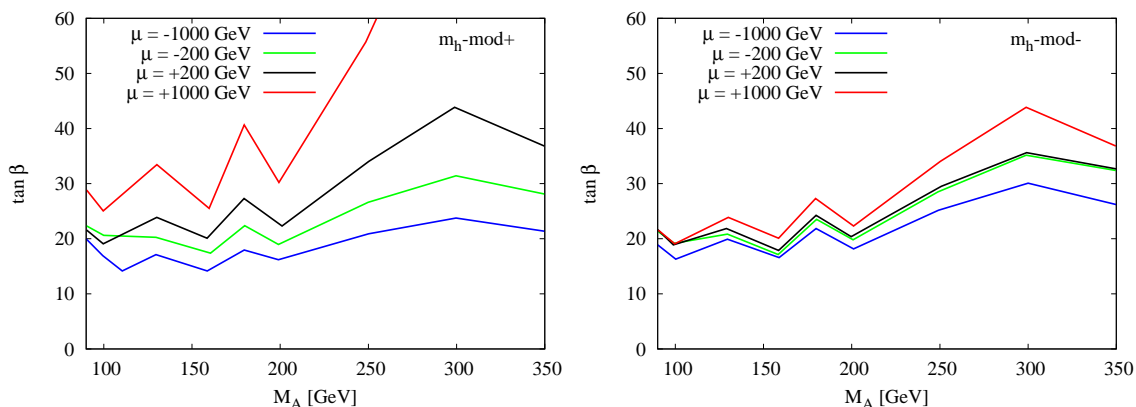


Figure 5: Exclusion limits from the most recent CMS analysis of the channel $b\bar{b}\phi, \phi \rightarrow b\bar{b}$ (with $\phi = h, H, A$) [55] are presented in the M_A – $\tan \beta$ plane for the scenarios $m_h^{\text{mod}+}$ (left) and $m_h^{\text{mod}-}$ (right) with variation of the μ parameter as indicated by the legend.

from this channel tend to be weaker than those from $\tau\tau$ searches, and they are therefore not explicitly visible in Fig. 3. In order to display the effect of the corrections to the bottom Yukawa coupling we focus now explicitly on the channel $b\bar{b}\phi, \phi \rightarrow b\bar{b}$, where $\phi = h, H, A$. Using the latest result from CMS for this channel [55], Fig. 5 shows the reach in the M_A – $\tan\beta$ plane of the $m_h^{\text{mod}+}$ (left) and $m_h^{\text{mod}-}$ (right) scenarios for $\mu = \pm 200$ GeV, ± 1000 GeV (see also [56]).⁵ In the $m_h^{\text{mod}+}$ scenario one can observe a very large variation with the sign and absolute value of μ . For example, for $M_A = 250$ GeV one finds for $\mu = -1000$ GeV an exclusion in $\tan\beta$ down to about $\tan\beta = 20$, while for the reversed sign of μ the excluded region starts only above $\tan\beta = 50$. The dependence on μ is less pronounced in the $m_h^{\text{mod}-}$ scenario, i.e. for negative values of X_t , which is a consequence of a partial compensation between the main contributions to Δ_b , see Eq. (14).

3.3 The light stop scenario

The measured value of the lightest \mathcal{CP} -even Higgs mass of about 125.5 GeV may only be achieved in the MSSM by relatively large radiative contributions from the top–stop sector. It is well known that this can only be obtained if the mixing parameter X_t in the stop sector is larger than the average stop mass. The dependence of M_h on the stop mass scale is logarithmic and allows for values of M_{SUSY} below the TeV scale. Values of M_{SUSY} significantly below the TeV scale are still possible if X_t is close to the value that maximizes the lightest \mathcal{CP} -even Higgs mass (or, to a lesser extent, close to the maximum for negative values of X_t). Such a large value of $|X_t|$ and a relatively low value of M_{SUSY} necessarily lead to the presence of a light stop. Such a light stop may be searched for in direct production at the LHC, but has also a relevant impact on the lightest \mathcal{CP} -even Higgs production rates. In particular, a light stop may lead to a relevant modification of the gluon fusion rate [17, 57].

The contribution of light stops to the gluon fusion amplitude may be parametrized in terms of the physical stop masses and the mixing parameter. Making use of low energy theorems [58] it is easy to see that the stops give rise to an additional contribution to the gluon fusion amplitude which is approximately given by [59]

$$\delta\mathcal{A}_{hgg}/\mathcal{A}_{hgg}^{\text{SM}} \simeq \frac{m_t^2}{4m_{t_1}^2 m_{t_2}^2} (m_{t_1}^2 + m_{t_2}^2 - X_t^2) , \quad (23)$$

where $\mathcal{A}_{hgg}^{\text{SM}}$ denotes the gluon fusion amplitude in the SM. Values of X_t in the range $2M_{\text{SUSY}} \lesssim X_t \lesssim 2.5M_{\text{SUSY}}$ then lead to negative contributions to this amplitude and to reduced values of the gluon fusion rate. We propose a *light stop* scenario with the following parameters,

light stop:

$$\begin{aligned} m_t &= 173.2 \text{ GeV}, \\ M_{\text{SUSY}} &= 500 \text{ GeV}, \\ \mu &= 350 \text{ GeV}, \\ M_2 &= 350 \text{ GeV}, \end{aligned}$$

⁵We have verified our implementation of this limit against the results from CMS [55], which are given for the (original) m_h^{max} scenario with $\mu = \pm 200$ GeV. The “zig-zag”-type variation of the bounds originates from the original bounds in Ref. [55].

$$\begin{aligned}
X_t^{\text{OS}} &= 2.0 M_{\text{SUSY}} \text{ (FD calculation),} \\
X_t^{\overline{\text{MS}}} &= 2.2 M_{\text{SUSY}} \text{ (RG calculation),} \\
A_b &= A_t = A_\tau, \\
m_{\tilde{g}} &= 1500 \text{ GeV,} \\
M_{\tilde{l}_3} &= 1000 \text{ GeV.}
\end{aligned} \tag{24}$$

These parameters lead to a lighter stop and a heavier stop mass of about 325 GeV and 670 GeV, respectively, and a negative correction of the gluon fusion amplitude of about 8%. The *light stop* scenario can be regarded as an update of the *gluophobic Higgs* scenario defined in Ref. [17].

The values of μ and M_2 in the *light stop* scenario have been chosen to be in agreement with the current exclusion bounds on direct light stop production at the LHC [60]. The two-body decay modes that are kinematically open are $\tilde{t}_1 \rightarrow b\tilde{\chi}_1^+$ and $\tilde{t}_1 \rightarrow c\tilde{\chi}_1^0$ with $m_{\tilde{\chi}_1^\pm} \approx 295$ GeV and $m_{\tilde{\chi}_1^0} \approx 163$ GeV. The first decay results in very soft decay products. While the latter decay is expected to be suppressed in minimal flavor violating schemes, it could in general be sizable. Analyses have been performed at the Tevatron [61]; however, currently there are no dedicated LHC searches in this channel. If this channel turned out to be relevant, due to its difficult final state it would pose a challenge to the experimental analyses.

There is also a correction to the diphoton amplitude, but since in the diphoton case the dominant SM contribution comes from W loops, which are of opposite sign and about a factor 4 larger than the top contributions, the stop contributions lead to only a small modification, smaller than about 3%, of this amplitude.

Figure 6 shows the M_A – $\tan\beta$ plane in the *light stop* scenario, as well as a comparison of the gluon fusion rates for h production to those obtained in the SM. For this comparison,

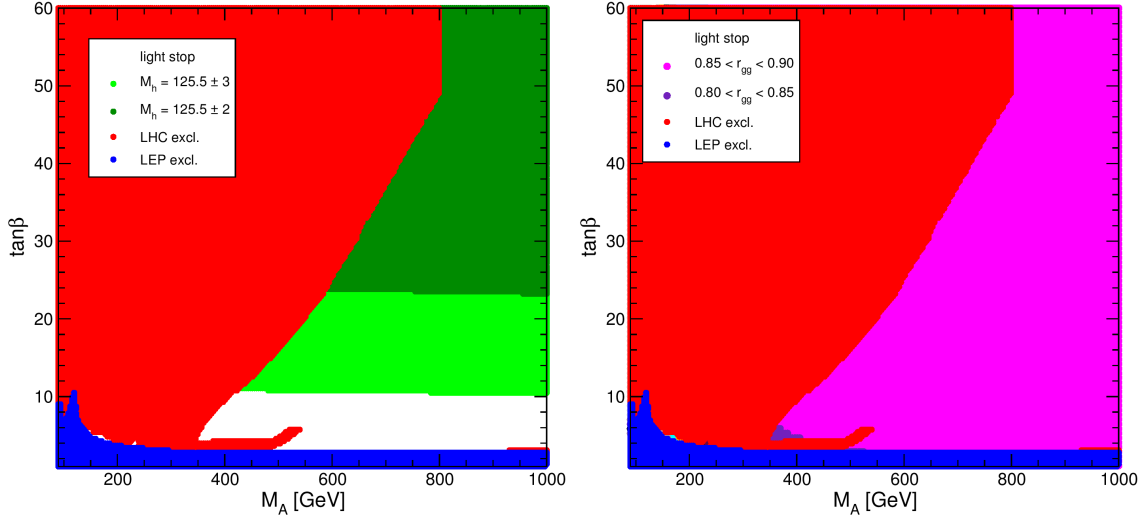


Figure 6: The M_A – $\tan\beta$ plane in the *light stop* scenario; left: with the same color coding as in Fig. 3; right: the resulting suppression of the gluon fusion rate, as indicated by the legend.

we define the quantity

$$r_{gg} = \frac{\Gamma(h \rightarrow gg)_{\text{MSSM}}}{\Gamma(h \rightarrow gg)_{\text{SM}}}, \quad (25)$$

which gives a rough approximation of the relative suppression of $\sigma(gg \rightarrow h)_{\text{MSSM}}$. The bounds on the parameter space (as before obtained with **HiggsBounds**) are similar to the ones obtained in the m_h^{mod} scenarios. However, the gluon fusion rate is between 10% and 15% lower than in the SM, as expected from Eq. (23).⁶

3.4 The light stau scenario

While light stops may lead to a large modification of the gluon fusion rate, with a relative minor effect on the diphoton rate, it has been shown that light staus, in the presence of large mixing, may lead to important modifications of the diphoton decay width of the lightest \mathcal{CP} -even Higgs boson, $\Gamma(h \rightarrow \gamma\gamma)$ [10, 62]. Large mixing in the stau sector may happen naturally for large values of $\tan\beta$, for which the mixing parameter $X_\tau = A_\tau - \mu \tan\beta$ becomes large. Similarly to the modifications of the gluon fusion rate in the *light stop* scenario, one can use the low energy Higgs theorems [58] to obtain the modifications of the decay rate of the Higgs boson to photon pairs. The correction to the amplitude of Higgs decays to diphotons is approximately given by [10, 59]

$$\delta\mathcal{A}_{h\gamma\gamma}/\mathcal{A}_{h\gamma\gamma}^{\text{SM}} \simeq -\frac{2 m_\tau^2}{39 m_{\tilde{\tau}_1}^2 m_{\tilde{\tau}_2}^2} (m_{\tilde{\tau}_1}^2 + m_{\tilde{\tau}_2}^2 - X_\tau^2), \quad (26)$$

where $\mathcal{A}_{h\gamma\gamma}^{\text{SM}}$ denotes the diphoton amplitude in the SM.

Due to the large $\tan\beta$ enhancement X_τ is naturally much larger than the stau masses and hence the corrections are positive and become significant for large values of $\tan\beta$. As stressed above, the current central value of the measured diphoton rate of the state discovered at the LHC is somewhat larger than the expectations for a SM Higgs, which adds motivation for investigating the phenomenology of a scenario with an enhanced diphoton rate. We therefore propose a *light stau* scenario. In the definition of the parameters we distinguish the cases whether or not τ mass threshold corrections, Δ_τ , are incorporated in the computation of the stau spectrum (this is the case in **CPsuperH**, but not in the present version of **FeynHiggs**). We mark the case where those corrections are included as “(Δ_τ calculation)”. We define the parameters of the *light stau* scenario as follows:

light stau:

$$\begin{aligned} m_t &= 173.2 \text{ GeV}, \\ M_{\text{SUSY}} &= 1000 \text{ GeV}, \\ \mu &= 500 \text{ GeV}, \end{aligned}$$

⁶The feature visible in the LHC excluded region for about $M_A = 500$ GeV and low values of $\tan\beta$ is caused by the fact that **HiggsBounds** uses only the channel with the highest expected sensitivity for determining whether a parameter point is excluded. The shape of the excluded region is caused by a boundary to a different channel that has the highest expected sensitivity for exclusion but whose observed limit turns out not to provide an exclusion of this parameter region. Features of this kind are expected to be absent in dedicated combined analyses that allow to simultaneously take into account information from more than one channel.

$$\begin{aligned}
&\mu = 450 \text{ GeV } (\Delta_\tau \text{ calculation}), \\
&M_2 = 200 \text{ GeV}, \\
&M_2 = 400 \text{ GeV } (\Delta_\tau \text{ calculation}), \\
&X_t^{\text{OS}} = 1.6 M_{\text{SUSY}} \text{ (FD calculation)}, \\
&X_t^{\overline{\text{MS}}} = 1.7 M_{\text{SUSY}} \text{ (RG calculation)}, \\
&A_b = A_t, \\
&A_\tau = 0, \\
&m_{\tilde{g}} = 1500 \text{ GeV}, \\
&M_{\tilde{l}_3} = 245 \text{ GeV}, \\
&M_{\tilde{l}_3} = 250 \text{ GeV } (\Delta_\tau \text{ calculation}).
\end{aligned} \tag{27}$$

Figure 7 shows the M_A – $\tan\beta$ plane in the *light stau* scenario (left), as well as comparison of the $h \rightarrow \gamma\gamma$ width to the SM case (right). Concerning the exclusion bounds from the Higgs searches at LEP and the LHC, the main difference with respect to the m_h^{mod} scenarios is present at low values of $\tan\beta$, where the LHC exclusion in the *light stau* scenario is somewhat stronger. This results from a suppression of the decays into charginos and neutralinos caused by the relatively large (default) value of μ in the *light stau* scenario. The right panel shows the enhancement of the diphoton decay rate of the lightest \mathcal{CP} -even Higgs boson with respect to the SM (with $r_{\gamma\gamma}$ defined analogously to r_{gg} in Eq. (25)). As expected, a significant enhancement is present at large values of $\tan\beta > 50$, for which the lightest stau approaches a mass of about 100 GeV, close to the LEP limit for the stau mass [49]. For non-zero values of A_τ in this scenario, the coupling of the down-type fermions to the lightest Higgs boson may be modified [10]. The decay rate of H/A into staus can also become sizable, see the discussion in Sect. 3.5.

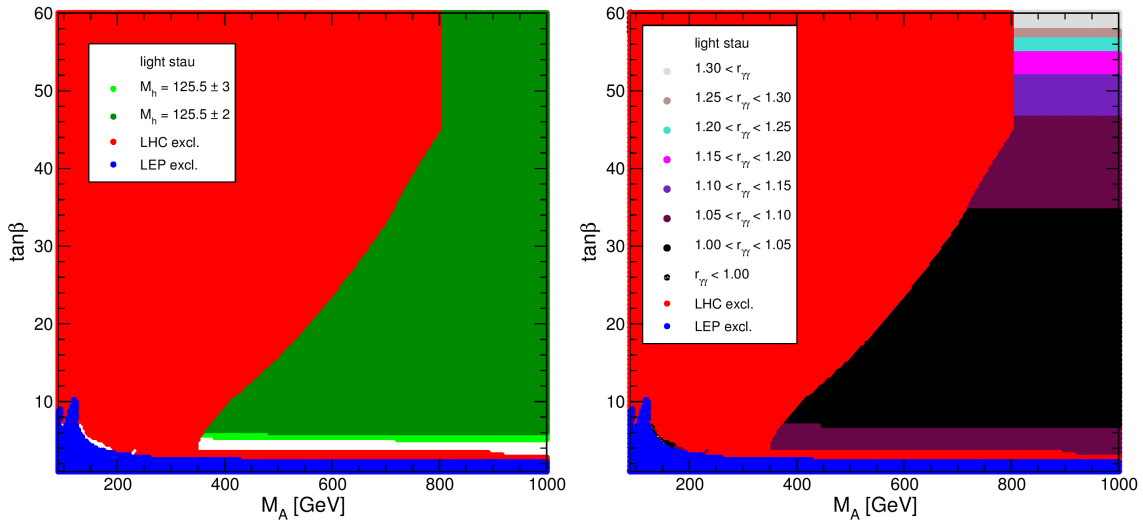


Figure 7: Left: The M_A – $\tan\beta$ plane in the *light stau* scenario, with the same color coding as in Fig. 3. Right: The effect of light staus on the decay rate $h \rightarrow \gamma\gamma$, where the quantity $r_{\gamma\gamma}$ is defined in analogy to r_{gg} in Eq. (25).

3.5 The τ -phobic Higgs scenario

Besides the loop effects on the Higgs vertices described in the previous sections, also propagator-type corrections involving the mixing between the two \mathcal{CP} -even Higgs bosons of the MSSM can have an important impact. In particular, this type of corrections can lead to relevant modifications of the Higgs couplings to down-type fermions, which can approximately be taken into account via an effective mixing angle α_{eff} (see Ref. [63]). This modification occurs for large values of the $A_{t,b,\tau}$ parameters and large values of μ and $\tan\beta$.⁷

The scenario that we propose can be regarded as an update of the *small* α_{eff} scenario proposed in Ref. [17]. The parameters are:

τ -phobic Higgs:

$$\begin{aligned}
m_t &= 173.2 \text{ GeV}, \\
M_{\text{SUSY}} &= 1500 \text{ GeV}, \\
\mu &= 2000 \text{ GeV}, \\
M_2 &= 200 \text{ GeV}, \\
X_t^{\text{OS}} &= 2.45 M_{\text{SUSY}} \text{ (FD calculation)}, \\
X_t^{\overline{\text{MS}}} &= 2.9 M_{\text{SUSY}} \text{ (RG calculation)}, \\
A_b &= A_\tau = A_t, \\
m_{\tilde{g}} &= 1500 \text{ GeV}, \\
M_{\tilde{l}_3} &= 500 \text{ GeV}.
\end{aligned} \tag{28}$$

The relatively low value of $M_{\tilde{l}_3} = 500 \text{ GeV}$ and the large value of μ give rise to rather light staus also in the τ -phobic Higgs scenario, in particular in the region of large $\tan\beta$. The corrections from the stau sector have an important influence on the Higgs couplings to down-type fermions in this scenario. Furthermore, in this scenario decays of the heavy \mathcal{CP} -even Higgs boson into light staus, $H \rightarrow \tilde{\tau}_1^+ \tilde{\tau}_1^-$, occur with a large branching fraction in the region of large $\tan\beta$ and sufficiently high M_A . For example, for $M_A = 800 \text{ GeV}$ and $\tan\beta = 45$, we obtain $\text{BR}(H \rightarrow \tilde{\tau}_1^+ \tilde{\tau}_1^-) = 67\%$.

Figure 8 shows the bounds on the M_A - $\tan\beta$ parameter space in the τ -phobic Higgs scenario. As in the *light stau* scenario, the most important modification with respect to the m_h^{mod} scenarios is a larger exclusion at low values of $\tan\beta$ induced by a decrease of the decay rate into charginos and neutralinos.

Figure 9 shows the modification of the decay rate for the lightest \mathcal{CP} -even Higgs boson into bottom quarks (r_{bb}) and τ -leptons ($r_{\tau\tau}$), both defined analogously to r_{gg} , see Eq. (25). The variations are most important at large values of $\tan\beta$, and they increase for smaller values of M_A , where the LHC exclusion limit from MSSM Higgs searches becomes very significant. Still, as can be seen from the figure, modifications of the partial Higgs decay width into $\tau^+\tau^-$ larger than 20%, and of the decay width into bottom quarks larger than 10% may occur within this scenario.

⁷ Large values of $A_{t,b,\tau}$ and μ are in principle constrained by the requirement that no charge and color breaking minima should appear in the potential [64], or at least that there is a sufficiently long-lived metastable vacuum. However, a detailed analysis of this issue is beyond the scope of this paper, and we leave it for a future analysis.

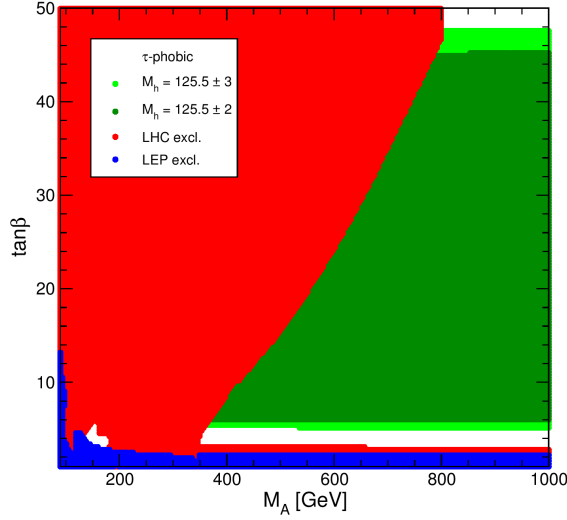


Figure 8: The M_A – $\tan\beta$ plane in the τ -phobic Higgs scenario. The color coding is the same as in Fig. 3.

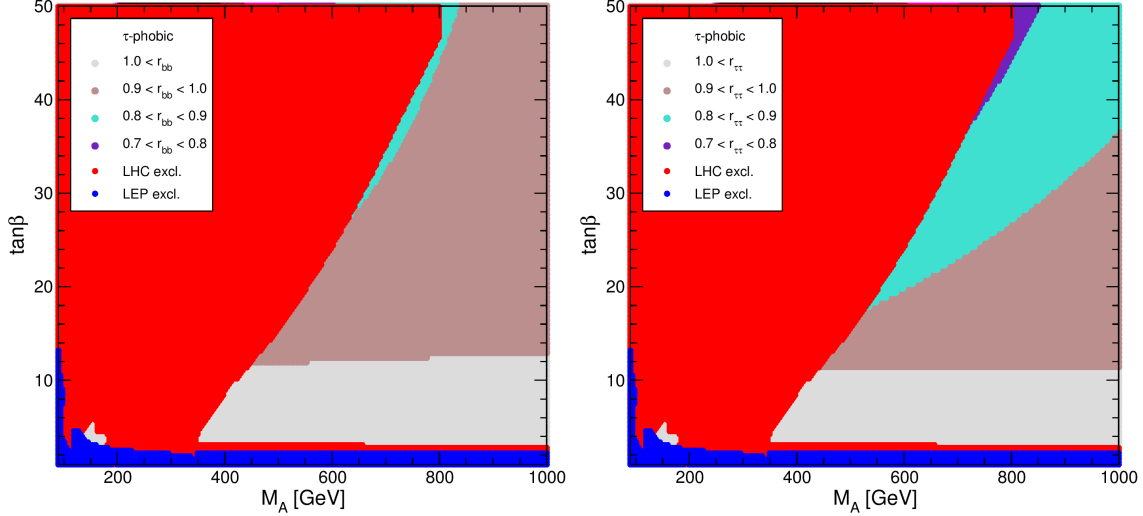


Figure 9: Modification of the decay rate for the lightest \mathcal{CP} -even Higgs boson into bottom quarks (r_{bb} , left) and τ -leptons ($r_{\tau\tau}$, right) in the τ -phobic Higgs scenario, where r_{bb} and $r_{\tau\tau}$ are defined in analogy to r_{gg} in Eq. (25).

3.6 The low- M_H scenario

As it was pointed out in Refs. [8, 11, 12], besides the interpretation of the Higgs-like state at ~ 125.5 GeV in terms of the light \mathcal{CP} -even Higgs boson of the MSSM it is also possible, at least in principle, to identify the observed signal with the *heavy* \mathcal{CP} -even Higgs boson of the MSSM. In this case the Higgs sector would be very different from the SM case, since all five MSSM Higgs bosons would be light. The heavy \mathcal{CP} -even Higgs boson would have a

mass around 125.5 GeV and behave roughly SM-like, while the light \mathcal{CP} -even Higgs boson of the MSSM would have heavily suppressed couplings to gauge bosons. Due to the rather spectacular phenomenology of such a scenario, the available parameter space is already affected by existing search limits, and the prospects for discovering a non-SM like Higgs in the near future would be very good.

The most relevant limits probing such a scenario at present arise from the searches for MSSM Higgs bosons in the $gg, b\bar{b} \rightarrow h, H, A \rightarrow \tau\tau$ channel, but also the search for a light charged Higgs in top quark decays has an interesting sensitivity. The results for the $gg, b\bar{b} \rightarrow h, H, A \rightarrow \tau\tau$ channel have recently been updated by CMS [65]. However, it is difficult to assess the impact of those new results on the viability of such a scenario, since they have been presented only for the m_h^{\max} scenario (i.e., no cross section limits have been provided which could readily be applied to other scenarios; an attempt to incorporate a rough estimate of the new CMS result has been made in `HiggsBounds 4.0.0-beta` [51], which we have used for producing the plots in this paper). In view of the rich and interesting phenomenology, we include a scenario of this kind among the benchmarks that we propose. In particular, this scenario could provide a useful benchmark for the ongoing charged Higgs boson searches in the MSSM.

In this scenario we deviate from the definition of an M_A - $\tan\beta$ plane, since it is clear that a relatively small value of M_A (and correspondingly M_{H^\pm}) is required. M_A is therefore fixed to $M_A = 110$ GeV (other choices for M_A in this low-mass region would also be possible), and instead μ is varied. Otherwise we choose the same parameters as for the τ -*phobic Higgs* scenario, with the exception that we set $M_{\tilde{l}_3} = 1000$ GeV, while the value in the τ -*phobic Higgs* scenario is $M_{\tilde{l}_3} = 500$ GeV (see the discussion above). Accordingly, the parameters proposed for this scenario are:⁸

low- M_H :

$$\begin{aligned}
m_t &= 173.2 \text{ GeV}, \\
M_A &= 110 \text{ GeV}, \\
M_{\text{SUSY}} &= 1500 \text{ GeV}, \\
M_2 &= 200 \text{ GeV}, \\
X_t^{\text{OS}} &= 2.45 M_{\text{SUSY}} \text{ (FD calculation)}, \\
X_t^{\overline{\text{MS}}} &= 2.9 M_{\text{SUSY}} \text{ (RG calculation)}, \\
A_b &= A_\tau = A_t, \\
m_{\tilde{g}} &= 1500 \text{ GeV}, \\
M_{\tilde{l}_3} &= 1000 \text{ GeV}.
\end{aligned} \tag{29}$$

Instead of M_A one can also use M_{H^\pm} as input parameter, as it is done, e.g., in `CPsuperH`. In this case one should choose as input value $M_{H^\pm} = 132$ GeV, leading to very similar phenomenology.

In Fig. 10 we show the μ - $\tan\beta$ plane in the *low- M_H* scenario. The green shades indicate the region where $M_H = 125.5 \pm 2(3)$ GeV. The yellow and black areas also have $M_H = 125.5 \pm 3$ GeV, where the yellow area additionally satisfies the requirement that the rates

⁸ The remark made in the previous section about the constraints from charge and color breaking minima in the scalar potential applies also here.

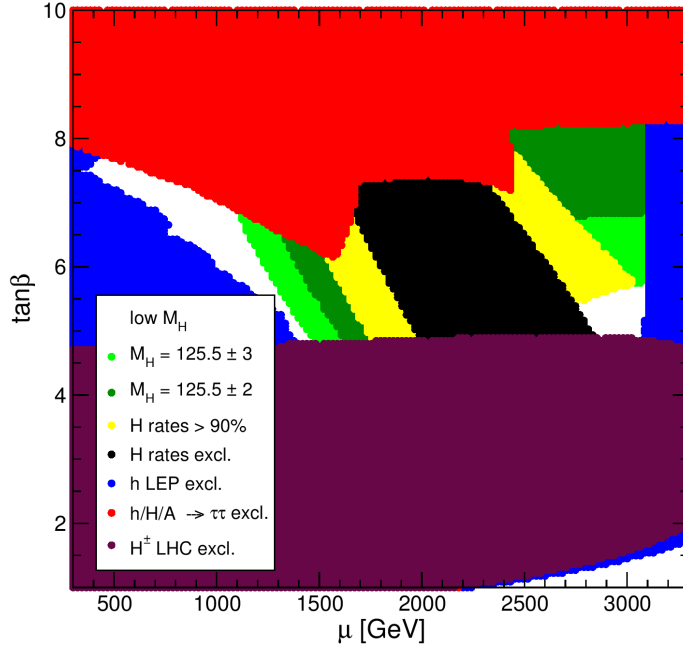


Figure 10: Experimentally favored and excluded regions in the μ - $\tan\beta$ plane in the $low\text{-}M_H$ scenario. Details of the color coding (as indicated in the legend) are described in the text.

for the $gg \rightarrow H$, $H \rightarrow \gamma\gamma$ and $H \rightarrow ZZ^*$ channels, as approximated by ($X = \gamma, Z$)

$$R_{XX} = \frac{\Gamma(H \rightarrow gg)_{\text{MSSM}} \times \text{BR}(H \rightarrow XX)_{\text{MSSM}}}{\Gamma(H \rightarrow gg)_{\text{SM}} \times \text{BR}(H \rightarrow XX)_{\text{SM}}} , \quad (30)$$

are at least at 90% of their SM value for the same Higgs mass. The black region in Fig. 10 indicates where the rates for H decay to gauge bosons become too high, such that these points are excluded by HiggsBounds. As before, the blue area is excluded by LEP Higgs searches, whereas the solid red is excluded from LHC searches for the neutral MSSM Higgs bosons, h , H and A in the $\tau^+\tau^-$ decay channel. The purple region is excluded by charged Higgs boson searches at the LHC. The white area at very large values of μ and low $\tan\beta$ is unphysical, i.e. this parameter region is theoretically inaccessible.

One can see from Fig. 10 that, as expected, such a scenario is confined to a relatively small range of $\tan\beta$ values (and, as discussed above, the same holds for M_A). It is interesting to note that the searches for all five MSSM Higgs bosons contribute in a significant way to the excluded regions displayed in Fig. 10. Concerning the light \mathcal{CP} -even Higgs boson, within the yellow region in Fig. 10 its mass turns out to be rather low, in the range $77 \text{ GeV} \lesssim M_h \lesssim 102 \text{ GeV}$, i.e. significantly below the LEP limit for a SM-like Higgs [13]. The couplings of the light \mathcal{CP} -even Higgs boson to gauge bosons are heavily suppressed in this region, leading to rates for the relevant cross sections that are typically smaller by a factor of 2–10 than the LEP limits [13].

While the existing limits from the searches for the MSSM Higgs bosons constrain the parameter space of the $low\text{-}M_H$ scenario, according to our assessment based on HiggsBounds 4.0.0-beta there remains an interesting parameter region that is unexcluded, as displayed in Fig. 10. The proposed $low\text{-}M_H$ benchmark scenario is intended to facilitate a proper

experimental analysis that will answer the question whether scenario giving rise to Higgs phenomenology that is very different from the SM case is still viable in the MSSM. As discussed above, besides the searches for neutral MSSM Higgs bosons in $\tau^+\tau^-$ final states also charged Higgs searches have a high sensitivity for probing this scenario. In order to investigate the prospects for charged Higgs searches in top quark decays in more detail, we show in Fig. 11 the predictions for $\text{BR}(t \rightarrow H^\pm b)$ (denoted as “BR” in the plot) in the unexcluded region of the μ - $\tan\beta$ plane of the *low- M_H* scenario. One observes that this branching ratio is just below the current experimental limits [66], which are at the level of 1%.

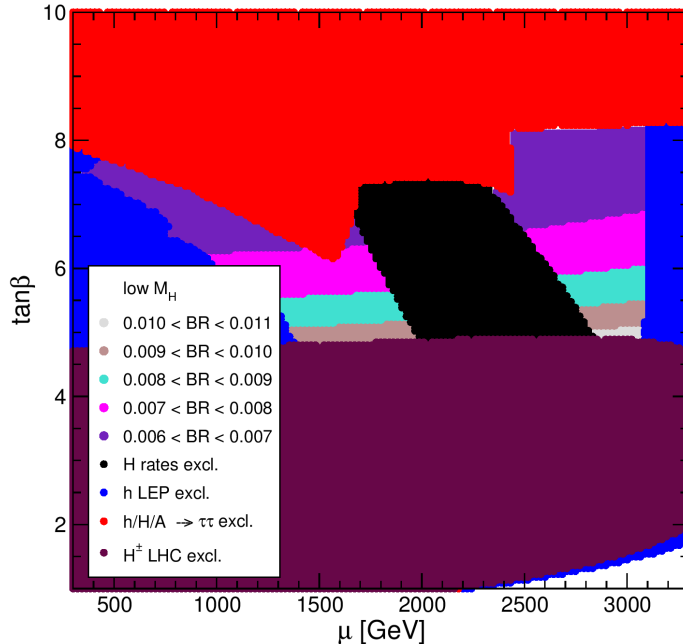


Figure 11: Values of $\text{BR}(t \rightarrow H^\pm b)$ (denoted as “BR”) in the μ - $\tan\beta$ plane in the *low- M_H* scenario. The experimentally excluded regions are indicated as in Fig. 10.

4 Conclusions

In this paper we have proposed new benchmark scenarios for MSSM Higgs boson searches at the LHC. The proposed benchmarks are expressed in terms of low-energy MSSM parameters and are restricted to the (\mathcal{CP} -conserving) case of real parameters. The benchmark scenarios take into account the recent discovery of a Higgs-like state at ~ 125.5 GeV, i.e. over a wide range of their parameter space they are compatible with both the mass and the detected production rates of the observed signal. This refers to the interpretation of the signal in terms of the light \mathcal{CP} -even Higgs boson of the MSSM, with the exception of the *low- M_H* scenario, where the observed signal is interpreted as the heavier \mathcal{CP} -even Higgs boson. For each scenario we have investigated the impact on the parameter space from the current exclusion bounds from Higgs searches at LEP, the Tevatron and the LHC (taking both

experimental and theory uncertainties into account). The benchmark scenarios have been chosen to demonstrate certain features of MSSM Higgs phenomenology.

The proposed set of benchmarks comprises a slightly updated version of the well-known m_h^{\max} scenario, which can be used to obtain conservative lower bounds on M_A , M_{H^\pm} and $\tan\beta$ via the interpretation of the light \mathcal{CP} -even Higgs as the newly observed state at ~ 125.5 GeV (including theoretical uncertainties). Furthermore we propose a *modified scenario* (m_h^{mod}), which differs from the m_h^{\max} scenario by reducing the mixing in the stop sector (parametrized by $|X_t/M_{\text{SUSY}}|$) compared to the value that maximizes M_h . Two versions of this scenario are proposed, one with a positive and one with a negative sign of X_t . Within (both versions of) the m_h^{mod} scenario the light \mathcal{CP} -even Higgs boson can be interpreted as the newly discovered state within the whole parameter space of the M_A – $\tan\beta$ plane that is unexcluded by limits from Higgs searches at LEP and the LHC, except for a small region with very small values of $\tan\beta$. We expect the m_h^{mod} scenario to be useful for the future interpretations of the searches for the heavy MSSM Higgs bosons H , A and H^\pm .

As we have discussed in some detail for the m_h^{\max} and m_h^{mod} scenarios, the searches for the heavy MSSM Higgs bosons H and A in the usual channels with SM fermions in the final state are significantly affected in parameter regions where decays of H and A into supersymmetric particles are possible. In particular, we have discussed decays into charginos and neutralinos as well as decays into staus. Furthermore, decays of the heavy \mathcal{CP} -even Higgs boson into a pair of light \mathcal{CP} -even Higgs bosons can be important. We encourage ATLAS and CMS to enhance the sensitivity of their searches for MSSM Higgs bosons by performing also dedicated searches for Higgs decays into SUSY particles and into a pair of lighter Higgs bosons.

We have also defined the *light stop* scenario, which has $m_{\tilde{t}_1} \approx 325$ GeV and $m_{\tilde{t}_2} \approx 670$ GeV. The stops give a sizable contribution to the $\sigma(gg \rightarrow h)$ production rate. Similarly, we define the *light stau* scenario, where the light staus can enhance $\Gamma(h \rightarrow \gamma\gamma)$ substantially at high values of $\tan\beta$. We have furthermore proposed the *τ -phobic Higgs* scenario, which exhibits potentially sizable variations of $\Gamma(h \rightarrow b\bar{b})$ and $\Gamma(h \rightarrow \tau\tau)$ with respect to their SM values. For the m_h^{\max} , m_h^{mod} and *light stop* scenarios we propose to investigate several values (and in particular both signs) of the parameter μ , which has an important impact on the bottom Yukawa coupling via the corrections involving the quantity Δ_b .

Finally, we define the *low- M_H* scenario, which interprets the *heavy* \mathcal{CP} -even Higgs boson as the newly discovered state at ~ 125.5 GeV. Since this scenario by definition requires a low value of M_A , we keep M_A fixed and instead vary μ as a free parameter, i.e. the μ – $\tan\beta$ parameter space is investigated. In most of the allowed parameter space the mass of the heavy \mathcal{CP} -even Higgs boson is close to 125.5 GeV, and its production and decay rates are SM-like. The light \mathcal{CP} -even Higgs boson, on the other hand, has heavily suppressed couplings to gauge bosons and a mass that is typically below the LEP limit for a SM-like Higgs. The *low- M_H* scenario is characterized by a particularly rich phenomenology, since all five MSSM Higgs bosons are light. Besides the searches for neutral MSSM Higgs bosons in $\tau^+\tau^-$ final states also charged Higgs boson searches have a high sensitivity for probing this scenario. This scenario could therefore serve also as a useful benchmark for (light) charged Higgs boson searches in the MSSM.

Appendix: Summary of parameter values

Parameter	m_h^{\max}	$m_h^{\text{mod}+}$	$m_h^{\text{mod}-}$	<i>light stop</i>	<i>light stau</i>	τ - <i>phobic</i>	<i>low-M_H</i>
m_t	173.2	173.2	173.2	173.2	173.2	173.2	173.2
M_A	varied	varied	varied	varied	varied	varied	110
$\tan \beta$	varied	varied	varied	varied	varied	varied	varied
M_{SUSY}	1000	1000	1000	500	1000	1500	1500
$M_{\tilde{t}_3}$	1000	1000	1000	1000	245 (250)	500	1000
$X_t^{\text{OS}}/M_{\text{SUSY}}$	2.0	1.5	-1.9	2.0	1.6	2.45	2.45
$X_t^{\overline{\text{MS}}}/M_{\text{SUSY}}$	$\sqrt{6}$	1.6	-2.2	2.2	1.7	2.9	2.9
A_t	Given by $A_t = X_t + \mu \cot \beta$						
A_b	$= A_t$	$= A_t$	$= A_t$	$= A_t$	$= A_t$	$= A_t$	$= A_t$
A_τ	$= A_t$	$= A_t$	$= A_t$	$= A_t$	0	$= A_t$	$= A_t$
μ	200	200	200	350	500 (450)	2000	varied
M_1	Fixed by GUT relation to M_2						
M_2	200	200	200	350	200 (400)	200	200
$m_{\tilde{g}}$	1500	1500	1500	1500	1500	1500	1500
$M_{\tilde{q}_{1,2}}$	1500	1500	1500	1500	1500	1500	1500
$M_{\tilde{l}_{1,2}}$	500	500	500	500	500	500	500
$A_{f \neq t,b,\tau}$	0	0	0	0	0	0	0

Table 1: Summary of parameter values for the proposed benchmark scenarios, given in the on-shell (OS) scheme unless otherwise noted. Numbers in parentheses refer to calculations with Δ_τ effects included in the stau mass evaluation (see the description of the *light stau* scenario for details). Dimensionful quantities are given in GeV.

Acknowledgements

We thank C. Acereda Ortiz for discussions on the decay rates of $H \rightarrow hh$ and Y. Linke for discussions on the m_h^{mod} and $low\text{-}M_H$ scenarios. We thank P. Bechtle and T. Stefaniak for discussions on **HiggsBounds**. This work has been supported by the Collaborative Research Center SFB676 of the DFG, “Particles, Strings, and the Early Universe”. The work of S.H. was partially supported by CICYT (grant FPA 2010–22163-C02-01) and by the Spanish MICINN’s Consolider-Ingenio 2010 Programme under grant MultiDark CSD2009-00064. The work of O.S. is supported by the Swedish Research Council (VR) through the Oskar Klein Centre. Fermilab is operated by Fermi Research Alliance, LLC under Contract No. DE-AC02-07CH11359 with the U.S. Department of Energy. Work at ANL is supported in part by the U.S. Department of Energy under Contract No. DE-AC02-06CH11357.

References

- [1] G. Aad et al. [ATLAS Collaboration], *Phys. Lett. B* **716** (2012) 1 [arXiv:1207.7214 [hep-ex]].
- [2] S. Chatrchyan et al. [CMS Collaboration], *Phys. Lett. B* **716** (2012) 30 [arXiv:1207.7235 [hep-ex]].
- [3] S.L. Glashow, *Nucl. Phys. B* **22** (1961) 579;
S. Weinberg, *Phys. Rev. Lett.* **19** (1967) 19;
A. Salam, in: *Proceedings of the 8th Nobel Symposium*, Editor N. Svartholm, Stockholm, 1968.
- [4] H. Nilles, *Phys. Rept.* **110** (1984) 1;
H. Haber and G. Kane, *Phys. Rept.* **117** (1985) 75;
R. Barbieri, *Riv. Nuovo Cim.* **11** (1988) 1.
- [5] A. Djouadi, *Phys. Rept.* **459** (2008) 1 [arXiv:hep-ph/0503173];
S. Heinemeyer, *Int. J. Mod. Phys. A* **21** (2006) 2659 [arXiv:hep-ph/0407244].
- [6] S. Heinemeyer, W. Hollik and G. Weiglein, *Phys. Rept.* **425** (2006) 265 [arXiv:hep-ph/0412214].
- [7] G. Degrandi, S. Heinemeyer, W. Hollik, P. Slavich and G. Weiglein, *Eur. Phys. J. C* **28** (2003) 133 [arXiv:hep-ph/0212020].
- [8] S. Heinemeyer, O. Stål and G. Weiglein, *Phys. Lett. B* **710** (2012) 201 [arXiv:1112.3026 [hep-ph]].
- [9] L. Hall, D. Pinner and J. Ruderman, *JHEP* **1204** (2012) 131 [arXiv:1112.2703 [hep-ph]];
H. Baer, V. Barger and A. Mustafayev, *Phys. Rev. D* **85** (2012) 075010 [arXiv:1112.3017 [hep-ph]];
A. Arbey, M. Battaglia, A. Djouadi, F. Mahmoudi and J. Quevillon, *Phys. Lett. B* **708** (2012) 162 [arXiv:1112.3028 [hep-ph]].

- P. Draper, P. Meade, M. Reece and D. Shih, *Phys. Rev. D* **85** (2012) 095007 [arXiv:1112.3068 [hep-ph]].
- [10] M. Carena, S. Gori, N. Shah and C. E. M. Wagner, *JHEP* **1203** (2012) 014 [arXiv:1112.3336 [hep-ph]];
M. Carena, S. Gori, N. Shah, C. E. M. Wagner and L. -T. Wang, *JHEP* **1207** (2012) 175 [arXiv:1205.5842 [hep-ph]];
M. Carena, I. Low and C. E. M. Wagner, *JHEP* **1208** (2012) 060 [arXiv:1206.1082 [hep-ph]];
M. Carena, S. Gori, I. Low, N. Shah and C. E. M. Wagner, arXiv:1211.6136 [hep-ph], to appear in *JHEP*.
- [11] R. Benbrik, M. Gomez Bock, S. Heinemeyer, O. Stål, G. Weiglein and L. Zeune, *Eur. Phys. J. C* **72** (2012) 2171 [arXiv:1207.1096 [hep-ph]];
P. Bechtle, S. Heinemeyer, O. Stål, T. Stefaniak, G. Weiglein and L. Zeune, arXiv:1211.1955 [hep-ph].
- [12] A. Bottino, N. Fornengo and S. Scopel, *Phys. Rev. D* **85** (2012) 095013 [arXiv:1112.5666 [hep-ph]];
M. Drees, *Phys. Rev. D* **86** (2012) 115018 [arXiv:1210.6507 [hep-ph]].
- [13] R. Barate et al. [LEP Working Group for Higgs boson searches and ALEPH and DELPHI and L3 and OPAL Collaborations], *Phys. Lett. B* **565** (2003) 61 [arXiv:hep-ex/0306033].
- [14] B. Petersen [ATLAS Collaboration], talk given at HCP2012, see:
<http://kds.kek.jp/materialDisplay.py?contribId=46&sessionId=20&materialId=slides&confId=9237>;
R. Gray, [CMS Collaboration], talk given at HCP2012, see:
<http://kds.kek.jp/materialDisplay.py?contribId=48&sessionId=20&materialId=slides&confId=9237> .
- [15] S. Schael et al. [ALEPH, DELPHI, L3, and OPAL Collaborations, and the LEP Working Group for Higgs Boson Searches], *Eur. Phys. J. C* **47** (2006) 547 [arXiv:hep-ex/0602042].
- [16] M. Carena, S. Heinemeyer, C. Wagner and G. Weiglein, arXiv:hep-ph/9912223.
- [17] M. Carena, S. Heinemeyer, C. Wagner and G. Weiglein, *Eur. Phys. J. C* **26** (2003) 601 [arXiv:hep-ph/0202167].
- [18] S. Heinemeyer, W. Hollik and G. Weiglein, *JHEP* **0006** (2000) 009 [arXiv:hep-ph/9909540].
- [19] M. Carena, S. Heinemeyer, C. Wagner and G. Weiglein, *Eur. Phys. J. C* **45** (2006) 797 [arXiv:hep-ph/0511023].
- [20] M. Carena, P. Chankowski, S. Pokorski and C. Wagner, *Phys. Lett. B* **441** (1998) 205 [arXiv:hep-ph/9805349].

- [21] S. Heinemeyer, W. Hollik and G. Weiglein, *Eur. Phys. J. C* **9** (1999) 343 [arXiv:hep-ph/9812472].
- [22] J. Espinosa and I. Navarro, *Nucl. Phys. B* **615** (2001) 82 [arXiv:hep-ph/0104047].
- [23] M. Carena, H. Haber, S. Heinemeyer, W. Hollik, C. Wagner, and G. Weiglein, *Nucl. Phys. B* **580** (2000) 29 [arXiv:hep-ph/0001002].
- [24] S. Heinemeyer, W. Hollik and G. Weiglein, *Comput. Phys. Comm.* **124** (2000) 76 [arXiv:hep-ph/9812320];
T. Hahn, S. Heinemeyer, W. Hollik, H. Rzehak and G. Weiglein, *Comput. Phys. Commun.* **180** (2009) 1426; see: <http://www.feynhiggs.de> .
- [25] M. Frank, T. Hahn, S. Heinemeyer, W. Hollik, H. Rzehak and G. Weiglein, *JHEP* **0702** (2007) 047 [arXiv:hep-ph/0611326].
- [26] J. Lee, A. Pilaftsis, M. Carena, S. Choi, M. Drees, J. Ellis and C. Wagner, *Comput. Phys. Commun.* **156** (2004) 283 [arXiv:hep-ph/0307377];
J. Lee, M. Carena, J. Ellis, A. Pilaftsis and C. Wagner, *Comput. Phys. Commun.* **180** (2009) 312 [arXiv:0712.2360 [hep-ph]]; arXiv:1208.2212 [hep-ph].
- [27] J. Casas, J. Espinosa, M. Quirós and A. Riotto, *Nucl. Phys. B* **436** (1995) 3, E: *ibid.* **B 439** (1995) 466 [arXiv:hep-ph/9407389].
- [28] M. Carena, J. Espinosa, M. Quirós and C. Wagner, *Phys. Lett. B* **355** (1995) 209 [arXiv:hep-ph/9504316];
M. Carena, M. Quirós and C. Wagner, *Nucl. Phys. B* **461** (1996) 407 [arXiv:hep-ph/9508343].
- [29] S. Martin, *Phys. Rev. D* **65** (2002) 116003 [arXiv:hep-ph/0111209]; *Phys. Rev. D* **66** (2002) 096001 [arXiv:hep-ph/0206136]; *Phys. Rev. D* **67** (2003) 095012 [arXiv:hep-ph/0211366]; *Phys. Rev. D* **68** (2003) 075002 [arXiv:hep-ph/0307101]; *Phys. Rev. D* **70** (2004) 016005 [arXiv:hep-ph/0312092]; *Phys. Rev. D* **71** (2005) 016012 [arXiv:hep-ph/0405022]; *Phys. Rev. D* **71** (2005) 116004 [arXiv:hep-ph/0502168];
S. Martin and D. Robertson *Comput. Phys. Commun.* **174** (2006) 133 [arXiv:hep-ph/0501132].
- [30] S. Martin, *Phys. Rev. D* **75** (2007) 055005 [arXiv:hep-ph/0701051].
- [31] R. Harlander, P. Kant, L. Mihaila and M. Steinhauser, *Phys. Rev. Lett.* **100** (2008) 191602 [*Phys. Rev. Lett.* **101** (2008) 039901] [arXiv:0803.0672 [hep-ph]].
- [32] R. Harlander, P. Kant, L. Mihaila and M. Steinhauser, *JHEP* **1008** (2010) 104 [arXiv:1005.5709 [hep-ph]].
- [33] S. Heinemeyer, W. Hollik and G. Weiglein, *Phys. Lett. B* **455** (1999) 179 [arXiv:hep-ph/9903404].
- [34] B. Allanach, A. Djouadi, J. Kneur, W. Porod and P. Slavich, *JHEP* **0409** (2004) 044 [arXiv:hep-ph/0406166].

- [35] K. Williams, H. Rzehak and G. Weiglein, *Eur. Phys. J. C* **71** (2011) 1669 [arXiv:1103.1335 [hep-ph]].
- [36] R. Hempfling, *Phys. Rev. D* **49** (1994) 6168;
L. Hall, R. Rattazzi and U. Sarid, *Phys. Rev. D* **50** (1994) 7048 [arXiv:hep-ph/9306309];
M. Carena, M. Olechowski, S. Pokorski and C. Wagner, *Nucl. Phys. B* **426** (1994) 269 [arXiv:hep-ph/9402253].
- [37] M. Carena, D. Garcia, U. Nierste and C. Wagner, *Nucl. Phys. B* **577** (2000) 577 [arXiv:hep-ph/9912516].
- [38] H. Eberl, K. Hidaka, S. Kraml, W. Majerotto and Y. Yamada, *Phys. Rev. D* **62** (2000) 055006 [arXiv:hep-ph/9912463].
- [39] J. Guasch, P. Häfliger and M. Spira, *Phys. Rev. D* **68** (2003) 115001 [arXiv:hep-ph/0305101].
- [40] M. Carena, S. Mrenna and C. Wagner, *Phys. Rev. D* **60** (1999) 075010 [arXiv:hep-ph/9808312]; *Phys. Rev. D* **62** (2000) 055008 [arXiv:hep-ph/9907422].
- [41] A. Brignole, G. Degrassi, P. Slavich and F. Zwirner, *Nucl. Phys. B* **643** (2002) 79 [arXiv:hep-ph/0206101].
- [42] G. Degrassi, A. Dedes and P. Slavich, *Nucl. Phys. B* **672** (2003) 144 [arXiv:hep-ph/0305127].
- [43] S. Heinemeyer, W. Hollik, H. Rzehak and G. Weiglein, *Eur. Phys. J. C* **39** (2005) 465 [arXiv:hep-ph/0411114]; arXiv:hep-ph/0506254.
- [44] L. Hofer, U. Nierste and D. Scherer, *JHEP* **0910** (2009) 081 [arXiv:0907.5408 [hep-ph]].
- [45] D. Noth and M. Spira, *Phys. Rev. Lett.* **101** (2008) 181801 [arXiv:0808.0087 [hep-ph]]; *JHEP* **1106** (2011) 084 [arXiv:1001.1935 [hep-ph]].
- [46] A. Crivellin and C. Greub, *Phys. Rev. D* **87** (2013) 015013 [arXiv:1210.7453 [hep-ph]].
- [47] S. Gennai et al., *Eur. Phys. J. C* **52** (2007) 383 [arXiv:0704.0619 [hep-ph]].
- [48] M. Hashemi et al., arXiv:0804.1228 [hep-ph].
- [49] G. Abbiendi et al. [OPAL Collaboration], *Eur. Phys. J. C* **35** (2004) 1 [arXiv:hep-ex/0401026].
- [50] Tevatron Electroweak Working Group, the CDF and DØ Collaborations, arXiv:1107.5255 [hep-ex].
- [51] P. Bechtle, O. Brein, S. Heinemeyer, G. Weiglein and K. Williams, *Comput. Phys. Commun.* **181** (2010) 138 [arXiv:0811.4169 [hep-ph]]; *Comput. Phys. Commun.* **182** (2011) 2605 [arXiv:1102.1898 [hep-ph]];
P. Bechtle, O. Brein, S. Heinemeyer, O. Stål, T. Stefaniak, G. Weiglein and K. Williams, arXiv:1301.2345 [hep-ph].

- [52] K. Williams and G. Weiglein, *Phys. Lett. B* **660** (2008) 217 [arXiv:0710.5320 [hep-ph]].
- [53] M. Bisset, J. Li, N. Kersting, F. Moortgat and S. Moretti, *JHEP* **0908** (2009) 037 [arXiv:0709.1029 [hep-ph]];
M. Bisset, F. Moortgat and S. Moretti, *Eur. Phys. J. C* **30** (2003) 419 [arXiv:hep-ph/0303093];
F. Moortgat, S. Abdullin and D. Denegri, arXiv:hep-ph/0112046.
- [54] W. Altmannshofer, M. Carena, N. Shah and F. Yu, arXiv:1211.1976 [hep-ph].
- [55] S. Chatrchyan et al. [CMS Collaboration], arXiv:1302.2892 [hep-ex].
- [56] M. Carena, S. Gori, A. Juste, A. Menon, C. E. M. Wagner and L. -T. Wang, *JHEP* **1207**, 091 (2012) [arXiv:1203.1041 [hep-ph]].
- [57] A. Djouadi, *Phys. Lett. B* **435** (1998) 101 [arXiv:hep-ph/9806315].
- [58] J. Ellis, M. Gaillard and D. Nanopoulos, *Nucl. Phys. B* **106** (1976) 292;
M. Shifman, A. Vainshtein, M. Voloshin and V. Zakharov, *Sov. J. Nucl. Phys.* **30** (1979) 711 [*Yad. Fiz.* **30** (1979) 1368].
- [59] K. Blum, R. D'Agnolo and J. Fan, *JHEP* **1301** (2013) 057 [arXiv:1206.5303 [hep-ph]];
M. Buckley and D. Hooper, *Phys. Rev. D* **86** (2012) 075008 [arXiv:1207.1445 [hep-ph]];
J. Espinosa, C. Grojean, V. Sanz and M. Trott, *JHEP* **1212** (2012) 077 [arXiv:1207.7355 [hep-ph]].
- [60] G. Aad et al. [ATLAS Collaboration], *Phys. Rev. Lett.* **109** (2012) 211802 [arXiv:1208.1447 [hep-ex]]; *Phys. Rev. Lett.* **109** (2012) 211803 [arXiv:1208.2590 [hep-ex]]; *JHEP* **1211** (2012) 094 [arXiv:1209.4186 [hep-ex]]; *Eur. Phys. J. C* **72** (2012) 2237 [arXiv:1208.4305 [hep-ex]]; arXiv:1209.2102 [hep-ex]; ATLAS-CONF-2012-166; ATLAS-CONF-2012-167; ATLAS-CONF-2013-001;
CMS Collaboration, PAS-SUS-12-023; PAS-SUS-12-028; PAS-SUS-12-029; PAS-SUS-11-030.
- [61] T. Aaltonen et al. [CDF Collaboration], *JHEP* **1210** (2012) 158 [arXiv:1203.4171 [hep-ex]];
V. Abazov et al. [DØ Collaboration], *Phys. Lett. B* **665** (2008) 1 [arXiv:0803.2263 [hep-ex]].
- [62] J. -J. Cao, Z. -X. Heng, J. Yang, Y. -M. Zhang and J. -Y. Zhu, *JHEP* **1203** (2012) 086 [arXiv:1202.5821 [hep-ph]];
K. Hagiwara, J. Lee and J. Nakamura, *JHEP* **1210** (2012) 002 [arXiv:1207.0802 [hep-ph]];
G. Giudice, P. Paradisi and A. Strumia, *JHEP* **1210** (2012) 186 [arXiv:1207.6393 [hep-ph]];
M. Ajaib, I. Gogoladze and Q. Shafi, *Phys. Rev. D* **86** (2012) 095028 [arXiv:1207.7068 [hep-ph]].

- [63] A. Dabelstein, *Nucl. Phys.* **B 456** (1995) 25 [arXiv:hep-ph/9503443];
S. Heinemeyer, W. Hollik and G. Weiglein, *Eur. Phys. J.* **C 16** (2000) 139
[arXiv:hep-ph/0003022].
- [64] J. Casas, A. Lleyda and C. Muñoz, *Nucl. Phys.* **B 471** (1996) 3 [arXiv:hep-ph/9507294];
A. Kusenko, P. Langacker and G. Segre, *Phys. Rev.* **D 54** (1996) 5824
[arXiv:hep-ph/9602414];
J. Hisano and S. Sugiyama, *Phys. Lett.* **B 696** (2011) 92 [Erratum-ibid. **B 719** (2013)
472] [arXiv:1011.0260 [hep-ph]].
- [65] CMS Collaboration, CMS-PAS-HIG-12-050.
- [66] G. Aad et al. [ATLAS Collaboration], *JHEP* **1206** (2012) 039 [arXiv:1204.2760 [hep-ex]];
S. Chatrchyan et al. [CMS Collaboration], *JHEP* **1207** (2012) 143 [arXiv:1205.5736 [hep-ex]].